

In the GATE 2020, the qualifying marks for a general category candidate in each paper is  $\mu + \sigma$  or 25 marks (out of 100), whichever is greater, where  $\mu$  is the mean and  $\sigma$  is the standard deviation of marks of all the candidates who appeared in the paper. The qualifying marks for OBC(NCL) and SC/ST/PwD candidates are 90% and two-third of a general category candidate in the paper respectively.

The GATE 2020 score was calculated using the formula

GATE Score = 
$$S_q + (S_t - S_q) \frac{(M - M_q)}{(\overline{M}_t - M_q)}$$

where

**M** is marks (out of 100) obtained by the candidate in the paper

 $M_q$  is the qualifying marks for general category candidate in the paper

 $\bar{M}_t$  is the mean of marks of top 0.1% or top 10 (whichever is greater) of the candidates who appeared in the paper (in case of multi-session papers including all sessions)

 $S_q = 350$ , is the score assigned to  $M_q$ 

 $S_t = 900$ , is the score assigned to  $\overline{M}_t$ 

In multi-session (Civil Engineering and Mechanical Engineering) papers, the normalized mark of  $j^{th}$  candidate in the  $i^{th}$  session  $\hat{M}_{ij}$  was computed using the formula

$$\widehat{M}_{ij} = \frac{\overline{M}_t^g - M_q^g}{\overline{M}_{ti} - M_{iq}} (M_{ij} - M_{iq}) + M_q^g$$

where

 $M_{ij}$  is the actual marks obtained by the  $j^{th}$  candidate in  $i^{th}$  session

 $\bar{M}_{t}^{g}$  is the average marks of the top 0.1% of the candidates considering all sessions

 $M_q^g$  is the sum of mean and standard deviation marks of the candidates in the paper considering all sessions

 $\overline{M}_{ti}$  is the average marks of the top 0.1% of the candidates in the  $i^{th}$  session

 $M_{iq}$  is the sum of the mean marks and standard deviation of the  $i^{th}$  session



#### **Test Report Form**

**ACADEMIC** 

NOTE

Admission to undergraduate and post graduate courses should be based on the ACADEMIC Reading and Writing Modules.

GENERAL TRAINING Reading and Writing Modules are not designed to test the full range of language skills required for academic purposes.

It is recommended that the candidate's language ability as indicated in this Test Report Form be re-assessed after two years from the date of the test.

Centre Number IA003 Date 04/JAN/2022 Candidate Number 005062 **Candidate Details** Family Name **BHALKE** First Name SHIVANI Candidate ID V4060078 Date of Birth 02/01/1999 Sex (M/F) Scheme Code Private Candidate Country or Region of Origin Country of **INDIA** Nationality First Language **ENGLISH Test Results Overall CEFR** Listening 8.5 Reading 6.5 Writing 6.0 **Speaking** 7.0 **Band** 7.0 C1 Level **Score Administrator Comments** Validation stamp **Centre stamp** Administrator's Signature Test Report Form Date 06/01/2022 21IA005062BHAS003A Number



**Note:** This report is not valid for transmission of scores to an institution.

#### Shivani Bhalke

Address: 10-2-289/91/201, Hyderabad, IN-TG, 500028 India

Email: shivanii.bhalke@gmail.com Phone: 91-8374490471 Date of Birth: January 2, 1999

Social Security Number (Last Four Digits):


Gender: Female

Intended Graduate Major: Civil Engineering (1102)

#### Most Recent Test Date: September 17, 2021

Registration Number: 9944447 Print Date: January 13, 2022

#### Your Scores for the General Test Taken on September 17, 2021



#### **Your Test Score History**

#### **General Test Scores**

	Verbal R	easoning	Quantitative	Reasoning	Analytica	l Writing
Test Date	Scaled Score	Percentile	Scaled Score	Percentile	Score	Percentile
September 17, 2021	154	63	170	96	4.0	54

#### **Subject Test Scores**

You do not have reportable test scores at this time.

#### Your Score Recipient(s)

#### **Undergraduate Institution**

Report Date	Institution (Code)	Department (Code)	Test Title	Test Date
-------------	--------------------	-------------------	------------	-----------

#### **Designated Score Recipient(s)**

	Report Date	Score Recipient (Code)	Department (Code)	Test Title	Test Date
--	-------------	------------------------	-------------------	------------	-----------

**Note:** This report is not valid for transmission of scores to an institution.

#### Shivani Bhalke

Most Recent Test Date: September 17, 2021

Registration Number: 9944447 Print Date: January 13, 2022

#### About Your GRE® Score Report

#### **Score Reporting Policies**

Date of Birth: January 2, 1999

With the ScoreSelect® option, you can decide which test scores to send to the institutions you designate. There are three options to choose from:

- Most Recent option Send your scores from your most recent test administration
- All option Send your scores from all administrations in the last five years
- Any option Send your scores from one OR as many test administrations in the last five years (this option is not available on test
  day when you select up to four FREE score reports)

Scores for a test administration must be reported in their entirety. Institutions will receive score reports that show only the scores that you selected to send to them. There will be no special indication if you have taken additional GRE tests. See the *GRE®* Information Bulletin for details. The policies and procedures explained in the Bulletin for the current testing year supersede previous policies and procedures in previous bulletins.

Scores will be sent to designated score recipients approximately 10-15 days after a computer-delivered test and 5 weeks after a paper-delivered test. If your scores are not available for any reason, you will see "Not Available" in Your Test Score History.

GRE test scores are reportable according to the following policies:

- For tests taken prior to July 1, 2016, scores are reportable for five (5) years following the testing year in which you tested (July 1 –
  June 30). For example, scores for a test taken on May 15, 2015, are reportable through June 30, 2020. GRE scores earned prior to
  August 2011 are no longer reportable.
- For tests taken on or after July 1, 2016, scores are reportable for five (5) years following your test date. For example, scores for a test taken on July 3, 2016, are reportable through July 2, 2021.

Note: Score recipients will only receive scores from test administrations that you have selected to send to them.

#### Percentile Rank (% Below)

A percentile rank for a test score indicates the percentage of test takers who took that test and received a lower score. Regardless of when the reported scores were earned, the percentile ranks for General Test and Subject Test scores are based on the scores of all test takers who tested within the most recent three-year period.

#### Retaking a GRE Test

You can take the *GRE*® General Test *once every 21 days*, up to *five times* within any continuous rolling 12-month period (365 days). This applies even if you canceled your scores on a test taken previously. You can take the paper-delivered GRE General Test and *GRE*® Subject Tests as often as they are offered.

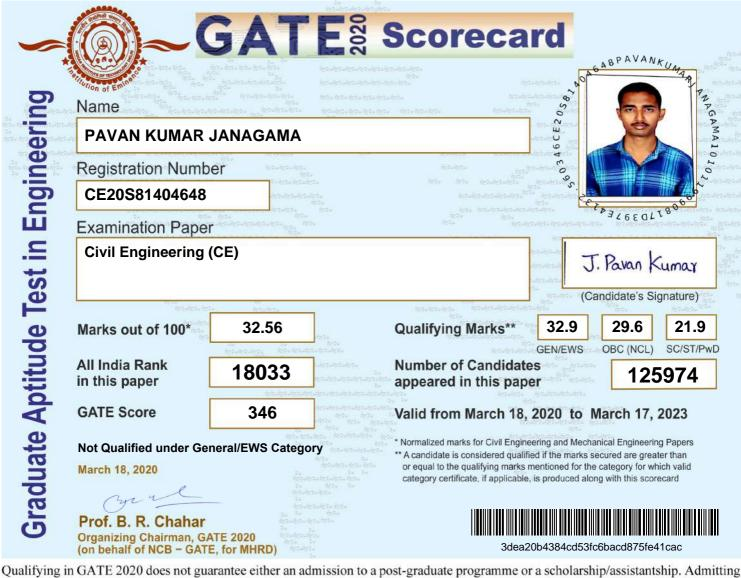
Note: This policy will be enforced even if a violation is not immediately identified (e.g., inconsistent registration information) and test scores have been reported. In such cases, the invalid scores will be canceled and score recipients will be notified of the cancellation. Test fees will be forfeited.

#### For More Information

For information about interpreting your scores, see Interpreting Your GRE Scores at <a href="www.ets.org/gre/understand">www.ets.org/gre/understand</a>.

For detailed information about your performance on the Verbal Reasoning and Quantitative Reasoning sections of the computer-delivered GRE General Test, access the free GRE Diagnostic Service from your ETS account. This service includes a description of the types of questions you answered right and wrong, the difficulty level of each question, and the time spent on each question. This service is available approximately 15 days after your test administration and for six months following your test administration.

If you have any questions concerning your score report, email GRE Services at **gre-info@ets.org** or call 1-609-771-7670 or 1-866-473-4373 (toll free for test takers in the U.S., U.S. Territories and Canada) between 8 a.m. and 7:45 p.m. (New York Time).



In the GATE 2020, the qualifying marks for a general category candidate in each paper is  $\mu + \sigma$  or 25 marks (out of 100), whichever is greater, where  $\mu$  is the mean and  $\sigma$  is the standard deviation of marks of all the candidates who appeared in the paper. The qualifying marks for OBC(NCL) and SC/ST/PwD candidates are 90% and two-third of a general category candidate in the paper respectively.

The GATE 2020 score was calculated using the formula

GATE Score = 
$$S_q + (S_t - S_q) \frac{(M - M_q)}{(\overline{M}_t - M_q)}$$

where

**M** is marks (out of 100) obtained by the candidate in the paper

 $M_q$  is the qualifying marks for general category candidate in the paper

 $\overline{M}_t$  is the mean of marks of top 0.1% or top 10 (whichever is greater) of the candidates who appeared in the paper (in case of multi-session papers including all sessions)

 $S_q = 350$ , is the score assigned to  $M_q$ 

 $S_t = 900$ , is the score assigned to  $\overline{M}_t$ 

In multi-session (Civil Engineering and Mechanical Engineering) papers, the normalized mark of  $j^{th}$  candidate in the  $i^{th}$  session  $\hat{M}_{ij}$  was computed using the formula

$$\widehat{M}_{ij} = \frac{\overline{M}_t^g - M_q^g}{\overline{M}_{ti} - M_{iq}} (M_{ij} - M_{iq}) + M_q^g$$

where

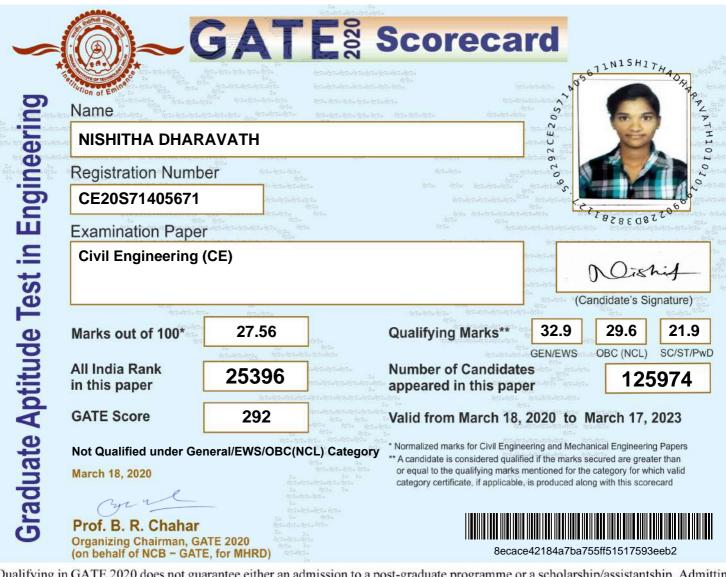
 $M_{ij}$  is the actual marks obtained by the  $j^{th}$  candidate in  $i^{th}$  session

 $\bar{M}_{t}^{g}$  is the average marks of the top 0.1% of the candidates considering all sessions

 $M_q^g$  is the sum of mean and standard deviation marks of the candidates in the paper considering all sessions

 $\overline{M}_{ti}$  is the average marks of the top 0.1% of the candidates in the  $i^{th}$  session

 $M_{iq}$  is the sum of the mean marks and standard deviation of the  $i^{th}$  session



In the GATE 2020, the qualifying marks for a general category candidate in each paper is  $\mu + \sigma$  or 25 marks (out of 100), whichever is greater, where  $\mu$  is the mean and  $\sigma$  is the standard deviation of marks of all the candidates who appeared in the paper. The qualifying marks for OBC(NCL) and SC/ST/PwD candidates are 90% and two-third of a general category candidate in the paper respectively.

The GATE 2020 score was calculated using the formula

GATE Score = 
$$S_q + (S_t - S_q) \frac{(M - M_q)}{(\overline{M}_t - M_q)}$$

where

**M** is marks (out of 100) obtained by the candidate in the paper

 $M_q$  is the qualifying marks for general category candidate in the paper

 $\overline{M}_t$  is the mean of marks of top 0.1% or top 10 (whichever is greater) of the candidates who appeared in the paper (in case of multi-session papers including all sessions)

 $S_q = 350$ , is the score assigned to  $M_q$ 

 $S_t = 900$ , is the score assigned to  $\overline{M}_t$ 

In multi-session (Civil Engineering and Mechanical Engineering) papers, the normalized mark of  $j^{th}$  candidate in the  $i^{th}$  session  $\hat{M}_{ij}$  was computed using the formula

$$\widehat{M}_{ij} = \frac{\overline{M}_t^g - M_q^g}{\overline{M}_{ti} - M_{iq}} (M_{ij} - M_{iq}) + M_q^g$$

where

 $M_{ij}$  is the actual marks obtained by the  $j^{th}$  candidate in  $i^{th}$  session

 $\bar{M}_{t}^{g}$  is the average marks of the top 0.1% of the candidates considering all sessions

 $M_q^g$  is the sum of mean and standard deviation marks of the candidates in the paper considering all sessions

 $\overline{M}_{ti}$  is the average marks of the top 0.1% of the candidates in the  $i^{th}$  session

 $M_{iq}$  is the sum of the mean marks and standard deviation of the  $i^{th}$  session



#### **Test Report Form**

**ACADEMIC** 

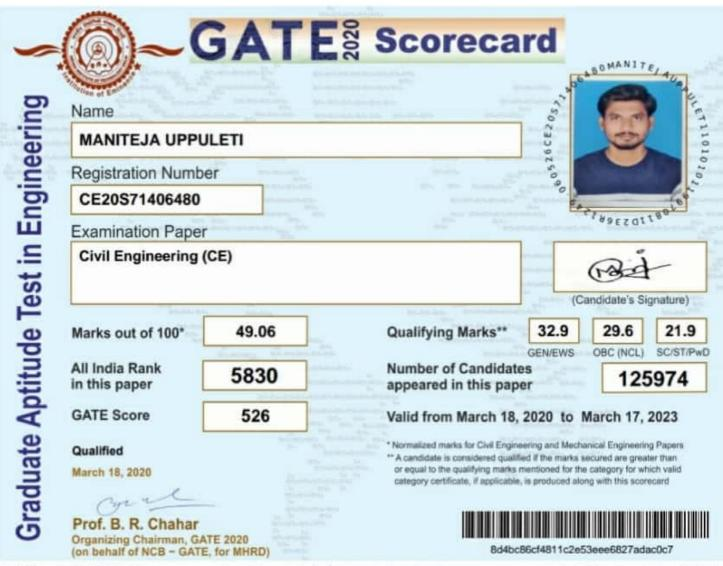
NOTE

Admission to undergraduate and post graduate courses should be based on the ACADEMIC Reading and Writing Modules.

GENERAL TRAINING Reading and Writing Modules are **not** designed to test the full range of language skills required for academic purposes.

It is recommended that the candidate's language ability as indicated in this Test Report Form be re-assessed **after two years** from the date of the test.

Centre Number IA090 Date 22/JAN/2022 Candidate Number 034579 **Candidate Details** Family Name **NAGAMALLA** First Name **DILEEP** Candidate ID V1605474 Date of Birth 05/09/1998 Sex (M/F) Μ Scheme Code Private Candidate Country or Region of Origin Country of **INDIA** Nationality First Language **TELUGU Test Results Overall CEFR** Listening 6.5 Reading 6.0 Writing 6.5 **Speaking** 6.0 **Band** 6.5 B2 Level **Score Administrator Comments** Validation stamp **Centre stamp** Administrator's Signature Test Report Form Date 25/01/2022 21IA034579NAGD090A Number



In the GATE 2020, the qualifying marks for a general category candidate in each paper is  $\mu + \sigma$  or 25 marks (out of 100), whichever is greater, where  $\mu$  is the mean and  $\sigma$  is the standard deviation of marks of all the candidates who appeared in the paper. The qualifying marks for OBC(NCL) and SC/ST/PwD candidates are 90% and two-third of a general category candidate in the paper respectively.

The GATE 2020 score was calculated using the formula

GATE Score = 
$$S_q + (S_t - S_q) \frac{(M - M_q)}{(\overline{M}_t - M_q)}$$

where

M is marks (out of 100) obtained by the candidate in the paper

 $M_q$  is the qualifying marks for general category candidate in the paper

 $\overline{M}_t$  is the mean of marks of top 0.1% or top 10 (whichever is greater) of the candidates who appeared in the paper (in case of multi-session papers including all sessions)

 $S_q = 350$ , is the score assigned to  $M_q$ 

 $S_t = 900$ , is the score assigned to  $\overline{M}_t$ 

In multi-session (Civil Engineering and Mechanical Engineering) papers, the normalized mark of  $f^{th}$  candidate in the  $i^{th}$  session  $\bar{M}_{ij}$  was computed using the formula

$$\widehat{\boldsymbol{M}}_{ij} = \frac{\overline{\boldsymbol{M}}_{t}^{g} - \boldsymbol{M}_{q}^{g}}{\overline{\boldsymbol{M}}_{ti} - \boldsymbol{M}_{iq}} (\boldsymbol{M}_{ij} - \boldsymbol{M}_{iq}) + \boldsymbol{M}_{q}^{g}$$

where

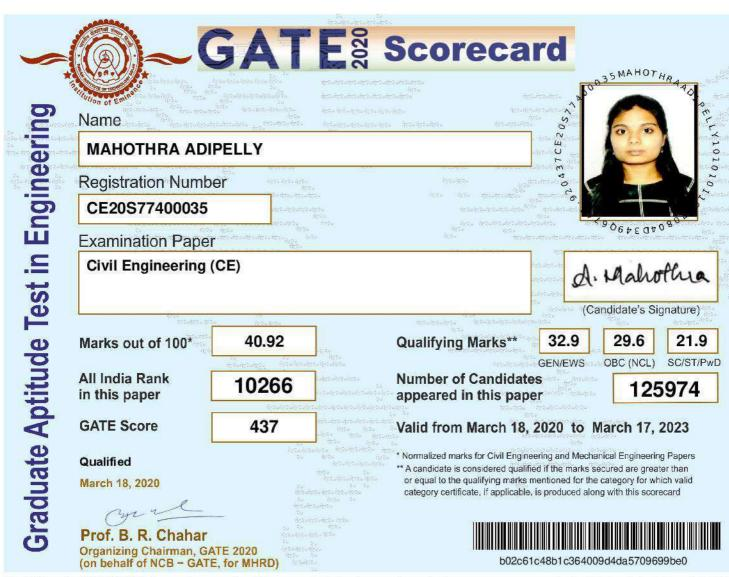
 $M_{II}$  is the actual marks obtained by the  $j^{th}$  candidate in  $t^{th}$  session

 $\overline{M}_{t}^{g}$  is the average marks of the top 0.1% of the candidates considering all sessions

 $M_n^g$  is the sum of mean and standard deviation marks of the candidates in the paper considering all sessions

 $\overline{M}_{ti}$  is the average marks of the top 0.1% of the candidates in the  $i^{th}$  session

 $M_{ig}$  is the sum of the mean marks and standard deviation of the  $i^{th}$  session



In the GATE 2020, the qualifying marks for a general category candidate in each paper is  $\mu + \sigma$  or 25 marks (out of 100), whichever is greater, where  $\mu$  is the mean and  $\sigma$  is the standard deviation of marks of all the candidates who appeared in the paper. The qualifying marks for OBC(NCL) and SC/ST/PwD candidates are 90% and two-third of a general category candidate in the paper respectively.

The GATE 2020 score was calculated using the formula

$$GATE\ Score = S_q + \left(S_t - S_q\right) \frac{\left(M - M_q\right)}{\left(\overline{M}_t - M_q\right)}$$

where

M is marks (out of 100) obtained by the candidate in the paper

 $\mathbf{M}_{\mathbf{q}}$  is the qualifying marks for general category candidate in the paper

 $\overline{M}_t$  is the mean of marks of top 0.1% or top 10 (whichever is greater) of the candidates who appeared in the paper (in case of multi-session papers including all sessions)

 $S_q = 350$ , is the score assigned to  $M_q$ 

 $S_t = 900$ , is the score assigned to  $\overline{M}_t$ 

In multi-session (Civil Engineering and Mechanical Engineering) papers, the normalized mark of  $j^{th}$  candidate in the  $i^{th}$  session  $\hat{M}_{ij}$  was computed using the formula

$$\widehat{M}_{ij} = \frac{\overline{M}_t^g - M_q^g}{\overline{M}_{ti} - M_{iq}} (M_{ij} - M_{iq}) + M_q^g$$

where

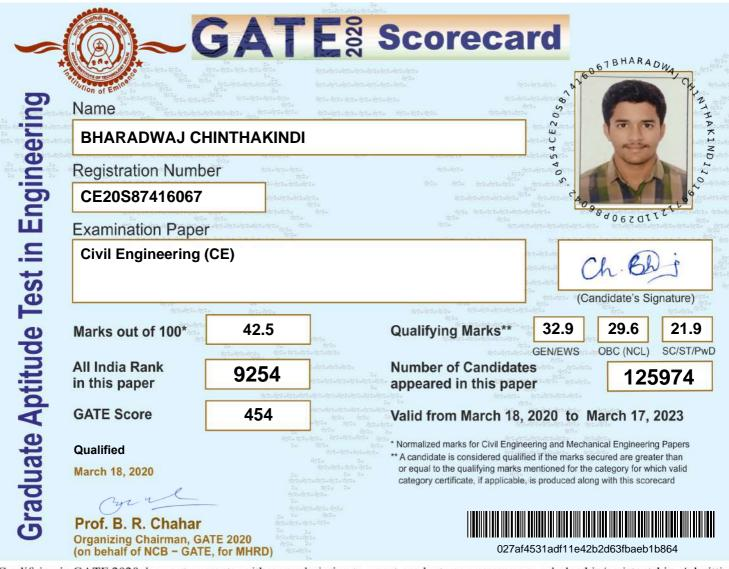
 $M_{ij}$  is the actual marks obtained by the  $j^{th}$  candidate in  $i^{th}$  session

 $\overline{M}_{t}^{g}$  is the average marks of the top 0.1% of the candidates considering all sessions

 $M_a^g$  is the sum of mean and standard deviation marks of the candidates in the paper considering all sessions

 $\overline{\mathbf{M}}_{tt}$  is the average marks of the top 0.1% of the candidates in the  $\mathbf{i}^{th}$  session

 $M_{iq}$  is the sum of the mean marks and standard deviation of the  $i^{th}$  session



In the GATE 2020, the qualifying marks for a general category candidate in each paper is  $\mu + \sigma$  or 25 marks (out of 100), whichever is greater, where  $\mu$  is the mean and  $\sigma$  is the standard deviation of marks of all the candidates who appeared in the paper. The qualifying marks for OBC(NCL) and SC/ST/PwD candidates are 90% and two-third of a general category candidate in the paper respectively.

The GATE 2020 score was calculated using the formula

GATE Score = 
$$S_q + (S_t - S_q) \frac{(M - M_q)}{(\overline{M}_t - M_q)}$$

where

**M** is marks (out of 100) obtained by the candidate in the paper

 $M_q$  is the qualifying marks for general category candidate in the paper

 $\bar{M}_t$  is the mean of marks of top 0.1% or top 10 (whichever is greater) of the candidates who appeared in the paper (in case of multi-session papers including all sessions)

 $S_q = 350$ , is the score assigned to  $M_q$ 

 $S_t = 900$ , is the score assigned to  $\overline{M}_t$ 

In multi-session (Civil Engineering and Mechanical Engineering) papers, the normalized mark of  $j^{th}$  candidate in the  $i^{th}$  session  $\hat{M}_{ij}$  was computed using the formula

$$\widehat{M}_{ij} = \frac{\overline{M}_t^g - M_q^g}{\overline{M}_{ti} - M_{iq}} (M_{ij} - M_{iq}) + M_q^g$$

where

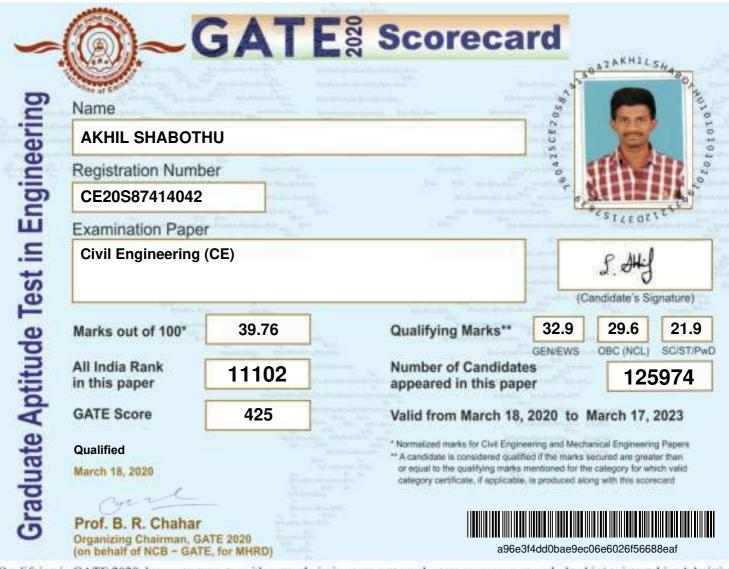
 $M_{ij}$  is the actual marks obtained by the  $j^{th}$  candidate in  $i^{th}$  session

 $\bar{M}_{t}^{g}$  is the average marks of the top 0.1% of the candidates considering all sessions

 $M_q^g$  is the sum of mean and standard deviation marks of the candidates in the paper considering all sessions

 $\overline{M}_{ti}$  is the average marks of the top 0.1% of the candidates in the  $i^{th}$  session

 $M_{iq}$  is the sum of the mean marks and standard deviation of the  $i^{th}$  session



In the GATE 2020, the qualifying marks for a general category candidate in each paper is μ + σ or 25 marks (out of 100), whichever is greater, where  $\mu$  is the mean and  $\sigma$  is the standard deviation of marks of all the candidates who appeared in the paper. The qualifying marks for OBC(NCL) and SC/ST/PwD candidates are 90% and two-third of a general category candidate in the paper respectively.

The GATE 2020 score was calculated using the formula

GATE Score = 
$$S_q + (S_t - S_q) \frac{(M - M_q)}{(\overline{M}_t - M_q)}$$

where

M is marks (out of 100) obtained by the candidate in the paper

Mq is the qualifying marks for general category candidate in the paper

Mr is the mean of marks of top 0.1% or top 10 (whichever is greater) of the candidates who appeared in the paper (in case of multi-session papers including all sessions)

 $S_q = 350$ , is the score assigned to  $M_q$   $S_t = 900$ , is the score assigned to  $\overline{M}_t$ 

In multi-session (Civil Engineering and Mechanical Engineering) papers, the normalized mark of  $f^{th}$  candidate in the  $i^{th}$  session  $\bar{M}_{ij}$  was computed using the formula

$$\widehat{M}_{ij} = \frac{\widehat{M}_{t}^{g} - M_{q}^{g}}{\widehat{M}_{ti} - M_{to}} (M_{ij} - M_{iq}) + M_{q}^{g}$$

 $M_{ij}$  is the actual marks obtained by the  $j^{th}$  candidate in  $t^{th}$  session

 $\mathbf{M}_{t}^{g}$  is the average marks of the top 0.1% of the candidates considering all sessions

 $M_q^g$  is the sum of mean and standard deviation marks of the candidates in the paper considering all sessions

 $\overline{M}_{tt}$  is the average marks of the top 0.1% of the candidates in the  $i^{th}$  session

Min is the sum of the mean marks and standard deviation of the ith session



In the GATE 2020, the qualifying marks for a general category candidate in each paper is  $\mu + \sigma$  or 25 marks (out of 100), whichever is greater, where  $\mu$  is the mean and  $\sigma$  is the standard deviation of marks of all the candidates who appeared in the paper. The qualifying marks for OBC(NCL) and SC/ST/PwD candidates are 90% and two-third of a general category candidate in the paper respectively.

The GATE 2020 score was calculated using the formula

GATE Score = 
$$S_q + (S_t - S_q) \frac{(M - M_q)}{(\overline{M}_t - M_q)}$$

where

**M** is marks (out of 100) obtained by the candidate in the paper

 $M_q$  is the qualifying marks for general category candidate in the paper

 $\overline{M}_t$  is the mean of marks of top 0.1% or top 10 (whichever is greater) of the candidates who appeared in the paper (in case of multi-session papers including all sessions)

 $S_q = 350$ , is the score assigned to  $M_q$ 

 $S_t = 900$ , is the score assigned to  $\overline{M}_t$ 

In multi-session (Civil Engineering and Mechanical Engineering) papers, the normalized mark of  $j^{th}$  candidate in the  $i^{th}$  session  $\hat{M}_{ij}$  was computed using the formula

$$\widehat{M}_{ij} = \frac{\overline{M}_t^g - M_q^g}{\overline{M}_{ti} - M_{iq}} (M_{ij} - M_{iq}) + M_q^g$$

where

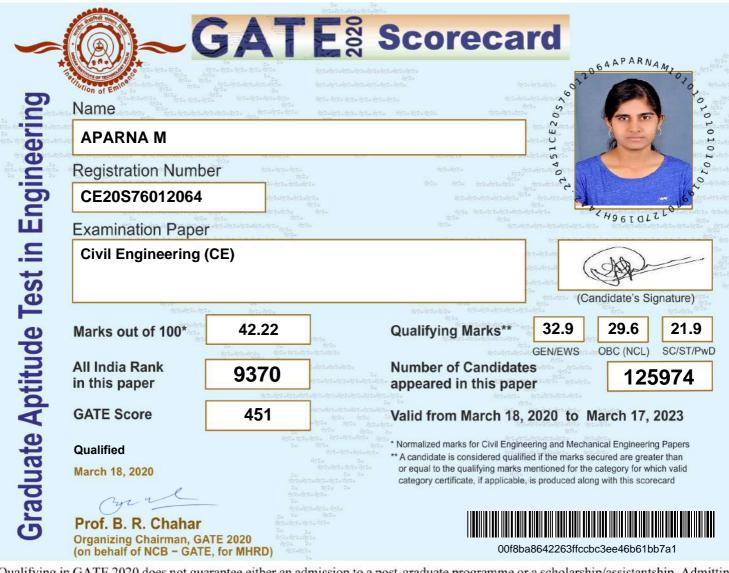
 $M_{ij}$  is the actual marks obtained by the  $j^{th}$  candidate in  $i^{th}$  session

 $\bar{M}_{t}^{g}$  is the average marks of the top 0.1% of the candidates considering all sessions

 $M_q^g$  is the sum of mean and standard deviation marks of the candidates in the paper considering all sessions

 $\overline{M}_{ti}$  is the average marks of the top 0.1% of the candidates in the  $i^{th}$  session

 $M_{iq}$  is the sum of the mean marks and standard deviation of the  $i^{th}$  session



In the GATE 2020, the qualifying marks for a general category candidate in each paper is  $\mu + \sigma$  or 25 marks (out of 100), whichever is greater, where  $\mu$  is the mean and  $\sigma$  is the standard deviation of marks of all the candidates who appeared in the paper. The qualifying marks for OBC(NCL) and SC/ST/PwD candidates are 90% and two-third of a general category candidate in the paper respectively.

The GATE 2020 score was calculated using the formula

GATE Score = 
$$S_q + (S_t - S_q) \frac{(M - M_q)}{(\overline{M}_t - M_q)}$$

where

**M** is marks (out of 100) obtained by the candidate in the paper

 $M_q$  is the qualifying marks for general category candidate in the paper

 $\bar{M}_t$  is the mean of marks of top 0.1% or top 10 (whichever is greater) of the candidates who appeared in the paper (in case of multi-session papers including all sessions)

 $S_q = 350$ , is the score assigned to  $M_q$ 

 $S_t = 900$ , is the score assigned to  $\overline{M}_t$ 

In multi-session (Civil Engineering and Mechanical Engineering) papers, the normalized mark of  $j^{th}$  candidate in the  $i^{th}$  session  $\hat{M}_{ij}$  was computed using the formula

$$\widehat{M}_{ij} = \frac{\overline{M}_t^g - M_q^g}{\overline{M}_{ti} - M_{iq}} (M_{ij} - M_{iq}) + M_q^g$$

where


 $M_{ij}$  is the actual marks obtained by the  $j^{th}$  candidate in  $i^{th}$  session

 $\bar{M}_{t}^{g}$  is the average marks of the top 0.1% of the candidates considering all sessions

 $M_q^g$  is the sum of mean and standard deviation marks of the candidates in the paper considering all sessions

 $\overline{M}_{ti}$  is the average marks of the top 0.1% of the candidates in the  $i^{th}$  session

 $M_{iq}$  is the sum of the mean marks and standard deviation of the  $i^{th}$  session



In the GATE 2020, the qualifying marks for a general category candidate in each paper is μ + σ or 25 marks (out of 100), whichever is greater, where  $\mu$  is the mean and  $\sigma$  is the standard deviation of marks of all the candidates who appeared in the paper. The qualifying marks for OBC(NCL) and SC/ST/PwD candidates are 90% and two-third of a general category candidate in the paper respectively.

The GATE 2020 score was calculated using the formula

GATE Score = 
$$S_q + (S_t - S_q) \frac{(M - M_q)}{(\overline{M}_t - M_q)}$$

where

M is marks (out of 100) obtained by the candidate in the paper

Mq is the qualifying marks for general category candidate in the paper

Mr is the mean of marks of top 0.1% or top 10 (whichever is greater) of the candidates who appeared in the paper (in case of multi-session papers including all sessions)

 $S_q = 350$ , is the score assigned to  $M_q$   $S_t = 900$ , is the score assigned to  $\overline{M}_t$ 

In multi-session (Civil Engineering and Mechanical Engineering) papers, the normalized mark of  $f^{th}$  candidate in the  $i^{th}$  session  $\bar{M}_{ij}$  was computed using the formula

$$\widehat{M}_{ij} = \frac{\widehat{M}_{t}^{g} - M_{q}^{g}}{\widehat{M}_{ti} - M_{to}} (M_{ij} - M_{iq}) + M_{q}^{g}$$

 $M_{ij}$  is the actual marks obtained by the  $j^{th}$  candidate in  $t^{th}$  session

 $\mathbf{M}_{t}^{g}$  is the average marks of the top 0.1% of the candidates considering all sessions

 $M_q^g$  is the sum of mean and standard deviation marks of the candidates in the paper considering all sessions

 $\overline{M}_{tt}$  is the average marks of the top 0.1% of the candidates in the  $i^{th}$  session

Min is the sum of the mean marks and standard deviation of the ith session

## 2019-20 CAT Overall Percentile

S.No	Name of the Student	Roll Number	CAT Overall Percentile	Hall Ticket Number
1.	M.Lohita	160116735010	85.93	20165184
2.	Yatindra Rohit Ch	160116735119	75.17	20088926
3.	Lahari Ravva	160116735127	74.50	9042812
4.	J.Sampath	160116735031	73.00	- 3

#### COMMON ADMISSION TEST 2020 (CAT 2020) INDIAN INSTITUTES OF MANAGEMENT
































#### CAT 2020 SCORE CARD

Name of the Candidate: LORITHA MARADANI

#### Candidate's Contact Details :

Plot no.156,157Flat no.G3 Sarojini nivas, pragathi nagar opposite jntu,kukstpally,hyderabad

Town/City: hyderabad

District : Rangareddy

: Telangana

State

Email : lobithan maradam@email.com





Test Day Photo

Uploaded Photo Milohitha

The state of the s	-Carles		
CAT Registration Number	20165184	PWD Status	No
Gender	Female	Category	General
Date of Birth	01/Sep/1999	Date of Test	29th Nov 2020

Sec	ction	Se	Section		Section			
The second secon	Ability & omprehension		rpretation & Reasoning	Quantita	tive Ability	To	tal	
Scaled Score	Percentile	Scaled Score	Percentile	Scaled Score	Percentile	Overall Scaled Score	Overall Percentile	
23.39	83.63	23.48	93.68	9.14	63.35	56.01	85.93	

#### Instructions:

- Only those candidates who have taken the Common Admission Test (CAT 2020) are entitled to receive the score card. Keep a print-out of this score card for your information pertaining to CAT 2020. You will not receive the score card by email or by post.
- The Overall Scaled Score is the sum of the scaled scores of the candidate in the three sections. 2
- Percentile refers to the percentage of candidates who receive a scaled score less than or equal to the scaled score obtained by the candidate. 3.
- IIMs and Non-IIM member institutions independently decide how to use CAT 2020 scores in line with their own selection process. The scores are to be used only for selecting the candidates to their respective Post Graduate/Fellow Programme(s) in Management.
- Detection of instances of incorrect information and process violation by a candidate at any stage will lead to disqualification of the candidate. CAT scores of such candidates who are disqualified will become null and void. Such disqualified candidates will not be allowed to appear for CAT in future. If such instances go undetected during the current selection process but are detected in subsequent years, such disqualification and the associated penalties will take place with retrospective effect.
- All queries regarding post-CAT 2020 selection process must be directed to the respective IIMs. CAT Centre will not answer post-CAT queries.
- 7. CAT 2020 score is valid only until 31st December 2021 and is subject to the candidate meeting the minimum eligibility marks in the qualifying examination. The score card will be available on www.iimcat.ac.in till 31st December 2021 to download.
- Webmail support cat2020@itimidr.ac.in & cathelpdesk@itimeat.co.in will be available till 31st March 2021

#### COMMON ADMISSION TEST 2020 (CAT 2020) INDIAN INSTITUTES OF MANAGEMENT



#### CAT 2020 SCORE CARD

Name of the Candidate: CHODISETTI YATINDRA ROHIT

#### Candidate's Contact Details:

2-112/3, NEAR DURGA TEMPLE, RAYUDUPALEM RAMANAYYAPETA





Test Day Photo

Uploaded Photo

Chy Polit

Town/City: KAKINADA

District: East Godavari

State: Andhra Pradesh

Email: yatindrarohit@gmail.com

CAT Registration Number	20088926	PWD Status	No
Gender	Male	Category	General
Date of Birth	14/Jan/1999	Date of Test	29th Nov 2020

Se	ction	Sec	ction	Se	ction		
	Ability & omprehension	Data Interpretation & Logical Reasoning		( Inaptitative Ability		Total	
Scaled Score	Percentile	Scaled Score	Percentile	Scaled Score	Percentile	Overall Scaled Score	Overall Percentile
12.13	51.84	6.66	47.48	24.42	91.63	43.21	75.17

#### Instructions:

- Only those candidates who have taken the Common Admission Test (CAT 2020) are entitled to receive the score card. Keep a print-out of this
  score card for your information pertaining to CAT 2020. You will not receive the score card by email or by post.
- 2. The Overall Scaled Score is the sum of the scaled scores of the candidate in the three sections.
- 3. Percentile refers to the percentage of candidates who receive a scaled score less than or equal to the scaled score obtained by the candidate.
- IIMs and Non-IIM member institutions independently decide how to use CAT 2020 scores in line with their own selection process. The scores are
  to be used only for selecting the candidates to their respective Post Graduate/Fellow Programme(s) in Management.
- 5. Detection of instances of incorrect information and process violation by a candidate at any stage will lead to disqualification of the candidate. CAT scores of such candidates who are disqualified will become null and void. Such disqualified candidates will not be allowed to appear for CAT in future. If such instances go undetected during the current selection process but are detected in subsequent years, such disqualification and the associated penalties will take place with retrospective effect.
- 6. All queries regarding post-CAT 2020 selection process must be directed to the respective IIMs. CAT Centre will not answer post-CAT queries.
- CAT 2020 score is valid only until 31st December 2021 and is subject to the candidate meeting the minimum eligibility marks in the qualifying
  examination. The score card will be available on <a href="https://www.iimcat.ac.in">www.iimcat.ac.in</a> till 31st December 2021 to download.
- Webmail support cat2020@iimidr.ac.in & cathelpdesk@iimcat.co.in will be available till 31st March 2021.

#### COMMON ADMISSION TEST 2019 (CAT 2019) INDIAN INSTITUTES OF MANAGEMENT



























#### CAT 2019 SCORE CARD

Name of the Candidate: RAVVA LAHARI

Candidate's Contact Details:

HOUSE NO.15-21-129/5 304 MADHAVA KRISHNA HEIGHTS VIVEK NAGAR KUKATPALLY HYDERABAD TELANGANA

Town/City: HYDERABAD

District : Rangareddy

State : Telangana

Email ; lahariravva1999@gmail.com





Test Day Photo

Uploaded Photo

R. Ld

CAT Registration Number	9042812	PWD Status	No
Gender	Female	Category	NC-OBC
Date of Birth	13/May/1999	Date and Time of Test	24th Nov 2019 (2:30 PM - 5:30 PM)

Se	Section Section		Section				
	Ability & omprehension		pretation & Reasoning	Quantita	tive Ability	Tot	tal
Scaled Score	Percentile	Scaled Score	Percentile	Scaled Score	Percentile	Overall Scaled Score	Overall Percentile
15.41	52.66	18.42	69.15	31.03	87.85	64.86	74.50

#### Instructions:

- 1. Only those candidates who have taken the Common Admission Test (CAT 2019) are entitled to receive the score card. Keep a print-out of this score card for your information pertaining to CAT 2019. You will not receive the score card by email or by post,
- The Overall Scaled Score is the sum of the scaled scores of the candidate in the three sections.
- Percentile refers to the percentage of candidates who receive a scaled score less than or equal to the scaled score obtained by the candidate. 3.
- IIMs and Non-IIM member institutions independently decide how to use CAT 2019 scores in line with their own selection process. The scores are to be used only for selecting the candidates to their respective Post Graduate/Fellow Programme(s) in Management.
- Detection of instances of incorrect information and process violation by a candidate at any stage will lead to disqualication of the candidate. CAT scores of such candidates who are disqualified will become null and void. Such disqualified candidates will not be allowed to appear for CAT in future. If such instances go undetected during the current selection process but are detected in subsequent years, such disqualication and the associated penalties will take place with retrospective effect.
- All queries regarding post-CAT 2019 selection process must be directed to the respective IIMs. CAT Centre will not answer post-CAT queries.
- CAT 2019 score is valid only until 31st December 2020 and is subject to the candidate meeting the minimum eligibility marks in the qualifying examination. The score card will be available on www.iimcat.ac.in till 3 1st December 2020 to download.
- Webmail support cat2019@iimk.ac.in & cathelpdesk@iimcat.ac.in will be available till 31st March 2020.

7/13/2021



Sri J.Balakrishna Assistant Professor(C) <jbalakrishna\_ece@cbit.ac.in>

#### Cat Percentile

1 message

Sampath Jasti <jastisampath@yahoo.in> Reply-To: Sampath Jasti <jastisampath@yahoo.in> To: "Sri J.Balakrishna Assistant Professor(C)" <jbalakrishna\_ece@cbit.ac.in> Tue, Jul 13, 2021 at 3:23 PM

Hey sir,

This is Gnana Sampath Jasti, 2020 passed out

Roll No: 160116735031, Ece -1

I couldn't find my cat scorecard, but my cat score was 73 percentile, attempted in 2020

Thank You

Sent from Yahoo Mail on Android

## Student Achievements (GATE)

12.	Devineni Sai Pranav	160116735043	4340
13.	Anjaneya Prasad	160116735091	4340
14.	Pavudala Pallavi Reddy	160116735072	5458
15.	Sreya Sree Siloju	160116735138	5778
16.	Padakal Shiva Kumar	160116735171	6279
17.	Guguloth Lakpathi	160116735310	6374
18.	Veldanda Sai Pranathi	160116735014	7330
19.	Mamindla Parsharamulu	160116735039	8341
20.	Lakshmi Sarvani Kota	160116735009	8347
21.	Sukesh Reddy Nagam	160116735054	8984
22.	Nikhil Dugyala	160116735156	9469
23.	Muddasani Bhanuprasad	160116735094	9950
24.	Dilcep Kumar	160116735029	10208
25.	Himamsu Marellapudi	160116735149	11328
26.	Sreya Kumbam	160116735079	11623
27.	Penumalla Ramyatha	160116735074	11931
28.	Prasad Korukonda	160116735161	12562
29.	Asish Kota	160116735024	12871
30.	Nipani Mahesh	160116735035	16836



☆ 📵 坪 🗐 . 引 15% 🗎 16:42

## **GATE 2020 Result**

#### Name

**SAI PRANAV** DEVINENI

Registration

Number



EC20S41405234

Gender

Male



**Examination Paper** 

**Electronics and** Communication Engineering (EC)

Marks out 41.33 of 100#


All India Rank in 4340 this paper

Qualifying Marks## Gener@BEWS (NCL)

> 19.2 SC/ST/PwD

GATE Score

502



## GATES Scorecard

Name

#### ANJANEYA PRASAD KACHARLA


Registration Number

EC20S41409031

Examination Paper

Electronics and Communication Engineering (EC)





Marks out of 100°

41.33

Qualifying Marks\*\*

28.8

25.9 OBC (NCL)

19.2 SC/ST/PwD

All India Rank in this paper

4340

**Number of Candidates** appeared in this paper 83418

**GATE Score** 

502

Valid from March 18, 2020 to March 17, 2023

Qualified

March 18, 2020

Prof. B. R. Chahar Organizing Chairman, GATE 2020 (on behalf of NCB - GATE, for MHRD)  Normalized marks for Civil Engineering and Mechanical Engineering Papers "A candidate is considered qualified if the marks secured are greater than or equal to the qualifying marks mentioned for the category for which valid category certificate, if applicable, is produced along with this scorecard



Qualifying in GATE 2020 does not guarantee either an admission to a post-graduate programme or a scholarship/assistantship. Admitting institutes may conduct further tests or interviews for final selection.

In the GATE 2020, the qualifying marks for a general category candidate in each paper is  $\mu + \sigma$  or 25 marks (out of 100), whichever is greater, where  $\mu$  is the mean and  $\sigma$  is the standard deviation of marks of all the candidates who appeared in the paper. The qualifying marks for OBC(NCL) and SC/ST/PwD candidates are 90% and two-third of a general category candidate in the paper respectively.

The GATE 2020 score was calculated using the formula

GA

GATE Score =  $S_q + (S_t - S_q) \frac{(M - M_q)}{(\overline{M}_t - M_q)}$ 

M is marks (out of 100) obtained by the candidate in the paper

 $M_q$  is the qualifying marks for general category candidate in the paper

 $\vec{M}_r$  is the mean of marks of top 0.1% or top 10 (whichever is greater) of the candidates who appeared in the paper (in case of multi-session papers including all sessions)

 $S_q = 350$ , is the score assigned to  $M_q$ 

 $S_{i} = 900$ , is the score assigned to  $\overline{M}_{i}$ 

In multi-session (Civil Engineering and Mechanical Engineering) papers, the normalized mark of  $j^{th}$  candidate in the  $t^{th}$  session  $\widehat{M}_{tt}$  was computed using the formula

$$\widehat{M}_{ij} = \frac{\overline{M}_t^g - M_q^g}{\overline{M}_{ti} - M_{iq}} (M_{ij} - M_{iq}) + M_q^g$$


 $M_{ij}$  is the actual marks obtained by the  $j^{th}$  candidate in  $i^{th}$  session

 $\overline{M}_{t}^{g}$  is the average marks of the top 0.1% of the candidates considering all sessions

 $M_{\alpha}^{g}$  is the sum of mean and standard deviation marks of the candidates in the paper considering all sessions

 $\overline{M}_{ti}$  is the average marks of the top 0.1% of the candidates in the  $t^{th}$  session

Mia is the sum of the mean marks and standard deviation of the ith session



# GATE Scorecard

Name


#### ANJANEYA PRASAD KACHARLA


Registration Number

EC20S41409031

Examination Paper

Electronics and Communication Engineering (EC)





(Candidate's Signature)

Marks out of 100°

41.33

Qualifying Marks\*\*

28.8 GEN/EWS

25.9 OBC (NCL)

19.2 SC/ST/PwD

All India Rank in this paper

4340

Number of Candidates appeared in this paper 83418

**GATE Score** 

502

Valid from March 18, 2020 to March 17, 2023

Qualified

March 18, 2020

Normalized marks for Civil Engineering and Mechanical Engineering Papers

"A candidate is considered qualified if the marks secured are greater than or equal to the qualifying marks mentioned for the category for which valid category certificate, if applicable, is produced along with this scorecard

Prof. B. R. Chahar

Organizing Chairman, GATE 2020 (on behalf of NCB - GATE, for MHRD)



05e8788718c9b7a311181472d19c6b12

Qualifying in GATE 2020 does not guarantee either an admission to a post-graduate programme or a scholarship/assistantship. Admitting institutes may conduct further tests or interviews for final selection.

In the GATE 2020, the qualifying marks for a general category candidate in each paper is  $\mu + \sigma$  or 25 marks (out of 100), whichever is greater, where µ is the mean and σ is the standard deviation of marks of all the candidates who appeared in the paper. The qualifying marks for OBC(NCL) and SC/ST/PwD candidates are 90% and two-third of a general category candidate in the paper respectively.

The GATE 2020 score was calculated using the formula

GA

GATE Score =  $S_q + (S_t - S_q) \frac{(M - M_q)}{(\overline{M}_t - M_s)}$ 

M is marks (out of 100) obtained by the candidate in the paper

 $M_q$  is the qualifying marks for general category candidate in the paper

 $\overline{M}_c$  is the mean of marks of top 0.1% or top 10 (whichever is greater) of the candidates who appeared in the paper (in case of multi-session papers including all sessions)

 $S_q = 350$ , is the score assigned to  $M_q$ 

 $S_t = 900$ , is the score assigned to  $\bar{M}_t$ 

In multi-session (Civil Engineering and Mechanical Engineering) papers, the normalized mark of  $j^{th}$  candidate in the  $i^{th}$  session  $\hat{M}_{ij}$  was computed using the formula

 $\widehat{M}_{ij} = \frac{\overline{M}_i^g - M_q^g}{\overline{M}_{ii} - M_{in}} (M_{ij} - M_{iq}) + M_q^g$ 

 $M_{II}$  is the actual marks obtained by the  $f^{th}$  candidate in  $t^{th}$  session

 $\overline{M}_{i}^{\theta}$  is the average marks of the top 0.1% of the candidates considering all sessions

 $M_a^B$  is the sum of mean and standard deviation marks of the candidates in the paper considering all sessions

 $\overline{M}_{ti}$  is the average marks of the top 0.1% of the candidates in the  $i^{th}$  session

 $M_{lg}$  is the sum of the mean marks and standard deviation of the  $l^{th}$  session



## GATE Scorecard

14-43

Graduate Aptitude Test in Engineering

Name

PAVUDALA PALLAVI REDDY

Registration Number

EC20S41415136

**Examination Paper** 

Electronics and Communication Engineering (EC)



P. Pallouj

(CARGINAN'S SIGNAN)

Marks out of 100\*

38.67

Qualifying Marks\*\*

28.8 GENEWS 25.9 OSC (NCL) 19.2

All India Rank in this paper

5458

Number of Candidates appeared in this paper 83418

**GATE Score** 

470

Valid from March 18, 2020 to March 17, 2023

\* Normalized marks for Cort Engineering and Machienical Engineering Papers

\*\* A candidate is considered qualified if the makes become are greater than or equal to the qualifying marks mentioned for the category for which valid category certificate if applicable, is produced stong with this occurrency.

Qualified

March 18, 2020

Prof. B. R. Chahar

Organizing Chairman, GATE 2020 (on behalf of NCS - GATE, for MHRD)



975/01379ae5/04/648/18327927978Ac

Qualifying in GATE 2020 does not guarantee either an admission to a post-graduate programme or a scholarship/assistantship. Admisting institutes may conduct further tests or interviews for final selection.

In the GATE 2020, the qualifying marks for a general category candidate in each paper is  $\mu + \sigma$  or 25 marks (out of 100), whichever is greater, where  $\mu$  is the mean and  $\sigma$  is the standard deviation of marks of all the candidates who appeared in the paper. The qualifying marks for OBC(NCL) and SC/ST/PwD candidates are 90% and two-third of a general category candidate in the paper respectively.

The GATE 2020 score was calculated using the formula

 $GATE\ Score = S_q + \left(S_t - S_q\right) \frac{\left(M - M_q\right)}{\left(\overline{M}_t - M_q\right)}$ 

where

M is marks (out of 100) obtained by the candidate in the paper

Ma is the qualifying marks for general category candidate in the paper

M<sub>e</sub> is the mean of marks of top 0.1% or top 10 (whichever is greater) of the candidates who appeared in the paper (in case of multi-session papers including all sessions)

 $S_a = 350$ , is the score assigned to  $M_a$ 

 $S_t = 900$ , is the score assigned to  $\overline{M}_t$ 

In multi-session (Civil Engineering and Mechanical Engineering) papers, the normalized mark of  $f^{th}$  candidate in the  $\ell^{th}$  session  $M_{ij}$  was computed using the formula

$$\tilde{M}_{ij} = \frac{\overline{M}_t^g - M_q^g}{\overline{M}_{ti} - M_{to}} \left( M_{ij} - M_{tq} \right) + M_q^g$$

where


Mil is the actual marks obtained by the fth candidate in fth session

 $\bar{M}_{i}^{0}$  is the average marks of the top 0.1% of the candidates considering all sessions

M2 is the sum of mean and standard deviation marks of the candidates in the paper considering all sessions

 $M_{cl}$  is the average marks of the top 0.1% of the candidates in the  $\ell^{ck}$  session

M is the sum of the mean marks and standard deviation of the Eth session



# GATE Scorecard

Name

SREYA SREE SILOJU

Registration Number

EC20S41410607

**Examination Paper** 

Electronics and Communication Engineering (EC)



S. Sreya Sree

(Candidate's Signature)

Marks out of 100°

38

Qualifying Marks\*\*

28.8 GEN/EWS

25.9 OBC (NCL)

19.2 SC/ST/PwD

All India Rank in this paper

5778

Number of Candidates appeared in this paper 83418

**GATE Score** 

462

Valid from March 18, 2020 to March 17, 2023

Qualified

March 18, 2020

Normalized marks for Civil Engineering and Mechanical Engineering Papers

\*\* A candidate is considered qualified if the marks secured are greater than or equal to the qualifying marks mentioned for the category for which valid category certificate, if applicable, is produced along with this scorecard

Prof. B. R. Chahar

Organizing Chairman, GATE 2020 (on behalf of NCB - GATE, for MHRD)



8113ef3830a3f2e06c6175dde844c701

Qualifying in GATE 2020 does not guarantee either an admission to a post-graduate programme or a scholarship/assistantship. Admitting institutes may conduct further tests or interviews for final selection.

In the GATE 2020, the qualifying marks for a general category candidate in each paper is  $\mu + \sigma$  or 25 marks (out of 100), whichever is greater, where  $\mu$  is the mean and  $\sigma$  is the standard deviation of marks of all the candidates who appeared in the paper. The qualifying marks for OBC(NCL) and SC/ST/PwD candidates are 90% and two-third of a general category candidate in the paper respectively.

The GATE 2020 score was calculated using the formula

GATE Score =  $S_q + (S_t - S_q) \frac{(M - M_q)}{(\overline{M}_t - M_a)}$ 

M is marks (out of 100) obtained by the candidate in the paper

 $M_q$  is the qualifying marks for general category candidate in the paper

 $\overline{M}_t$  is the mean of marks of top 0.1% or top 10 (whichever is greater) of the candidates who appeared in the paper (in case of multi-session papers including all sessions)

 $S_q = 350$ , is the score assigned to  $M_q$ 

 $S_t = 900$ , is the score assigned to  $\overline{M}_t$ 

In multi-session (Civil Engineering and Mechanical Engineering) papers, the normalized mark of  $j^{th}$  candidate in the  $i^{th}$  session  $M_{ij}$  was computed using the formula

$$\widehat{M}_{ij} = \frac{\overline{M}_t^g - M_q^g}{\overline{M}_{ti} - M_{iq}} (M_{ij} - M_{iq}) + M_q^g$$


 $M_{ij}$  is the actual marks obtained by the  $j^{th}$  candidate in  $i^{th}$  session

 $\vec{M}_{t}^{\theta}$  is the average marks of the top 0.1% of the candidates considering all sessions

 $M_q^g$  is the sum of mean and standard deviation marks of the candidates in the paper considering all sessions

 $\overline{M}_{ti}$  is the average marks of the top 0.1% of the candidates in the  $i^{th}$  session

 $M_{iq}$  is the sum of the mean marks and standard deviation of the  $l^{th}$  session



# GATE Scorecard



#### SHIVAKUMAR PADAKAL


Registration Number

EC20S41402861

**Examination Paper** 

Electronics and Communication Engineering (EC)





(Candidate's Signature)

Marks out of 100\*

37

Qualifying Marks\*\*

25.9 OBC (NCL)

19.2

SC/ST/PwD

All India Rank in this paper

6279

Number of Candidates appeared in this paper 83418

**GATE Score** 

450

Valid from March 18, 2020 to March 17, 2023

28.8

GEN/EWS

\* Normalized marks for Civil Engineering and Mechanical Engineering Papers

" A candidate is considered qualified if the marks secured are greater than or equal to the qualifying marks mentioned for the category for which valid category certificate, if applicable, is produced along with this scorecard



March 18, 2020

Prof. B. R. Chahar

Organizing Chairman, GATE 2020 (on behalf of NCB - GATE, for MHRD)



1b7ada58ebbea4b8a7eac0acba0759a9

Qualifying in GATE 2020 does not guarantee either an admission to a post-graduate programme or a scholarship/assistantship. Admitting institutes may conduct further tests or interviews for final selection.

In the GATE 2020, the qualifying marks for a general category candidate in each paper is  $\mu + \sigma$  or 25 marks (out of 100), whichever is greater, where  $\mu$  is the mean and  $\sigma$  is the standard deviation of marks of all the candidates who appeared in the paper. The qualifying marks for OBC(NCL) and SC/ST/PwD candidates are 90% and two-third of a general category candidate in the paper respectively.

The GATE 2020 score was calculated using the formula

GATE Score = 
$$S_q + (S_t - S_q) \frac{(M - M_q)}{(\overline{M}_t - M_q)}$$

where

M is marks (out of 100) obtained by the candidate in the paper

 $M_q$  is the qualifying marks for general category candidate in the paper

 $\overline{M}_t$  is the mean of marks of top 0.1% or top 10 (whichever is greater) of the candidates who appeared in the paper (in case of multi-session papers including all sessions)

 $S_q = 350$ , is the score assigned to  $M_q$ 

 $S_t = 900$ , is the score assigned to  $\overline{M}_t$ 

In multi-session (Civil Engineering and Mechanical Engineering) papers, the normalized mark of  $j^{th}$  candidate in the  $i^{th}$  session  $M_{ij}$  was computed using the formula

$$\widehat{M}_{ij} = \frac{\overline{M}_i^g - M_q^g}{\overline{M}_{ti} - M_{ta}} (M_{ij} - M_{tq}) + M_q^g$$

 $M_{ij}$  is the actual marks obtained by the  $f^{th}$  candidate in  $t^{th}$  session

 $\overline{M}_{t}^{g}$  is the average marks of the top 0.1% of the candidates considering all sessions

 $\mathbf{M}_{q}^{g}$  is the sum of mean and standard deviation marks of the candidates in the paper considering all sessions

 $\vec{M}_{ti}$  is the average marks of the top 0.1% of the candidates in the  $i^{th}$  session

 $M_{iq}$  is the sum of the mean marks and standard deviation of the  $i^{th}$  session



# GATE 2021 Scorecard GAT

Graduate Aptitude Test in Engineering (GATE)

Candidate's Details

Name

LAKPATHI GUGULOTH

Parent's / Guardian's Name

MANSINGH GUGULOTH

Registration Number

Date of Birth


EC21S41405897

04-May-1997

**Examination Paper** 

Electronics and Communication Engineering (EC)





(Candidate's Signature)

Performance

**GATE Score** 

388

Marks out of 100°

27.67

25.0 Qualifying Marks\* General 16.6

19" March 2021

Prof. Deepankar Choudhury Organising Chairperson, GATE 2021 (on behalf of NCB - GATE, for MoE)



22.5

5/4c433c86ba82c7aa0e5d3f07b1aba6

**Number of Candidates** Appeared in this paper

80629

All India Rank in this paper

6374

## Valid up to 31st March 2024

- Normalized marks for Civil Engineering (CE). Computer Science and Information Technology (CS) and Mechanical Engineering (ME) Papers.
- \*\* A candidate is considered qualified if the marks secured are greater than or equal to the qualifying marks mentioned for the category for which valid category certificate, if applicable, is produced along with this scorecard.

The GATE 2021 score is calculated using the formula

GATE Score = 
$$S_q + (S_t - S_q) \frac{(M - M_q)}{(\overline{M}_t - M_q)}$$

M is the marks obtained by the candidate in the paper, mentioned on this GATE 2021 scorecard

M<sub>g</sub> is the qualifying marks for general category candidate in the paper

M, is the mean of marks of top 0.1% or top 10 (whichever is larger) of the candidates who appeared in the paper (in case of multi-session papers including all sessions)

S<sub>a</sub> = 350, is the score assigned to M<sub>a</sub>

 $S_i = 900$ , is the score assigned to  $\overline{M}_i$ 

In the GATE 2021 score formula,  $M_q$  is 25 marks (out of 100) or  $\mu$  +  $\sigma$ , whichever is greater. Here  $\mu$  is the mean and  $\sigma$  is the standard deviation of marks of all the candidates who appeared in the paper.

Qualifying in GATE 2021 does not guarantee either an admission to a post-graduate program or a scholarship/assistantship. Admitting institutes may conduct further tests and interviews for final selection.

#### Codes for XE and XL Paper Sections (compulsory section and any other two sections) XL: Life Sciences

XE: Engineering Sciences

A - Engineering Mathematics (compulsory)

B - Fluid Mechanics

C - Materials Science

D - Solid Mechanics

E - Thermodynamics

F - Polymer Science and Engineering

G - Food Technology

H - Atmospheric and Oceanic Sciences

P - Chemistry (compulsory)

Q - Biochemistry

R - Botany

S - Microbiology

T - Zoology

U - Food Technology

Graduate Aptitude Test in Engineering (GATE) 2021 was organized by Indian Institute of Technology Bombay on behalf of the National Coordination Board (NCB) - GATE for the Department of Higher Education, Ministry of Education (MoE), Government



## Welcome, Parsharamulu Mamindla

<b>GATE 2020</b>	Result
Name	
PARSHARA	MULU MAMINDLA
Registration	Number
EC20S4140	1567
Gender	
Male	M.Parsharamulu
Examination	Paper
Electronics Engineering	and Communication (EC)
Qualifying Marks <sup>##</sup>	28.8 25.9 GATE Score 405  General/EWSBC (NCL)  19.2
Normalized m	sc/st/PwD  arks for multisession papers (CE and ME)
A candidate is	s considered qualified if the marks secured are greater than or lifying marks mentioned for the category for which a valid cate, if applicable, is produced along with this scorecard.
Note:	
	arks and score provided here are for information
only.	stronic or noner convert this decrement?
	ctronic or paper copy of this document is not valid nission.
	icial GATE 2020 Score Card can be downloaded
	ne GOAPS site between March 20, 2020 and May
	to by the qualified candidates only.
	papers CE and ME, qualifying marks and score are

based on "Normalized Marks".

16-039



Sri J.Balakrishna Assistant Professor(C) <jbalakrishna\_ece@cbit.ac.in>

#### Fwd: Unable to download GATE Rank card

ECE HEAD <hod\_ece@cbit.ac.in>
To: "J. Balakrishna" <jbalakrishna\_ece@cbit.ac.in>

Mon. Jul 12, 2021 at 2:25 PM

Dr. D. Krishna Reddy
Professor and Head, Dept. of ECE
Chaitanya Bharathi Institute of Technology
Autonomous Institution Under UGC
Accredited by NBA & NAAC
Chaitanya Bharathi (Post), Gandipet
HYDERABAD-500075, INDIA

Forwarded message
From: Lekshmi Sarvani Kota <lakshmesarvani05@gmail.com
Date: Mon, Jul 12, 2021 at 2:14 PM
Subject: Unable to download GATE Rank card
To: hod\_ece@cbit.ac.in <nod\_ece@cbit.ac.in>


Hello sir.

I'm Lakshmi Sarvani Kota from ECE department from 2016-2020 batch bearing roll no. 160116735009.

I'm unable to download the GATE Rank card from the official website as it is not recognising my credentials. My marks were 34.5 and Rank was 8347 in GATE 2020.

I hope this information was helpful.

Thank you and Warm Regards Sarvani Kota



## **GATE** Scorecard

Name

NIKHIL DUGYALA


Registration Number

EC20S41401046

**Examination Paper** 

Electronics and Communication Engineering (EC)





(Candidate's Signature)

Marks out of 100\*

31.67

Qualifying Marks\*\*

28.8

25.9 OBC (NCL) 19.2

All India Rank in this paper

9469

Number of Candidates appeared in this paper

83418

**GATE Score** 

385

Africa Strategical


83418

Qualified

March 18, 2020

Valid from March 18, 2020 to March 17, 2023

Normalized marks for Civil Engineering and Mechanical Engineering Papers
 A candidate is considered qualified if the marks secured are greater than or equal to the qualifying marks mentioned for the category for which valid category certificate, if applicable, is produced along with this scorecard



Organizing Chairman, GATE 2020 (on behalf of NCB - GATE, for MHRD)



a997fa7a73dca6643397bf12875a0ab8

Qualifying in GATE 2020 does not guarantee either an admission to a post-graduate programme or a scholarship/assistantship. Admitting institutes may conduct further tests or interviews for final selection.

In the GATE 2020, the qualifying marks for a general category candidate in each paper is  $\mu + \sigma$  or 25 marks (out of 100), whichever is greater, where  $\mu$  is the mean and  $\sigma$  is the standard deviation of marks of all the candidates who appeared in the paper. The qualifying marks for OBC(NCL) and SC/ST/PwD candidates are 90% and two-third of a general category candidate in the paper respectively.

The GATE 2020 score was calculated using the formula

GATE Score =  $S_q + (S_t - S_q) \frac{(M - M_q)}{(\overline{M}_t - M_q)}$ 

where

M is marks (out of 100) obtained by the candidate in the paper

M<sub>n</sub> is the qualifying marks for general category candidate in the paper

 $\overline{M}_t$  is the mean of marks of top 0.1% or top 10 (whichever is greater) of the candidates who appeared in the paper (in case of multi-session papers including all sessions)

 $S_a = 350$ , is the score assigned to  $M_q$ 

 $S_t = 900$ , is the score assigned to  $\overline{M}_t$ 

In multi-session (Civil Engineering and Mechanical Engineering) papers, the normalized mark of  $j^{th}$  candidate in the  $i^{th}$  session  $M_{ij}$  was computed using the formula

$$\widehat{M}_{ij} = \frac{\overline{M}_t^g - M_q^g}{\overline{M}_{ti} - \overline{M}_{iq}} (M_{ij} - M_{iq}) + M_q^g$$

where

 $M_{II}$  is the actual marks obtained by the  $j^{th}$  candidate in  $i^{th}$  session

 $\vec{M}_{\bullet}^{\dot{g}}$  is the average marks of the top 0.1% of the candidates considering all sessions

 $M_0^9$  is the sum of mean and standard deviation marks of the candidates in the paper considering all sessions

 $\overline{M}_{ti}$  is the average marks of the top 0.1% of the candidates in the  $i^{th}$  session

 $M_{tq}$  is the sum of the mean marks and standard deviation of the  $t^{th}$  session

Name		
DILEEP KUMAR V		
Registration Numb	**	
EC20541404650		
Gender		
Male		V. Fileep
Examination Paper		
Electronics and Co	mmunication Engineering (EC	
Marks out of 100°	30.67	All India Rank in this paper 10208

A fundamental marks for multisession papers (CE and ME)

\*\* A candidate in considered quarted if the mains secured are greater than or equal to the qualifying mains mentioned for the category for which a valid Category Certificate. If applicable is produced along with this scorecard.

#### Note:

- . The marks and score provided here are for information only
- An electronic of paper copy of this document is not valid for admission.
- The official GATE 2020 Score Card can be downloaded from the GOAPS site between March 20, 2020, and May 31, 2020 by the qualified candidates only.
- For the papers CE and ME, qualifying marks and score are based on "Normaszed Marks"

352

# Name SREYA KUMBAM Registration Number EC20\$41405231 Gender Female Examination Paper Electronics and Communication Engineering (EC) Marks out of 100° 29.00 All India Rank in this paper 11623

28.8

25.9

Qualifying Marks##


19.2

**GATE Score** 

General/EWS OBC (NCL)

\* Normalized marks for multisession papers (CE and ME)

A candidate is considered qualified if the marks secured are greater than or equal to the qualifying marks mentioned for the category for which a valid Category Certificate, if applicable, is produced along with this scorecard.



# -GATE Scorecard

148EC2054,

Name

#### PENUMALLA RAMYATHA

Registration Number

EC20S41410372

**Examination Paper** 

Electronics and Communication Engineering (EC)

P. Ramyatha (Candidate's Signature)

OBC (NCL)

Marks out of 100°

28.67

Qualifying Marks\*\*

28.8 GEN/EWS

19.2 25.9

SC/ST/PwD

All India Rank in this paper

11931

**Number of Candidates** appeared in this paper 83418

**GATE Score** 

348

Valid from March 18, 2020 to March 17, 2023

Not Qualified under General/EWS Category

March 18, 2020

\* Normalized marks for Civil Engineering and Mechanical Engineering Papers

A candidate is considered qualified if the marks secured are greater than or equal to the qualifying marks mentioned for the category for which valid category certificate, if applicable, is produced along with this scorecard

Prof. B. R. Chahar

Organizing Chairman, GATE 2020 (on behalf of NCB - GATE, for MHRD)

e GATE 2020 score was calculated using the formula



Qualifying in GATE 2020 does not guarantee either an admission to a post-graduate programme or a scholarship/assistantship. Admitting institutes may conduct further tests or interviews for final selection.

In the GATE 2020, the qualifying marks for a general category candidate in each paper is  $\mu + \sigma$  or 25 marks (out of 100), whichever is greater, where  $\mu$  is the mean and  $\sigma$  is the standard deviation of marks of all the candidates who appeared in the paper. The qualifying marks for OBC(NCL) and SC/ST/PwD candidates are 90% and two-third of a general category candidate in the paper respectively.

GATE Score =  $S_q + (S_t - S_q) \frac{(M - M_q)}{(\overline{M}_t - M_q)}$ 

where

M is marks (out of 100) obtained by the candidate in the paper

 $M_q$  is the qualifying marks for general category candidate in the paper

 $\overline{\mathbf{M}}_{\bullet}$  is the mean of marks of top 0.1% or top 10 (whichever is greater) of the candidates who appeared in the paper (in case of multi-session papers including all sessions)

 $S_q = 350$ , is the score assigned to  $M_q$ 

 $S_t = 900$ , is the score assigned to  $\overline{M}_t$ 

In multi-session (Civil Engineering and Mechanical Engineering) papers, the normalized mark of  $j^{th}$  candidate in the  $i^{th}$  session  $M_{ij}$  was computed using the formula

 $\widehat{M}_{ij} = \frac{\overline{M}_i^g - M_q^g}{\overline{M}_{ii} - M_{ia}} (M_{ij} - M_{iq}) + M_q^g$ 

 $M_{ii}$  is the actual marks obtained by the  $j^{th}$  candidate in  $i^{th}$  session

 $\bar{\mathbf{M}}_{t}^{\hat{\mathbf{g}}}$  is the average marks of the top 0.1% of the candidates considering all sessions

 $\mathbf{M}_{q}^{g}$  is the sum of mean and standard deviation marks of the candidates in the paper considering all sessions

 $\overline{\mathbf{M}}_{tt}$  is the average marks of the top 0.1% of the candidates in the  $i^{th}$  session

 $M_{ig}$  is the sum of the mean marks and standard deviation of the  $i^{th}$  session



#### GATE Online Application Processing System (GOAPS)



You are logged in as: Prasad Korukonda (D342P98)

Home (

**GATE 2020** 

FAOn

Logoul

Information Brochure

Documents For Application

Important Dates

Eligibility

FAQs

Important Notice MENT

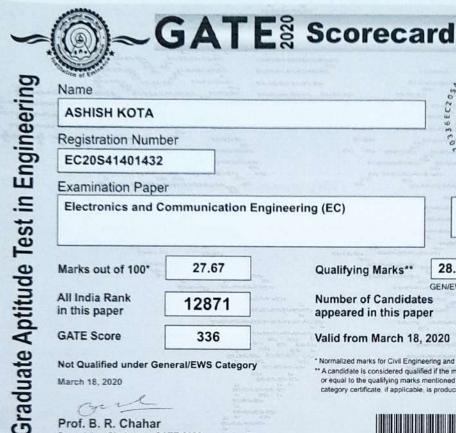
## Welcome, Prasad Korukonda

PRASADI	KORUKONDA	1 8	7	
Registratio	n Number	7		
EC20S414	04868	Las in	Lastra Mill	
Gender				
Male		K-Pra	sad	
xamination	Paper			
Electronics Engineerin	and Communicat g (EC)	lion		
tarks out of	28.00	All India Rank in	12562	
ualifying larks**	28.8 25.9 General/EVERC	GATE Score	340	
	(NCL)			

#### Note:

- The marks and score provided here are for information only.
- An electronic or paper copy of this document is not valid for admission.
- The official GATE 2020 Score Card can be downloaded from the GOAPS site between March 20, 2020 and May 31, 2020 by the qualified candidates only.
- For the papers CE and ME, qualifying marks and score are based on "Normalized Marks"

<sup>22</sup> A candidate is considered qualified if the marks secured are greater than or equal to the qualifying marks mentioned for the category for which a vaid Caregory Certificate, if applicable, is produced along with this scorecard.



Name

ASHISH KOTA

Registration Number

EC20S41401432

Examination Paper

Electronics and Communication Engineering (EC)

K-Ashirl

(Candidate's Signature)

OBC (NCL)

Marks out of 100°

27.67

Qualifying Marks\*\*

28.8 25.9

GEN/EWS

SC/ST/PwD

All India Rank in this paper

12871

**Number of Candidates** appeared in this paper

83418

**GATE Score** 

336

Valid from March 18, 2020 to March 17, 2023

Not Qualified under General/EWS Category

March 18, 2020

Normalized marks for Civil Engineering and Mechanical Engineering Papers

\*\* A candidate is considered qualified if the marks secured are greater than or equal to the qualifying marks mentioned for the category for which valid category certificate, if applicable, is produced along with this scorecard

Prof. B. R. Chahar

Organizing Chairman, GATE 2020 (on behalf of NCB - GATE, for MHRD)



6e6707d9468f37985e806aac3207c0b5

Qualifying in GATE 2020 does not guarantee either an admission to a post-graduate programme or a scholarship/assistantship. Admitting institutes may conduct further tests or interviews for final selection.

In the GATE 2020, the qualifying marks for a general category candidate in each paper is  $\mu + \sigma$  or 25 marks (out of 100), whichever is greater, where  $\mu$  is the mean and  $\sigma$  is the standard deviation of marks of all the candidates who appeared in the paper. The qualifying marks for OBC(NCL) and SC/ST/PwD candidates are 90% and two-third of a general category candidate in the paper respectively.

The GATE 2020 score was calculated using the formula

$$GATE Score = S_q + \left(S_t - S_q\right) \frac{\left(M - M_q\right)}{\left(\overline{M}_t - M_q\right)}$$

where

M is marks (out of 100) obtained by the candidate in the paper

Mq is the qualifying marks for general category candidate in the paper

 $\overline{M}_r$  is the mean of marks of top 0.1% or top 10 (whichever is greater) of the candidates who appeared in the paper (in case of multi-session papers including all sessions)

 $S_q = 350$ , is the score assigned to  $M_q$ 

 $S_t = 900$ , is the score assigned to  $\overline{M}_t$ 

In multi-session (Civil Engineering and Mechanical Engineering) papers, the normalized mark of  $f^{th}$  candidate in the  $l^{th}$  session  $\hat{M}_{ll}$  was computed using the formula

$$\widehat{M}_{ij} = \frac{\overline{M}_t^g - M_q^g}{\overline{M}_{ti} - M_{iq}} (M_{ij} - M_{iq}) + M_q^g$$

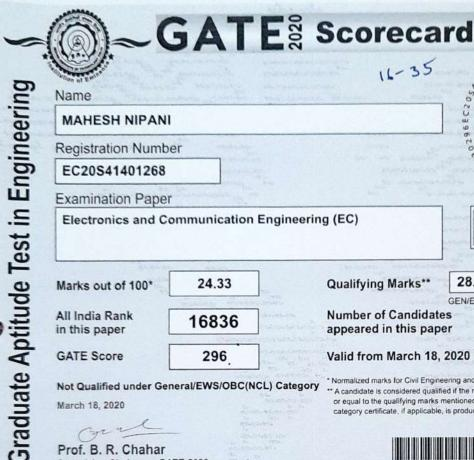
 $M_{II}$  is the actual marks obtained by the  $f^{th}$  candidate in  $t^{th}$  session

 $\overline{M}_{t}^{g}$  is the average marks of the top 0.1% of the candidates considering all sessions

 $M_n^g$  is the sum of mean and standard deviation marks of the candidates in the paper considering all sessions

 $\overline{M}_{tt}$  is the average marks of the top 0.1% of the candidates in the  $t^{th}$  session

 $M_{iq}$  is the sum of the mean marks and standard deviation of the  $i^{th}$  session



11-35

Name

MAHESH NIPANI

Registration Number

EC20S41401268

**Examination Paper** 

Electronics and Communication Engineering (EC)



(Candidate's Signature)

Marks out of 100\*

24.33

Qualifying Marks\*\*

25.9

19.2 SC/ST/PWD OBC (NCL)

All India Rank in this paper

16836

Number of Candidates appeared in this paper

83418

**GATE Score** 

296

Valid from March 18, 2020 to March 17, 2023


28.8

GEN/EWS

Not Qualified under General/EWS/OBC(NCL) Category

March 18, 2020

 Normalized marks for Civil Engineering and Mechanical Engineering Papers \*\* A candidate is considered qualified if the marks secured are greater than or equal to the qualifying marks mentioned for the category for which valid category certificate, if applicable, is produced along with this scorecard







Qualifying in GATE 2020 does not guarantee either an admission to a post-graduate programme or a scholarship/assistantship. Admitting institutes may conduct further tests or interviews for final selection.

In the GATE 2020, the qualifying marks for a general category candidate in each paper is  $\mu + \sigma$  or 25 marks (out of 100), whichever is greater, where µ is the mean and σ is the standard deviation of marks of all the candidates who appeared in the paper. The qualifying marks for OBC(NCL) and SC/ST/PwD candidates are 90% and two-third of a general category candidate in the paper respectively.

The GATE 2020 score was calculated using the formula

GATE Score = 
$$S_q + (S_t - S_q) \frac{(M - M_q)}{(\overline{M}_t - M_q)}$$

where

M is marks (out of 100) obtained by the candidate in the paper

Ma is the qualifying marks for general category candidate in the paper

 $\overline{M}_i$  is the mean of marks of top 0.1% or top 10 (whichever is greater) of the candidates who appeared in the paper (in case of multi-session papers including all sessions)

 $S_q = 350$ , is the score assigned to  $M_q$ 

 $S_{i} = 900$ , is the score assigned to  $\overline{M}_{i}$ 

In multi-session (Civil Engineering and Mechanical Engineering) papers, the normalized mark of  $j^{th}$  candidate in the  $i^{th}$  session  $M_H$  was computed using the formula

$$\widehat{M}_{ij} = \frac{\overline{M}_t^g - M_q^g}{\overline{M}_{ti} - M_{to}} (M_{ij} - M_{iq}) + M_q^g$$

 $M_{tt}$  is the actual marks obtained by the  $j^{th}$  candidate in  $t^{th}$  session

 $\bar{\mathbf{M}}_{\bullet}^{g}$  is the average marks of the top 0.1% of the candidates considering all sessions

 $M_n^{\theta}$  is the sum of mean and standard deviation marks of the candidates in the paper considering all sessions

 $\bar{\mathbf{M}}_{ti}$  is the average marks of the top 0.1% of the candidates in the  $i^{th}$  session

 $M_{iq}$  is the sum of the mean marks and standard deviation of the  $i^{th}$  session

### **2019-20 GATE Ranks**

S.No	Name of the Student	Roll Number	GATE Rank
1.	Srikar Gullapalli	160116735052	560
2.	Yeleboina Venkata Lavanya	160116735084	1135
3.	J. Vinay Kumar	160115735304	1243
4.	Guda Susmitha	160116735020	2345
5.	Varun Proddaturi	160116735058	2592
6.	Srija Palakurthi	160116735141	2681
7.	Siva Krishna Bathina	160116735172	2681
8.	Vishwateja Tanugula	160116735109	3108
9.	Niharika Kummithi	160116735132	3306
10.	Md. Khalid Mudasssir	160116735036	3396
11.	Bharghav Rapolu	160116735025	4098



### GATE Scorecard

Graduate Aptitude Test in Engineering

Name

SRIKAR GULLAPALLI

Registration Number

EC20S41407448

**Examination Paper** 

Electronics and Communication Engineering (EC)



9 Soukar.

(Candidate's Signature)

Marks out of 100°

59.67

Qualifying Marks\*\*

28.8 GEN/EWS 25.9 OBC (NCL)

19.2 SC/ST/PwD

All India Rank in this paper

560

Number of Candidates appeared in this paper 83418

**GATE Score** 

726

Valid from March 18, 2020 to March 17, 2023

Qualified

March 18, 2020

Prof. B. R. Chahar

Organizing Chairman, GATE 2020 (on behalf of NCB - GATE, for MHRD)



6000ddb8a10d3a8130a053a533fa4054

Qualifying in GATE 2020 does not guarantee either an admission to a post-graduate programme or a scholarship/assistantship. Admitting institutes may conduct further tests or interviews for final selection.

In the GATE 2020, the qualifying marks for a general category candidate in each paper is  $\mu + \sigma$  or 25 marks (out of 100), whichever is greater, where  $\mu$  is the mean and  $\sigma$  is the standard deviation of marks of all the candidates who appeared in the paper. The qualifying marks for OBC(NCL) and SC/ST/PwD candidates are 90% and two-third of a general category candidate in the paper respectively.

The GATE 2020 score was calculated using the formula

$$GATE Score = S_q + \left(S_t - S_q\right) \frac{\left(M - M_q\right)}{\left(\overline{M}_t - M_q\right)}$$

where

M is marks (out of 100) obtained by the candidate in the paper

Ma is the qualifying marks for general category candidate in the paper

 $\overline{M}_t$  is the mean of marks of top 0.1% or top 10 (whichever is greater) of the candidates who appeared in the paper (in case of multi-session papers including all sessions)

 $S_q = 350$ , is the score assigned to  $M_q$ 

 $S_t = 900$ , is the score assigned to  $\overline{M}_t$ 

In multi-session (Civil Engineering and Mechanical Engineering) papers, the normalized mark of  $j^{th}$  candidate in the  $i^{th}$  session  $M_{ij}$  was computed using the formula

$$\widehat{M}_{ij} = \frac{\overline{M}_t^{\theta} - M_q^{\theta}}{\overline{M}_{ti} - M_{iq}} (M_{ij} - M_{iq}) + M_q^{\theta}$$

where

Mil is the actual marks obtained by the fth candidate in lth session

 $\overline{M}_{t}^{g}$  is the average marks of the top 0.1% of the candidates considering all sessions

 $M_q^g$  is the sum of mean and standard deviation marks of the candidates in the paper considering all sessions

 $\overline{M}_{tt}$  is the average marks of the top 0.1% of the candidates in the  $i^{th}$  session

 $M_{iq}$  is the sum of the mean marks and standard deviation of the  $l^{th}$  session

Normalized marks for Civil Engineering and Mechanical Engineering Papers
"A candidate is considered qualified if the marks secured are greater than
or equal to the qualifying marks mentioned for the category for which valid
category certificate, if applicable, is produced along with this scorecard

### GATE 2021 Scorecard GA

Graduate Aptitude Test in Engineering (GATE)

### YELEBOINA VENKATA LAVANYA

Parent's / Guardian's Name

### YELEBOINA VENKATANAGA NARSIMHA RAO

Registration Number

Date of Birth

EC21S41405208

04-Nov-1998

**Examination Paper** 

Electronics and Communication Engineering (EC)



(Candidate's Signature)

**GATE Score** 

607

Marks out of 100°

43

Qualifying Marks\*\*

22.5

16.6

25.0

EWS/OBC (NCL)

General

19" March 2021 Prof. Deepankar Choudhury Organising Chairperson, GATE 2021 (on behalf of NCB - GATE, for MoE)



ecc02c892c11571de7156b8e1f29c8dc

Number of Candidates Appeared in this paper

All India Rank in this paper

1135

80629

### Valid up to 31" March 2024

- Normalized marks for Civil Engineering (CE), Computer Science and Information Technology (CS) and Mechanical Engineering (ME) Papers.
- "A candidate is considered qualified if the marks secured are greater than or equal to the qualifying marks mentioned for the category for which valid category certificate, if applicable, is produced along with this scorecard.



### GATE 2021 Scorecard G

Graduate Aptitude Test in Engineering (GATE)

Name

J VINAY KUMAR

Parent's / Guardian's Name

J RUKMINI

Registration Number

EC21S41404872

Examination Paper

Electronics and Communication Engineering (EC)



(Candidate's Signature)

80629

1243

Performance

Candidate's Details

**GATE Score** 

598

Marks out of 100°

Qualifying Marks\*\*

42.33

25.0 22.5 16.6

Date of Birth

08-May-1998

General

EWS/OBC (NCL) SC/ST/PwD

Valid up to 31st March 2024

 Normalized marks for Civil Engineering (CE), Computer Science and Information Technology (CS) and Mechanical Engineering (ME) Papers.

**Number of Candidates** 

Appeared in this paper All India Rank in this

paper

\*\* A candidate is considered qualified if the marks secured are greater than or equal to the qualifying marks mentioned for the category for which valid category certificate, if applicable, is produced along with this scorecard.

Prof. Deepankar Choudhury Organising Chairperson, GATE 2021 (on behalf of NCB - GATE, for MoE)



d1753c04cab11e59d43dad8327ad2ac

The GATE 2021 score is calculated using the formula

GATE Score =  $S_q + (S_t - S_q) \frac{(M - M_q)}{(\overline{M}_t - M_q)}$ 

where,

M is the marks obtained by the candidate in the paper, mentioned on this GATE 2021 scorecard

M\_is the qualifying marks for general category candidate in the paper

M, is the mean of marks of top 0.1% or top 10 (whichever is larger) of the candidates who appeared in the paper (in case of multi-session papers including all sessions)

S = 350, is the score assigned to M.

 $S_i = 900$ , is the score assigned to  $\overline{M}_i$ 

In the GATE 2021 score formula,  $M_e$  is 25 marks (out of 100) or  $\mu + \sigma$ , whichever is greater. Here  $\mu$  is the mean and  $\sigma$  is the standard deviation of marks of all the candidates who appeared in the paper.

Qualifying in GATE 2021 does not guarantee either an admission to a post-graduate program or a scholarship/assistantship. Admitting institutes may conduct further tests and interviews for final selection.

Codes for XE and XL Paper Sections (compulsory section and any other two sections) XL: Life Sciences

XE: Engineering Sciences

A - Engineering Mathematics (compulsory)

P - Chemistry (compulsory)

B - Fluid Mechanics

Q - Biochemistry

C - Materials Science

R - Botany

D - Solid Mechanics

S - Microbiology

E - Thermodynamics

T - Zoology

F - Polymer Science and Engineering

U - Food Technology

G - Food Technology

H - Atmospheric and Oceanic Sciences

Graduate Aptitude Test in Engineering (GATE) 2021 was organized by Indian Institute of Technology Bombay on behalf of the National Coordination Board (NCB) - GATE for the Department of Higher Education, Ministry of Education (MoE), Government of India.



### GATE 2021 Scorecard GA

Graduate Aptitude Test in Engineering (GATE)



Name

Candidate's Details

SUSMITHA GUDA

Parent's / Guardian's Name

**GUDA SREEDHAR** 

Registration Number

Date of Birth


FC21S41407124

21-Oct-1999

**Examination Paper** 

Electronics and Communication Engineering (EC)





Performance

**GATE Score** 

517

Marks out of 100\*

36.67

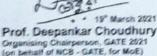
Qualifying Marks\*\* 25.0 22.5

16.6

General

EWS/OBC (NCL) SC/ST/PwD

19" March 2021





0192daed5211b4911085a893707e428c

**Number of Candidates** Appeared in this paper

All India Rank in this paper

80629

2345

### Valid up to 31" March 2024

- \* Normalized marks for Civil Engineering (CE), Computer Science and Information Technology (CS) and Mechanical Engineering (ME) Papers.
- " A candidate is considered qualified if the marks secured are greater than or equal to the qualifying marks mentioned for the category for which valid category certificate, if applicable, is produced along with this scorecard.

The GATE 2021 score is calculated using the formula

GATE Score =  $S_q + (S_t - S_q) \frac{(M - M_q)}{(\overline{M}_t - M_a)}$ 

where,

M is the marks obtained by the candidate in the paper, mentioned on this GATE 2021 scorecard

M, is the qualifying marks for general category candidate in the paper

M, is the mean of marks of top 0.1% or top 10 (whichever is larger) of the candidates who appeared in the paper (in case of multi-session papers including all sessions)

S = 350, is the score assigned to M,

S, = 900, is the score assigned to M,

In the GATE 2021 score formula,  $\mathbf{M}_{u}$  is 25 marks (out of 100) or  $\mu + \sigma$ , whichever is greater. Here  $\mu$  is the mean and  $\sigma$  is the standard deviation of marks of all the candidates who appeared in the paper.

Qualifying in GATE 2021 does not guarantee either an admission to a post-graduate program or a scholarship/assistantship. Admitting institutes may conduct further tests and interviews for final selection.

Codes for XE and XL Paper Sections (compulsory section and any other two sections)

XE: Engineering Sciences

A - Engineering Mathematics (compulsory)

B - Fluid Mechanics

C - Materials Science

D - Solid Mechanics E - Thermodynamics

F - Polymer Science and Engineering

G - Food Technology

H - Atmospheric and Oceanic Sciences

XL: Life Sciences

P - Chemistry (compulsory)

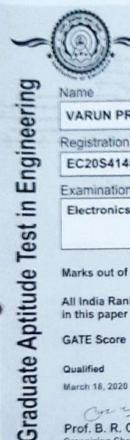
Q - Biochemistry R - Botany

S - Microbiology

T - Zoology

U - Food Technology

Graduate Aptitude Test in Engineering (GATE) 2021 was organized by Indian Institute of Technology Bombay on behalf of the National Coordination Board (NCB) - GATE for the Department of Higher Education, Ministry of Education (MoE), Government of India.



### GATE Scorecard

Name

VARUN PRODDATURI


Registration Number

EC20S41407470

**Examination Paper** 

Electronics and Communication Engineering (EC)





(Candidate's Signature)

Marks out of 100°

47

Qualifying Marks"

28.8 GEN/EWS 25.9

19.2 SC/ST/PWD

All India Rank in this paper

2592

**Number of Candidates** appeared in this paper OBC (NCL) 83418

**GATE Score** 

571

Valid from March 18, 2020 to March 17, 2023

Qualified

March 18, 2020

Normalized marks for Civil Engineering and Mechanical Engineering Papers

A candidate is considered qualified if the marks secured are greater than or equal to the qualifying marks mentioned for the category for which valid category certificate, if applicable, is produced along with this scorecard

Prof. B. R. Chahar

Organizing Chairman, GATE 2020 (on behalf of NCB - GATE, for MHRD)



74225274611bc04bc80063437abd600d

Qualifying in GATE 2020 does not guarantee either an admission to a post-graduate programme or a scholarship/assistantship. Admitting institutes may conduct further tests or interviews for final selection.

In the GATE 2020, the qualifying marks for a general category candidate in each paper is  $\mu + \sigma$  or 25 marks (out of 100), whichever is greater, where µ is the mean and o is the standard deviation of marks of all the candidates who appeared in the paper. The qualifying marks for OBC(NCL) and SC/ST/PwD candidates are 90% and two-third of a general category candidate in the paper respectively.

The GATE 2020 score was calculated using the formula

GATE Score = 
$$S_q + (S_t - S_q) \frac{(M - M_q)}{(\overline{M}_t - M_q)}$$

where

M is marks (out of 100) obtained by the candidate in the paper

 $M_q$  is the qualifying marks for general category candidate in the paper

M, is the mean of marks of top 0.1% or top 10 (whichever is greater) of the candidates who appeared in the paper (in case of multi-session papers including all sessions)

 $S_q = 350$ , is the score assigned to  $M_q$ 

 $S_t = 900$ , is the score assigned to  $M_t$ 

In multi-session (Civil Engineering and Mechanical Engineering) papers, the normalized mark of fth candidate in the Ith session Mij was computed using the formula

$$\bar{M}_{ij} = \frac{\bar{M}_t^\theta - M_q^\theta}{\bar{M}_{ti} - M_{tq}} (M_{ij} - M_{tq}) + M_q^\theta$$

 $M_{II}$  is the actual marks obtained by the  $f^{th}$  candidate in  $l^{th}$  session

 $\mathbf{M}_{\bullet}^{B}$  is the average marks of the top 0.1% of the candidates considering all sessions

 $M_n^g$  is the sum of mean and standard deviation marks of the candidates in the paper considering all sessions

 $\overline{M}_{tt}$  is the average marks of the top 0.1% of the candidates in the  $t^{th}$  session

 $M_{ig}$  is the sum of the mean marks and standard deviation of the  $t^{th}$  session

### GATES Scorecard

16-14


Name SRIJA PALAKURTHI

Registration Number EC20S41410294

Examination Paper

Electronics and Communication Engineering (EC)





Marks out of 100\*

46.67

Qualifying Marks\*\*

25.9 OBC (NCL)

19.2 SC/ST/PwD

All India Rank in this paper

2681

**Number of Candidates** appeared in this paper

83418

**GATE Score** 

567

Valid from March 18, 2020 to March 17, 2023

Qualified

March 18, 2020

Normalized marks for Civil Engineering and Mechanical Engineering Papers

28.8

GEN/EWS

A candidate is considered qualified if the marks secured are greater than or equal to the qualifying marks mentioned for the category for which valid category certificate, if applicable, is produced along with this scorecard

Prof. B. R. Chahar

Organizing Chairman, GATE 2020 (on behalf of NCB - GATE, for MHRD)



Qualifying in GATE 2020 does not guarantee either an admission to a post-graduate programme or a scholarship/assistantship. Admitting institutes may conduct further tests or interviews for final selection.

In the GATE 2020, the qualifying marks for a general category candidate in each paper is  $\mu + \sigma$  or 25 marks (out of 100), whichever is greater, where  $\mu$  is the mean and  $\sigma$  is the standard deviation of marks of all the candidates who appeared in the paper. The qualifying marks for OBC(NCL) and SC/ST/PwD candidates are 90% and two-third of a general category candidate in the paper respectively.

The GATE 2020 score was calculated using the formula

GATE Score =  $S_q + (S_t - S_q) \frac{(M - M_q)}{(\overline{M}_t - M_q)}$ 

M is marks (out of 100) obtained by the candidate in the paper

 $M_{\alpha}$  is the qualifying marks for general category candidate in the paper

 $\overline{M}_i$  is the mean of marks of top 0.1% or top 10 (whichever is greater) of the candidates who appeared in the paper (in case of multi-session papers including all sessions)

 $S_q = 350$ , is the score assigned to  $M_q$ 

 $S_t = 900$ , is the score assigned to  $\bar{M}_t$ 

In multi-session (Civil Engineering and Mechanical Engineering) papers, the normalized mark of  $j^{th}$  candidate in the  $i^{th}$  session  $\hat{M}_{ij}$  was computed using the formula

$$\widehat{M}_{ij} = \frac{\overline{M}_t^g - M_q^g}{\overline{M}_{ti} - M_{iq}} (M_{ij} - M_{iq}) + M_q^g$$


 $M_{ij}$  is the actual marks obtained by the  $j^{th}$  candidate in  $i^{th}$  session

 $\bar{M}_{t}^{g}$  is the average marks of the top 0.1% of the candidates considering all sessions

 $\mathbf{M}_{o}^{g}$  is the sum of mean and standard deviation marks of the candidates in the paper considering all sessions

 $\overline{M}_{ti}$  is the average marks of the top 0.1% of the candidates in the  $i^{th}$  session

 $M_{iq}$  is the sum of the mean marks and standard deviation of the  $i^{th}$  session



GATES Scorecard

Name

SIVA KRISHNA BATHINA

Registration Number

EC20S41403042

Examination Paper

Electronics and Communication Engineering (EC)



B-siva Krishna

(Candidate's Signature)

Marks out of 100\*

46.67

Qualifying Marks\*\*

28.8

25.9

19.2

All India Rank in this paper

2681

**Number of Candidates** appeared in this paper

SC/ST/PwD OBC (NCL) 83418

**GATE Score** 

567

Valid from March 18, 2020 to March 17, 2023

Qualified

March 18, 2020

Normalized marks for Civil Engineering and Mechanical Engineering Papers

A candidate is considered qualified if the marks secured are greater than or equal to the qualifying marks mentioned for the category for which valid category certificate, if applicable, is produced along with this scorecard

Prof. B. R. Chahar

Organizing Chairman, GATE 2020 (on behalf of NCB - GATE, for MHRD)



Qualifying in GATE 2020 does not guarantee either an admission to a post-graduate programme or a scholarship/assistantship. Admitting institutes may conduct further tests or interviews for final selection.

In the GATE 2020, the qualifying marks for a general category candidate in each paper is  $\mu + \sigma$  or 25 marks (out of 100), whichever is greater, where  $\mu$  is the mean and  $\sigma$  is the standard deviation of marks of all the candidates who appeared in the paper. The qualifying marks for OBC(NCL) and SC/ST/PwD candidates are 90% and two-third of a general category candidate in the paper respectively.

The GATE 2020 score was calculated using the formula

GATE Score = 
$$S_q + (S_t - S_q) \frac{(M - M_q)}{(\overline{M}_t - M_q)}$$

where

M is marks (out of 100) obtained by the candidate in the paper

Ma is the qualifying marks for general category candidate in the paper

 $\overline{M}_t$  is the mean of marks of top 0.1% or top 10 (whichever is greater) of the candidates who appeared in the paper (in case of multi-session papers including all sessions)

 $S_q = 350$ , is the score assigned to  $M_q$ 

 $S_t = 900$ , is the score assigned to  $M_t$ 

In multi-session (Civil Engineering and Mechanical Engineering) papers, the normalized mark of Jth candidate in the Ith session Mil was computed using the formula

$$\widehat{M}_{ij} = \frac{\overline{M}_t^g - M_q^g}{\overline{M}_{ti} - M_{iq}} (M_{ij} - M_{iq}) + M_q^g$$

 $M_{ij}$  is the actual marks obtained by the  $j^{th}$  candidate in  $i^{th}$  session

 $\overline{M}_{t}^{g}$  is the average marks of the top 0.1% of the candidates considering all sessions

 $M_q^g$  is the sum of mean and standard deviation marks of the candidates in the paper considering all sessions

 $\overline{M}_{ti}$  is the average marks of the top 0.1% of the candidates in the  $i^{th}$  session

M<sub>1q</sub> is the sum of the mean marks and standard deviation of the lth session

### **GATE 2020 Result**

### Name

SAI **VISHWATEJA TANUGULA** 

Registration

Number

EC20S41402880


Gender

Male

**Examination Paper** 

**Electronics and** Communication **Engineering (EC)** 

Sections:



All India Marks out 45.00 3108 Rank in of 100# this paper Qualifying Marks##


GATE

Score

547

19.2 SC/ST/PwD

Genero EWS (NCL)



### GATE Scorecard

Name

### NIHARIKA KUMMITHI

Registration Number

EC20S41401190

Examination Paper

Electronics and Communication Engineering (EC)





(Candidate's Signature)

Marks out of 100°

44.33

Qualifying Marks\*\*

28.8

25.9

19.2

All India Rank in this paper

3306

GEN/EWS **Number of Candidates** 

OBC (NCL) SC/ST/PWD 83418

**GATE Score** 

539

appeared in this paper

Qualified

March 18, 2020

Valid from March 18, 2020 to March 17, 2023

Normalized marks for Civil Engineering and Mechanical Engineering Papers "A candidate is considered qualified if the marks secured are greater than or equal to the qualifying marks mentioned for the category for which valid category certificate. If applicable, is produced along with this scorecard

Prof. B. R. Chahar

Organizing Chairman, GATE 2020 (on behalf of NCB - GATE, for MHRD)



b44de619920f448c09b24ebf13b93800

Qualifying in GATE 2020 does not guarantee either an admission to a post-graduate programme or a scholarship/assistantship. Admitting institutes may conduct further tests or interviews for final selection.

In the GATE 2020, the qualifying marks for a general category candidate in each paper is  $\mu + \sigma$  or 25 marks (out of 100), whichever is greater, where μ is the mean and σ is the standard deviation of marks of all the candidates who appeared in the paper. The qualifying marks for OBC(NCL) and SC/ST/PwD candidates are 90% and two-third of a general category candidate in the paper respectively.

The GATE 2020 score was calculated using the formula

GATE Score = 
$$S_q + (S_t - S_q) \frac{(M - M_q)}{(\overline{M}_t - M_q)}$$

M is marks (out of 100) obtained by the candidate in the paper

Ma is the qualifying marks for general category candidate in the paper

M<sub>t</sub> is the mean of marks of top 0.1% or top 10 (whichever is greater) of the candidates who appeared in the paper (in case of multi-session papers including all sessions)

 $S_a = 350$ , is the score assigned to  $M_q$ 

 $S_t = 900$ , is the score assigned to  $M_t$ 

In multi-session (Civil Engineering and Mechanical Engineering) papers, the normalized mark of fth candidate in the lth session Mit was computed using the formula

$$\widehat{M}_{ij} = \frac{\overline{M}_t^g - M_q^g}{\overline{M}_{il} - M_{iq}} (M_{ij} - M_{iq}) + M_q^g$$


Mil is the actual marks obtained by the fth candidate in tth session

 $\overline{M}_{i}^{g}$  is the average marks of the top 0.1% of the candidates considering all sessions

 $M_0^g$  is the sum of mean and standard deviation marks of the candidates in the paper considering all sessions

 $\overline{M}_{tl}$  is the average marks of the top 0.1% of the candidates in the  $l^{th}$  session

Mia is the sum of the mean marks and standard deviation of the 1th session



### GATE Scorecard

Name

MD KHALID MUDASSIR

Registration Number

EC20S41406899

**Examination Paper** 

Electronics and Communication Engineering (EC)



(Candidate's Signature)

Marks out of 100\*

44

Qualifying Marks\*\*

28.8 GEN/EWS 25.9

19.2 SC/ST/PwD

All India Rank in this paper

3396

Number of Candidates appeared in this paper 83418

**GATE Score** 

535

Valid from March 18, 2020 to March 17, 2023

\* Normalized marks for Civil Engineering and Mechanical Engineering Papers Qualified A candidate is considered qualified if the marks secured are greater than or equal to the qualifying marks mentioned for the category for which valid March 18, 2020 category certificate, if applicable, is produced along with this scorecard

Prof. B. R. Chahar Organizing Chairman, GATE 2020 (on behalf of NCB - GATE, for MHRD)



Qualifying in GATE 2020 does not guarantee either an admission to a post-graduate programme or a scholarship/assistantship. Admitting institutes may conduct further tests or interviews for final selection.

In the GATE 2020, the qualifying marks for a general category candidate in each paper is  $\mu + \sigma$  or 25 marks (out of 100), whichever is greater, where  $\mu$  is the mean and  $\sigma$  is the standard deviation of marks of all the candidates who appeared in the paper. The qualifying marks for OBC(NCL) and SC/ST/PwD candidates are 90% and two-third of a general category candidate in the paper respectively.

The GATE 2020 score was calculated using the formula

GATE Score =  $S_q + (S_t - S_q) \frac{(M - M_q)}{(\overline{M}_t - M_q)}$ 

where

M is marks (out of 100) obtained by the candidate in the paper

Ma is the qualifying marks for general category candidate in the paper

 $\overline{M}_t$  is the mean of marks of top 0.1% or top 10 (whichever is greater) of the candidates who appeared in the paper (in case of multi-session papers including all sessions)

 $S_q = 350$ , is the score assigned to  $M_q$ 

 $S_t = 900$ , is the score assigned to  $\overline{M}_t$ 

In multi-session (Civil Engineering and Mechanical Engineering) papers, the normalized mark of jth candidate in the ith session Mil was computed using the formula

$$\widehat{M}_{ij} = \frac{\overline{M}_i^g - M_q^g}{\overline{M}_{ii} - M_{iq}} (M_{ij} - M_{iq}) + M_q^g$$

 $M_{ij}$  is the actual marks obtained by the  $j^{th}$  candidate in  $i^{th}$  session

 $\bar{M}_{t}^{g}$  is the average marks of the top 0.1% of the candidates considering all sessions

 $M_{\alpha}^{\theta}$  is the sum of mean and standard deviation marks of the candidates in the paper considering all sessions

 $\overline{M}_{ti}$  is the average marks of the top 0.1% of the candidates in the  $i^{th}$  session

 $M_{10}$  is the sum of the mean marks and standard deviation of the  $i^{th}$  session

### **2019-20 GRE Score**

S.No	Name	Roll Number	GRE Score
1.	Pavan Preetham Yeturu	160116735159	326
2.	Rudrabhatla Rishi	160116735041	323
3.	K.Rishitha Reddy	160116735075	324
4.	Aishwarya	160116735001	323
5.	Likhita Yapamanu	160116735068	323
6.	Bhavana L	160116735005	321
7.	Harshini Sri Lalitha Palaparthi	160116735008	321
8.	Monigari Navaneeth	160116735155	320
9.	Manukonda Prudhvi	160116735162	319





Note: This report is not valid for transmission of scores to an institution.

### Pavan P Yeturu

Most Recent Test Date: September 6, 2019

Address: Aparna Hill Park Lakebreeze, F-1306, Hyderabad, Telangana, 500050 India

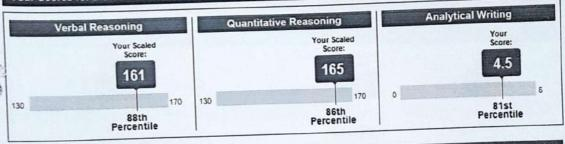
Registration Number: 5900857 Print Date: September 15, 2019

326

Email: pavanpy98@gmail.com Phone: 91-8790748844 Date of Birth: August 24, 1998 Social Security Number (Last Four Digits):

Gender: Male Intended Graduate Major: Undecided (0000)

### Your Scores for the General Test Taken on September 6, 2019



### **Your Test Score History**

### General Test Scores

General Test Scores	Markel Be	erbal Reasoning Quantitative Reasoning		Reasoning	Analytical Writing	
	SAME STATE OF THE SAME OF THE		Scaled Score	Percentile	Score	Percentile
Test Date	Scaled Score	Percentile	105 86 4.	4.5	81	
September 6, 2019	161	88	165	00		

### **Subject Test Scores**

You do not have reportable test scores at this time.

### Your Score Recipient(s)

Indergraduate		Department (Code)	Test Title	Test Date
Report Date	Institution (Code)	Copulation		
esignated Sco	ore Recipient(s)		Test Title	Test Date
			lest line	
and the second second second second	Score Recipient (Code)	Department (Code)		
Report Date	Score Recipient (Code)	FLECTRONICS	General Test	September 6, 2019

<sup>•</sup> Pending - Scores are being processed or are not yet reportable.





Note: This report is not valid for transmission of scores to an institution

Most Recent Test Date: December 28, 2020

Registration Number 8751961 Print Date: January 6, 2021

323

### RISHI RUDRABHATLA

Address: 17-118, BRAHMANA WADA, CHINNUR, TELANGANA, 504201 India

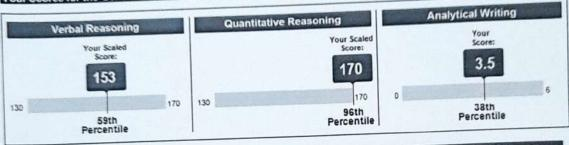
Email: rudrabhatlarishi@gmail.com Phone: 91-8919567921

Date of Birth: June 10, 1999 Social Security Number (Last Four Digits):

Gender, Male

Intended Graduate Major: Computer Science (0402)

### Your Scores for the General Test Taken on December 28, 2020



### Your Test Score History

### General Test Scores

General Test Scores			Quantitative	Reasoning	Analytical Writing	
	Verbal Re		Scaled Score	Percentile	Score	Percentile
Test Date	Scaled Score	Percentile	100000000000000000000000000000000000000		3.5	38
December 28, 2020	153	59	170	96		55
	153	59	150	36	4.0	
November 19, 2020		32	153	48	4.0	55
January 14, 2020	147	32				

### Subject Test Scores

6

You do not have reportable test scores at this time.

### Your Score Recipient(s)

Undergraduate I	nstitution	10-13	Test Title	Test Date
Report Date	Institution (Code)	Department (Code)	rest ride	





Note: This report is not valid for transmission of scores to an institution.

### RISHI RUDRABHATLA

Most Recent Test Date: December 28, 2020

Address: 17-118, BRAHMANA WADA, CHINNUR, TELANGANA, 504201 Hidla

Registration Number: 8751961 Print Date: January 6, 2021

323

Email: rudrabhatlarishi@gmail.com

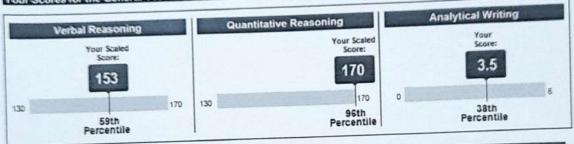
Phone: 91-8919567921 Date of Birth: June 10, 1999

Social Security Number (Last Four Digits):

Gender, Male

Intended Graduate Major: Computer Science (0402)

### Your Scores for the General Test Taken on December 28, 2020



### Your Test Score History

### General Test Scores

		Quantitative Reasoning		Analytical Writing	
	and all a	Contract Con	Percentile	Score	Percentile
Scaled Score	Percentile		96	3.5	38
153	59	200000		3.17	55
153	59	150		1.00	55
147	32	153	48	4.0	99
	Scaled Score	153 59 153 59	Scaled Score         Percentile         Scaled Score           153         59         170           153         59         150           153         150         153	Scaled Score         Percentile         Scaled Score         Percentile           153         59         170         96           153         59         150         36           153         48	Verbal Reasoning         Cliantitative Reasoning           Scaled Score         Percentile         Scaled Score         Percentile         Score           153         59         170         96         3.5           153         59         150         36         4.0           153         48         4.0

### Subject Test Scores

You do not have reportable test scores at this time.

### Your Score Recipient(s)

Undergraduate	Institution		12 22 20 20 20	Test Date
Report Date	Institution (Code)	Department (Code)	Test Title	162f Date

16-175 C & cream org/error corresponds entrick/sowereport/IW.s2/917cP/seAuthorgw18D+Q1gOst\_VWsy\_llig1MXWs/Ost\_/ 323 TEST TAKER SCORE REPORT Most Recent Test Date: November 21, 2020 Rishitha Reddy K. Komatireddy Registration Number 8595156 Address: 2-10-2117 Dhagyanaga, Karimnagar, Telangana, 505001 Beka Email: komateestymbiba@ymal.com Phone: 51-7660004706 Date of Barth, May 17, 1909 Social Security Number (Last Four Digits): ded Graduate Major: Computer Programming (0401) Your Scores for the General Test Taken on November 27, 2020 **Analytical Writing** Your Scaled Score: Your Scaled Score: 4.0 166 157 176 130 55th Percentile 87th Percentile Your Test Score History General Test Scores Percentile Scaled Score Scaled Score Test Date 55 4.0 15 160 75 157 TE ATTER 27 2020



Note: This report is not valid for transmission of scores to an institution.

### AISHWARYA KANAPARTHI

Most Recent Test Date: December 30, 2020

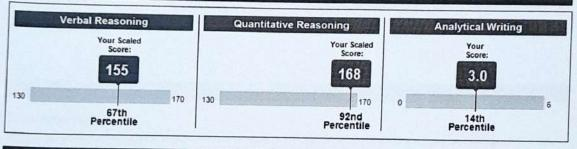
Address: 1-2-382/D/A, Domalguda Gaganmahal road, Hyderabad, 500029 India

Registration Number: 8721473 Print Date: March 7, 2021

Email: aishwarya.kanaparthi@gmail.com Phone: 91-7674842938

Date of Birth: July 10, 1997 Social Security Number (Last Four Digits): Gender: Female Intended Graduate Major: Undecided (0000)

### Your Scores for the General Test Taken on December 30, 2020



### Your Test Score History

### **General Test Scores**

	Verbal Re	asoning	Quantitative Reasoning		Analytical Writing	
Test Date	Scaled Score	Percentile	Scaled Score	Percentile	Score	Percentile
December 30, 2020	155	67	168	02	2.0	14
December 30, 2020	155	67	168	92	3.0	

### **Subject Test Scores**

You do not have reportable test scores at this time.

### Your Score Recipient(s)

Report Date	Institution (Code)	Department (Code)	Test Title	Test Date



Note: This report is not valid for transmission of scores to an institution.

### AISHWARYA KANAPARTHI

Most Recent Test Date: December 30, 2020

Date of Birth: July 10, 1997

Registration Number: 8721473 Print Date: March 7, 2021

### Designated Score Recipient(s)

Report Date	Score Recipient (Code)	Department (Code)	Test Title	Test Date
January 8, 2021	Texas A-M University EngineeringCAS (4119)		General Test	December 30, 2020
January 8, 2021	U MINNESOTA CARLSON MBA PRGMS (8387)		General Test	December 30, 2020
January 8, 2021	UNIV CONNECTICUT (3915)		General Test	December 30, 2020

### About Your GRE® Score Report

### Score Reporting Policies

With the ScoreSelect® option, you can decide which test scores to send to the institutions you designate. There are three options to choose from:

- Most Recent option Send your scores from your most recent test administration
- All option Send your scores from all administrations in the last five years
- Any option Send your scores from one OR as many test administrations in the last five years (this option is not available on test day when you select up to four FREE score reports)

Scores for a test administration must be reported in their entirety. Institutions will receive score reports that show only the scores that you selected to send to them. There will be no special indication if you have taken additional GRE tests. See the GRE\* Information Bulletin for details. The policies and procedures explained in the Bulletin for the current testing year supersede previous policies and procedures in previous bulletins.

Scores will be sent to designated score recipients approximately 10-15 days after a computer-delivered test and 5 weeks after a paper-delivered test. If your scores are not available for any reason, you will see "Not Available" in Your Test Score History.

GRE test scores are reportable according to the following policies:

- For tests taken prior to July 1, 2016, scores are reportable for five (5) years following the testing year in which you tested (July 1 –
  June 30). For example, scores for a test taken on May 15, 2015, are reportable through June 30, 2020. GRE scores earned prior to
  August 2011 are no longer reportable.
- For tests taken on or after July 1, 2016, scores are reportable for five (5) years following your test date. For example, scores for a
  test taken on July 3, 2016, are reportable through July 2, 2021.

Note: Score recipients will only receive scores from test administrations that you have selected to send to them.

### Percentile Rank (% Below)

A percentile rank for a test score indicates the percentage of test takers who took that test and received a lower score. Regardless of when the reported scores were earned, the percentile ranks for General Test and Subject Test scores are based on the scores of all test takers who tested within the most recent three-year period.

Note: This report is not valid for transmission of scores to an institution

### AISHWARYA KANAPARTHI

Most Recent Test Date: December 30, 2020

Date of Birth: July 10, 1997

Registration Number: 8721473 Print Date: March 7, 2021

You can take the GRE® General Test once every 21 days, up to five times within any continuous rolling 12-month period (385 days). This applies even if you canceled your scores on a test taken previously. You can take the paper-delivered GRE General Test and GRE\* Subject Tests as often as they are offered.

Note: This policy will be enforced even if a violation is not immediately identified (e.g., inconsistent registration information) and test scores have been reported. In such cases, the invalid scores will be canceled and score recipients will be notified of the cancellation. Test fees will be forfeited.

For information about interpreting your scores, see Interpreting Your GRE Scores at www.ets.org/gre/understand

For detailed information about your performance on the Verbal Reasoning and Quantitative Reasoning sections of the computer-delivered GRE General Test, access the free GRE Diagnostic Service from your ETS account. This service includes a description of the types of questions you answered right and wrong, the difficulty level of each question, and the time spent on each question. This service is available approximately 15 days after your test administration and for six months following your test administration.

If you have any questions concerning your score report, email GRE Services at **gre-info@ets.org** or call 1-609-771-7670 or 1-866-473-4373 (toll free for test takers in the U.S., U.S. Territories and Canada) between 8 a.m. and 7:45 p.m. (New York Time).





Note: This report is not valid for transmission of scores to an institution.

### Likhita Yapamanu

Most Recent Test Date: April 14, 2021

Address: H.No:6-94/12/1,MIG-80,Phase-2, HudaColony, Chandanagar, Hyderabad, Telangana, 500050 India

Registration Number: 9204794

Email: likhitayapamanu@gmail.com Phone: 91-8142914080

Print Date: April 23, 2021

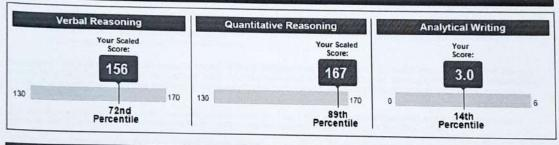
Date of Birth: January 25, 1999

323

Social Security Number (Last Four Digits): Gender: Female

Intended Graduate Major: Computer Science (0402)

### Your Scores for the General Test Taken on April 14, 2021



### **Your Test Score History**

### General Test Scores

Percentile
HATER CONSTRUCTION
14

<sup>·</sup> Canceled - Scores were canceled by you or by ETS.

### **Subject Test Scores**

You do not have reportable test scores at this time.

### Your Score Recipient(s)

Report Date	Institution (Code)	Department (Code)	Test Title	Test Date
Designated Sc	ore Recipient(s)			



Note: This report is not valid for transmission of acorse to an institution

### Likhita Yapamanu

Date of Birth: January 25, 1999

### Most Recent Test Date: April 14, 2021

Registration Number: 9204794 Print Date: April 23, 2021

### About Your GRE Score Report

### Score Reporting Policies

With the ScareSelect\* option, you can decide which test scores to send to the institutions you designate. There are three options to choose

- Most Repent option Send your scores from your most recent test administration
- All option Send your scores from all administrations in the last five years
- Any option Send your scores from one OR as many test administrations in the last five years (this option is not available on test

Scores for a test administration must be reported in their entirety. Institutions will receive score reports that show only the scores that you selected to send to them. There will be no special indication if you have taken additional GRE tests. See the GRE\* Information Bulletin for details. The policies and procedures explained in the Bulletin for the current testing year supersede previous policies and procedures in previous bulletins.

Scores will be sent to designated score recipients approximately 10-15 days after a computer-delivered test and 5 weeks after a paperdelivered test. If your scores are not available for any reason, you will see "Not Available" in Your Test Score History.

GRE test scores are reportable according to the following policies:

- For tests taken prior to July 1, 2016, scores are reportable for five (5) years following the testing year in which you tested (July 1 June 30). For example, scores for a test taken on May 15, 2015, are reportable through June 30, 2020. GRE scores earned prior to
- For tests taken on or after July 1, 2016, scores are reportable for five (5) years following your test date. For example, scores for a test taken on July 3, 2016, are reportable through July 2, 2021.

Note: Score recipients will only receive scores from test administrations that you have selected to send to them.

### Percentile Rank (% Below)

A percentile rank for a test score indicates the percentage of test takers who took that test and received a lower score. Regardless of when the reported scores were earned, the percentile ranks for General Test and Subject Test scores are based on the scores of all test takers who tested within the most recent three-year period.

### Retaking a GRE Test

You can take the GRE® General Test once every 21 days, up to five times within any continuous rolling 12-month period (365 days). This applies even if you canceled your scores on a test taken previously. You can take the paper-delivered GRE General Test and GRE® Subject

Note: This policy will be enforced even if a violation is not immediately identified (e.g., inconsistent registration information) and test scores have been reported. In such cases, the invalid scores will be canceled and score recipients will be notified of the cancellation. Test fees will

### For More Information

For information about interpreting your scores, see Interpreting Your GRE Scores at www.ets.org/gre/understand.

For detailed information about your performance on the Verbal Reasoning and Quantitative Reasoning sections of the computer-delivered GRE General Test, access the free GRE Diagnostic Service from your ETS account. This service includes a description of the types of questions you answered right and wrong, the difficulty level of each question, and the time spent on each question. This service is available approximately 15 days after your test administration and for six months following your test administration.

If you have any questions concerning your score report, email GRE Services at **gre-info@ets.org** or call 1-609-771-7670 or 1-866-473-4373 (toll free for test takers in the U.S., U.S. Territories and Canada) between 8 a.m. and 7:45 p.m. (New York Time).



Note: This report is not valid for transmission of scores to an institution.

### **Bhavana Lingampally**

Most Recent Test Date: December 15, 2020

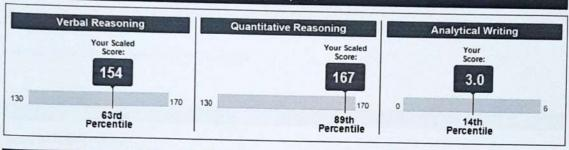
Address: Plot No.54, Samrat Colony , West Marredpally, Hyderabad, Telangana, 500026 India

Registration Number: 8681241 Print Date: December 23, 2020

321

Email: lbhavana454545@gmail.com Phone: 91-7382210444 Date of Birth: April 26, 1999 Social Security Number (Last Four Digits): Gender: Female Intended Graduate Major: Undecided (0000)

### Your Scores for the General Test Taken on December 15, 2020



### **Your Test Score History**

### **General Test Scores**

Test Date	Verbal Re	asoning	Quantitative Reasoning		Analytical Writing	
	Scaled Score	Percentile	Scaled Score	Percentile	Score	Percentile
December 15, 2020	154	63	167	90		
		0.0	107	89	3.0	14

### **Subject Test Scores**

You do not have reportable test scores at this time.

### Your Score Recipient(s)

Report Date Institution (Code) Department (Code)	Test Title	Test Date
--	------------	-----------



Note: This report is not valid for transmission of scores to an institution.

### **Bhavana Lingampally**

Date of Birth: April 26, 1999

Most Recent Test Date: December 15, 2020

Registration Number: 8681241 Print Date: December 23, 2020

### Designated Score Recipient(s)

Report Date	Score Recipient (Code)	Department (Code)	Test Title	Test Date
Pending	ILLINOIS INSTITUTE TECHNOLOGY (1318)	ANY DEPARTMENT NOT LISTED (5199)	General Test	December 15, 2020
Pending	San Diego State University (4682)	ANY DEPARTMENT NOT LISTED (5199)	General Test	December 15, 2020
Pending	San Jose State University (4687)	ANY DEPARTMENT NOT LISTED (5199)	General Test	December 15, 2020
Pending	UC Berkeley (4833)	ANY DEPARTMENT NOT LISTED (5199)	General Test	December 15, 2020

<sup>·</sup> Pending - Scores are being processed or are not yet reportable.

### About Your GRE® Score Report

### Score Reporting Policies

With the ScoreSelect\* option, you can decide which test scores to send to the institutions you designate. There are three options to choose from:

- . Most Recent option Send your scores from your most recent test administration
- . All option Send your scores from all administrations in the last five years
- Any option Send your scores from one OR as many test administrations in the last five years (this option is not available on test day when you select up to four FREE score reports)

Scores for a test administration must be reported in their entirety. Institutions will receive score reports that show only the scores that you selected to send to them. There will be no special indication if you have taken additional GRE tests. See the GRE® Information Bulletin for details. The policies and procedures explained in the Bulletin for the current testing year supersede previous policies and procedures in previous bulletins.

Scores will be sent to designated score recipients approximately 10-15 days after a computer-delivered test and 5 weeks after a paper-delivered test. If your scores are not available for any reason, you will see "Not Available" in Your Test Score History.

GRE test scores are reportable according to the following policies:

- For tests taken prior to July 1, 2016, scores are reportable for five (5) years following the testing year in which you tested (July 1 –
  June 30). For example, scores for a test taken on May 15, 2015, are reportable through June 30, 2020. GRE scores earned prior to
  August 2011 are no longer reportable.
- For tests taken on or after July 1, 2016, scores are reportable for five (5) years following your test date. For example, scores for a test taken on July 3, 2016, are reportable through July 2, 2021.

Note: Score recipients will only receive scores from test administrations that you have selected to send to them.

### Percentile Rank (% Below)

A percentile rank for a test score indicates the percentage of test takers who took that test and received a lower score. Regardless of when the reported scores were earned, the percentile ranks for General Test and Subject Test scores are based on the scores of all test takers who tested within the most recent three-year period.



Note: This report is not valid for transmission of scores to an institution.

### **Bhavana Lingampally**

Date of Birth: April 26, 1999

### Most Recent Test Date: December 15, 2020

Registration Number: 8681241 Print Date: December 23, 2020

You can take the GRE® General Test once every 21 days, up to five times within any continuous rolling 12-month period (365 days). This applies even if you canceled your scores on a test taken previously. You can take the paper-delivered GRE General Test and GRE\* Subject Tests as often as they are offered.

Note: This policy will be enforced even if a violation is not immediately identified (e.g., inconsistent registration information) and test scores have been reported. In such cases, the invalid scores will be canceled and score recipients will be notified of the cancellation. Test fees will be fortisted. be forfeited.

For information about interpreting your scores, see Interpreting Your GRE Scores at <a href="www.ets.org/gre/understand">www.ets.org/gre/understand</a>.

For detailed information about your performance on the Verbal Reasoning and Quantitative Reasoning sections of the computer-delivered GRE General Test, access the free GRE Diagnostic Service from your ETS account. This service includes a description of the types of great leading to the computer of the types of the service includes a description of the types of great leading to the computer of the types of of types of the types of types o questions you answered right and wrong, the difficulty level of each question, and the time spent on each question. This service is available approximately 15 days after your test administration and for six months following your test administration.

If you have any questions concerning your score report, email GRE Services at **gre-info@ets.org** or call 1-609-771-7670 or 1-866-473-4373 (toll free for test takers in the U.S., U.S. Territories and Canada) between 8 a.m. and 7:45 p.m. (New York Time).



Note: This report is not valid for transmission of scores to an institution.

### Harshini Sri Lalitha Palaparthi

Address: 2-6-485/54,55,Rd.No:3,, Eshwarpuri colony, Nagole, Hyderabad, IN-TG,

Email: harshinipalaparthi3@gmail.com

Phone: 91-8500746886

Date of Birth: January 3, 1999 Social Security Number (Last Four Digits):

Gender: Female

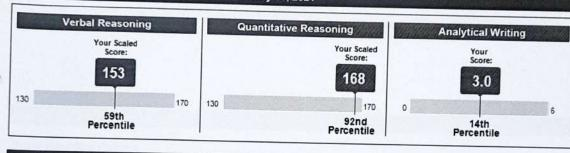
Intended Graduate Major: Computer Science (0402)

### Most Recent Test Date: January 31, 2021

Registration Number: 8877994 Print Date: June 18, 2021

321

### Your Scores for the General Test Taken on January 31, 2021



### Your Test Score History

### **General Test Scores**

Test Date	Verbal Re	easoning	ng Quantitative Reasoning			al Writing
	Scaled Score	Percentile	Scaled Score	Percentile	Score	Percentile
January 31, 2021	153	EO	400	10.20		rercentile
	155	59	168	92	3.0	14

### **Subject Test Scores**

You do not have reportable test scores at this time.

### Your Score Recipient(s)

Report Date	Institution (Code)	Department (Code)	Test Title	Test Date	*



Note: This report is not valid for transmission of scores to an institution.

Most Recent Test Date: January 31, 2021

### Harshini Sri Lalitha Palaparthi

Address: 2-6-485/54,55,Rd.No.3,, Eshwarpuri colony, Nagole, Hyderabad, IN-TG, 500068 India

Registration Number: 8877994 Print Date: June 18, 2021

321

Email: harshinipalaparthi3@gmail.com Phone: 91-8500746886

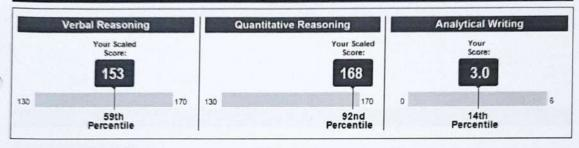
Date of Birth: January 3, 1999

Social Security Number (Last Four Digits):

Gender: Female

Intended Graduate Major: Computer Science (0402)

### Your Scores for the General Test Taken on January 31, 2021



### **Your Test Score History**

### General Test Scores

Test Date	Verbal Re	easoning	Quantitative Reasoning		Analytical Writing	
	Scaled Score	Percentile	Scaled Score	Percentile	Score	Percentile
January 31, 2021	153	59	168	92	3.0	14

### Subject Test Scores

You do not have reportable test scores at this time.

### Your Score Recipient(s)

Report Date	Institution (Code)	Department (Code)	Test Title	Test Date	
-------------	--------------------	-------------------	------------	-----------	--



Note: This report is not valid for transmission of scores to an inetitution

### Harshini Sri Lalitha Palaparthi

Most Recent Test Date: January 31, 2021

Date of Birth: January 3, 1999

Registration Number: 8877994 Print Date: June 18, 2021

### Designated Score Recipient(s)

Report Date	Score Recipient (Code)	Department (Code)	Test Title	Test Date
February 10, 2021	ARIZONA STATE UNIVERSITY (4007)	COMPUTER SCIENCE (0402)	General Test	January 31, 2021
February 10, 2021	NORTH CAROLINA ST U (5496)	COMPUTER SCIENCE (0402)	General Test	January 31, 2021
February 10, 2021	SUNY U BUFFALO (2925)	COMPUTER SCIENCE (0402)	General Test	January 31, 2021
February 10, 2021	Texas A&M University College Station (6003)	COMPUTER SCIENCE (0402)	General Test	January 31, 2021

### About Your GRE® Score Report

### Score Reporting Policies

With the ScoreSelect® option, you can decide which test scores to send to the institutions you designate. There are three options to choose from:

- Most Recent option Send your scores from your most recent test administration
- All option Send your scores from all administrations in the last five years
- Any option Send your scores from one OR as many test administrations in the last five years (this option is not available on test day when you select up to four FREE score reports)

Scores for a test administration must be reported in their entirety. Institutions will receive score reports that show only the scores that you selected to send to them. There will be no special indication if you have taken additional GRE tests. See the GRE\* Information Bulletin for details. The policies and procedures explained in the Bulletin for the current testing year supersede previous policies and procedures in

Scores will be sent to designated score recipients approximately 10-15 days after a computer-delivered test and 5 weeks after a paper-delivered test. If your scores are not available for any reason, you will see "Not Available" in Your Test Score History.

GRE test scores are reportable according to the following policies:

- For tests taken prior to July 1, 2016, scores are reportable for five (5) years following the testing year in which you tested (July 1 –
  June 30). For example, scores for a test taken on May 15, 2015, are reportable through June 30, 2020. GRE scores earned prior to
  August 2011 are no longer reportable.
- For tests taken on or after July 1, 2016, scores are reportable for five (5) years following your test date. For example, scores for a test taken on July 3, 2016, are reportable through July 2, 2021.

Note: Score recipients will only receive scores from test administrations that you have selected to send to them.

### Percentile Rank (% Below)

A percentile rank for a test score indicates the percentage of test takers who took that test and received a lower score. Regardless of when the reported scores were earned, the percentile ranks for General Test and Subject Test scores are based on the scores of all test takers who tested within the most recent three-year period.



Note: This report is not valid for transmission of scores to an institution

### Harshini Sri Lalitha Palaparthi

Date of Birth: January 3, 1999

Most Recent Test Date: January 31, 2021

Registration Number: 8877994 Print Date: June 18, 2021

### Retaking a GRE Test

You can take the GRE® General Test once every 21 days, up to five times within any continuous rolling 12-month period (365 days). This applies even if you canceled your scores on a test taken previously. You can take the paper-delivered GRE General Test and GRE® Subject Tests as often as they are offered.

Note: This policy will be enforced even if a violation is not immediately identified (e.g., inconsistent registration information) and test scores have been reported. In such cases, the invalid scores will be canceled and score recipients will be notified of the cancellation. Test fees will be forfeited.

### For More Information

For information about interpreting your scores, see Interpreting Your GRE Scores at www.ets.org/gre/understand .

For detailed information about your performance on the Verbal Reasoning and Quantitative Reasoning sections of the computer-delivered GRE General Test, access the free GRE Diagnostic Service from your ETS account. This service includes a description of the types of questions you answered right and wrong, the difficulty level of each question, and the time spent on each question. This service is available approximately 15 days after your test administration and for six months following your test administration.

If you have any questions concerning your score report, email GRE Services at gre-info@ets.org or call 1-609-771-7670 or 1-866-473-4373 (toll free for test takers in the U.S., U.S. Territories and Canada) between 8 a.m. and 7:45 p.m. (New York Time).



Note: This report is not valid for transmission of scores to an institution.

### Navaneeth Monigari

Most Recent Test Date: January 4, 2021

Address: 4-1-300/1/1, Afsur jung bagh, Vikarabad, 501101 India

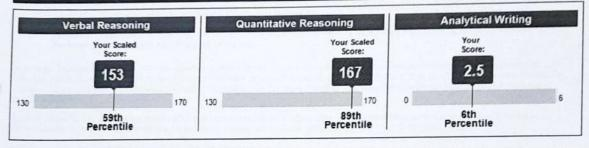
Registration Number: 8782400

Email: navaneeth@monigari.in Phone: 91-9696109999

Print Date: January 14, 2021

Date of Birth: May 21, 1999 Social Security Number (Last Four Digits): Gender: Male Intended Graduate Major: Undecided (0000)

### Your Scores for the General Test Taken on January 4, 2021



### **Your Test Score History**

### **General Test Scores**

Test Date	Verbal Reasoning		Quantitative Reasoning		Analytic	al Writing
	Scaled Score	Percentile	Scaled Score	Percentile	Score	Percentile
January 4, 2021	153	59	167	89	2.5	6

### Subject Test Scores

You do not have reportable test scores at this time.

### Your Score Recipient(s)

### **Undergraduate Institution**

Report Date	Institution (Code)	Department (Code)	Test Title	Test Date
January 13, 2021	EMLYON BUSINESS SCHOOL (0761)	INTERNATIONAL BUSINESS (4302)	General Test	January 4, 2021

### Designated Score Recipient(s)

Report Date	Score Recipient (Code)	Department (Code)	Test Title	Test Date
January 13, 2021	Kings College London (3463)	INTERNATIONAL BUSINESS (4302)	General Test	January 4, 2021



Note: This report is not valid for transmission of scores to an institution.

### Navaneeth Monigari

Most Recent Test Date: January 4, 2021

Date of Birth: May 21, 1999

Registration Number: 8782400 Print Date: January 14, 2021

### About Your GRE® Score Report

### Score Reporting Policies

With the ScoreSelect® option, you can decide which test scores to send to the institutions you designate. There are three options to choose from:

- Most Recent option Send your scores from your most recent test administration
- All option Send your scores from all administrations in the last five years
- Any option Send your scores from one OR as many test administrations in the last five years (this option is not available on test day when you select up to four FREE score reports)

Scores for a test administration must be reported in their entirety. Institutions will receive score reports that show only the scores that you selected to send to them. There will be no special indication if you have taken additional GRE tests. See the GRE® Information Bulletin for details. The policies and procedures explained in the Bulletin for the current testing year supersede previous policies and procedures in previous bulletins.

Scores will be sent to designated score recipients approximately 10-15 days after a computer-delivered test and 5 weeks after a paper-delivered test. If your scores are not available for any reason, you will see "Not Available" in Your Test Score History.

GRE test scores are reportable according to the following policies:

- For tests taken prior to July 1, 2016, scores are reportable for five (5) years following the testing year in which you tested (July 1 –
  June 30). For example, scores for a test taken on May 15, 2015, are reportable through June 30, 2020. GRE scores earned prior to
  August 2011 are no longer reportable.
- For tests taken on or after July 1, 2016, scores are reportable for five (5) years following your test date. For example, scores for a
  test taken on July 3, 2016, are reportable through July 2, 2021.

Note: Score recipients will only receive scores from test administrations that you have selected to send to them.

### Percentile Rank (% Below)

A percentile rank for a test score indicates the percentage of test takers who took that test and received a lower score. Regardless of when the reported scores were earned, the percentile ranks for General Test and Subject Test scores are based on the scores of all test takers who tested within the most recent three-year period.

### Retaking a GRE Test

You can take the *GRE*® General Test once every 21 days, up to five times within any continuous rolling 12-month period (365 days). This applies even if you canceled your scores on a test taken previously. You can take the paper-delivered GRE General Test and *GRE*® Subject

Note: This policy will be enforced even if a violation is not immediately identified (e.g., inconsistent registration information) and test scores have been reported. In such cases, the invalid scores will be canceled and score recipients will be notified of the cancellation. Test fees will

### For More Information

For information about interpreting your scores, see Interpreting Your GRE Scores at www.ets.org/gre/understand .

For detailed information about your performance on the Verbal Reasoning and Quantitative Reasoning sections of the computer-delivered GRE General Test, access the free GRE Diagnostic Service from your ETS account. This service includes a description of the types of questions you answered right and wrong, the difficulty level of each question, and the time spent on each question. This service is available approximately 15 days after your test administration and for six months following your test administration.

If you have any questions concerning your score report, email GRE Services at **gre-info@ets.org** or call 1-609-771-7670 or 1-866-473-4373 (toll free for test takers in the U.S., U.S. Territories and Canada) between 8 a.m. and 7:45 p.m. (New York Time).



Note: This report is not valid for transmission of scores to an institution.

Most Recent Test Date: December 11, 2020

### PRUDHVI MANUKONDA

Address: mustafa nagar,5-2-248/A/14/22, near bearaka church,khammam, khammam, telangana, 507001 India

Registration Number: 8634483

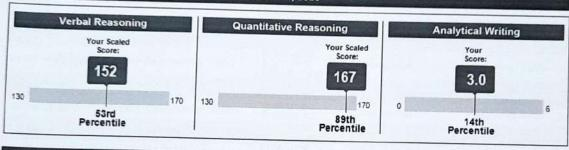
Print Date: January 25, 2021

Email: prudhvichoudary90@gmail.com Phone: 91-8897612588

Date of Birth: August 1, 1999 Social Security Number (Last Four Digits):

Gender: Male Intended Graduate Major: Computer Science (0402)

### Your Scores for the General Test Taken on December 11, 2020



### Your Test Score History

### General Test Scores

	Verbal Re	easoning	Quantitative	Reasoning	Analytic	al Writing
Test Date	Scaled Score	Percentile	Scaled Score	Percentile	Score	Percentile
December 11, 2020	152	53	167	89		
October 12, 2020	144	22			3.0	14
June 24, 2019			164	83	2.5	6
Julio 24, 2013	147	32	161	75	3.0	14

### **Subject Test Scores**

You do not have reportable test scores at this time.

### Your Score Recipient(s)

Report Date	Institution (Code)	Department (Code)	Test Title	Test Date
December 23, 2020	University of Central Florida (5233)	COMPUTER ENGINEERING (1201)	General Test	December 11, 2020
October 21, 2020	SANTA CLARA UNIVERSITY (4851)	COMPUTER SCIENCE (0402)	General Test	October 12, 2020



Note: This report is not valid for transmission of scores to an institution.

### PRUDHVI MANUKONDA

Most Recent Test Date: December 11, 2020

Date of Birth: August 1, 1999

Registration Number: 8634483 Print Date: January 25, 2021

### Designated Score Recipient(s)

Report Date	Score Recipient (Code)	Department (Code)	Test Title	Test Date
Pending	UNC CHARLOTTE (5105)	COMPUTER SCIENCE (0402)	General Test	December 11, 2020
January 22, 2021	SANTA CLARA UNIVERSITY (4851)	COMPUTER SCIENCE (0402)	General Test	December 11, 2020
January 20, 2021	San Jose State University (4687)	COMPUTER SOFTWARE ENGINEERING (1206)	General Test	December 11, 2020
January 8, 2021	ARIZONA STATE UNIVERSITY (4007)	COMPUTER SOFTWARE ENGINEERING (1206)	General Test	December 11, 2020
December 23, 2020	San Jose State University (4687)	COMPUTER SOFTWARE ENGINEERING (1206)	General Test	December 11, 2020
October 21, 2020	FLORIDA ATLANTIC UNIVERSITY (5229)	COMPUTER SCIENCE (0402)	General Test	October 12, 2020
October 21, 2020	San Diego State University (4682)	COMPUTER SCIENCE (0402)	General Test	October 12, 2020
October 21, 2020	SANTA CLARA UNIVERSITY (4851)	COMPUTER SCIENCE (0402)	General Test	October 12, 2020
October 21, 2020	UNIV DALLAS (6868)	COMPUTER SCIENCE (0402)	General Test	October 12, 2020
July 3, 2019	UNIVERSITY ARIZONA (4832)	COMPUTER SCIENCE (0402)	General Test	June 24, 2019

<sup>·</sup> Pending - Scores are being processed or are not yet reportable.

### About Your GRE® Score Report

### Score Reporting Policies

With the ScoreSelect® option, you can decide which test scores to send to the institutions you designate. There are three options to choose from:

- Most Recent option Send your scores from your most recent test administration
- · All option Send your scores from all administrations in the last five years
- Any option Send your scores from one OR as many test administrations in the last five years (this option is not available on test day when you select up to four FREE score reports)

Scores for a test administration must be reported in their entirety. Institutions will receive score reports that show only the scores that you selected to send to them. There will be no special indication if you have taken additional GRE tests. See the GRE® Information Bulletin for details. The policies and procedures explained in the Bulletin for the current testing year supersede previous policies and procedures in previous bulletins.

Scores will be sent to designated score recipients approximately 10-15 days after a computer-delivered test and 5 weeks after a paper-delivered test. If your scores are not available for any reason, you will see "Not Available" in Your Test Score History.

GRE test scores are reportable according to the following policies:



Manual think reports in this could be disconnected of an

### PRUDHVI MANUKONDA

Date of Birth August 1, 1000

### Most Recent Test Date: December 11, 2020

Countration Number 4614465 Print Class, Servicery 59, 5051

- For beats below prior to July 1, 2016, econes are reportable for fine (6) years following the teeling year in which you tented (July 1 -June 30). For example, accree for a feel taken on May 15, 2015, are reportable through June 30, 2020, GRE accree earned prior to August 2011 are no longer reportable.
- For tests baken on or other July 1, 2016, econes are reportable for tive (5) years following your test date. For mample, scores for a test taken on July 3, 2018, are reportable through July 2, 2001

Note: Score recipients will only receive accres from test administrations that you have selected to send to them.

A percentile rank for a test acore indicates the percentage of test takers who took that test and received a livear acore, Regardless of when the reported accres were earned, the percentile ranks for General Test and Subject Test scores are based on the scores of all test takens who tested within the most recent three year period.

You can take the GRZ\* General Test once every 21 days, up to five times within any continuous rolling 12-month period (365 days). This applies even if you canceled your scores on a test taken previously. You can take the paper-delivered GRE General Test and GRE\* Subject Tests as often as they are oftered.

Note: This policy will be enforced even if a violation is not immediately identified (e.g., inconsistent registration information) and test scores have been reported, in such cases, the invalid scores will be canceled and score recipients will be notified of the cancellation. Test fees will be torteited.

For information about interpreting your scores, see interpreting Your GRE Scores at www.ets.org/gre/understand

For detailed information about your performance on the Verbal Reasoning and Quantitative Reasoning sections of the computer-delivered GRE General Test, access the free GRE Diagnostic Service from your ETS account. This service includes a description of the types of questions you answered right and wrong, the difficulty level of each question, and the time spent on each question. This service is available approximately 15 days after your test administration and for six months following your test administration.

If you have any questions concerning your score report, email GRE Services at gre-info@ets.org or call 1-609-771-7676 or 1-866-473-4373 (toll free for test takers in the U.S., U.S. Territories and Canada) between 8 a.m. and 7:45 p.m. (New York Time).





Note: This report is not valid for transmission of scores to an institution.

Most Recent Test Date: June 20, 2021

### Nikhil Dugyala

Address: flat-102Ptot 66,67Srilaxmiorchid, deeptisrinagar,madinaguda, Hyderabad, IN-TG, 500049 India

Registration Number: 9482850 Print Date: July 13, 2021

Email: dogyalanikhil@gmail.com Phone: 91-8574093619 Date of Birth: May 20, 1999


Social Security Number (Last Four Digits):

Gender, Male

Intended Graduate Major: Computer Science (0402)

318

### Your Scores for the General Test Taken on June 20, 2021



### **Your Test Score History**

### General Test Scores

	Verbal Re	asoning	Quantitative Reasoning		Analytical Writing	
Test Date	Scaled Score	Percentile	Scaled Score	Percentile	Score	Percentile
June 20, 2021	156	72	162	76	3.0	13
October 22, 2020	146	28	160	70	3.0	13

### Subject Test Scores

You do not have reportable test scores at this time.

### Your Score Recipient(s)

Report Date	Institution (Code)	Department (Code)	Test Title	Test Date
June 30, 2021	ARIZONA STATE UNIV WEST (4165)	COMPUTER SCIENCE (0402)	General Test	June 20, 2021

### ES GRE

Chaitanya Krishna Pamidi

# TEST TAKER SCORE REPORT

Note: This report is not valid for transmission of scores to an institution.

# Most Recent Test Date: October 29, 2020

Address: 2B 404, Smr Vinay Acropolis, Whitefields, Kondapur, Hyderabad, Telangana, 500084 India

Email: pamidi.chaitanyakrishna@gmail.com Phone: 91-8464925075

Date of Birth: May 23, 1998

Social Security Number (Last Four Digits):


Gender: Male


Intended Graduate Major: Business Administration and Management (4201)

Registration Number: 8352217 Print Date: December 16, 2020



# Your Scores for the General Test Taken on October 29, 2020





## Your Test Score History

## **General Test Scores**

	Verbal Reasonin	easoning	Quantitative Rea	Reasoning	Analytic	nalytical Writing
Fest Date	Scaled Score	Percentile	Scaled Score	Percentile	Score	Percentile
October 29, 2020	151	20	166	87	3.5	38



Note: This report is not valid for transmission of scores to an institution.

### CHANDRA SAI KIRAN KAMMARI

Address: madhapur, borabanda, hyderabad, 500018 India

Email: CHANDUSAI4205@GMAIL.COM

Phone: 91-9849277838 Date of Birth: July 23, 1998

Social Security Number (Last Four Digits): Gender: Male

Intended Graduate Major: Undecided (0000)

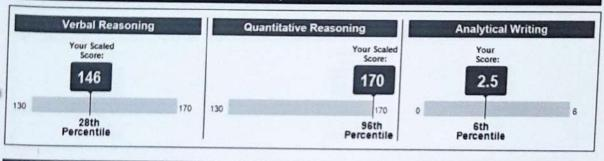
### Most Recent Test Date: February 27, 2021

Registration Number: 9026274

Print Date: March 7, 2021

316

### Your Scores for the General Test Taken on February 27, 2021



### **Your Test Score History**

### **General Test Scores**

Test Date	Verbal Re	easoning	Quantitative Reasoning Analytical Writing			
	Scaled Score	Percentile	Scaled Score	Percentile	Score	Percentile
February 27, 2021	146	28	170	96	2.5	6

### **Subject Test Scores**

You do not have reportable test scores at this time.

### Your Score Recipient(s)

Report Date	Institution (Code)	Department (Code)	Test Title	Test Date
Pending	University of North Carolina Greensboro (5913)	UNDECIDED (0000)	General Test	February 27, 2021



® GRE

### TEST TAKER SCORE REPORT

Note: This report is not valid for transmission of scores to an institution.

### Jahnavi Ramagiri

Address: 1-19-80/121/1, Vijayapuri colony, ECIL post, HYDERABAD, Telangana,

Email: jahnavi.ramagiri27@gmail.com Phone: 91-9100267189

Date of Birth: July 27, 1999 Social Security Number (Last Four Digits):

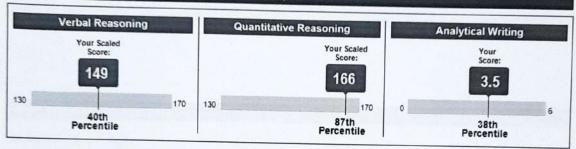
Gender: Female

Intended Graduate Major: Electronics Engineering (1204)

### Most Recent Test Date: October 16, 2019

Registration Number: 6314625 Print Date: June 15, 2021

# Your Scores for the General Test Taken on October 16, 2019



### Your Test Score History

### General Test Scores

Test Date	Verbal Reasoning		Quantitative Reasoning		Analytical Writing	
	Scaled Score	Percentile	Scaled Score	Percentile	Score	Percentile
October 16, 2019	149	40	100			rercentile
	145	40	166	87	3.5	38

### Subject Test Scores

You do not have reportable test scores at this time.

### Your Score Recipient(s)

Report Date	Institution (Code)	Department (Code)	Test Title	Test Date	



BOOK THE RESTRICT ON THE SECURE SERVICE AND ADDRESS.

Antimovi Dimmigiri

West County Taxy Date: Delicher 18, 5019

Thete of Bloth: Solv 97 1660.

Standard Standard excellent from Sales Asia is place

### Designated Score Recipient(a)

Report Date	Score Reciptors (Costs)	Share Historic (Codes)	fram fram	Tool (folk)
October 25 - 2016	AMERICAGE STRITE INSCRIBERTY \$8007		denotes fore	(Nebbar 18, 5919)
October 25, 2010	Cernigh Miles Drivers, (2076)		Service Year	D05664 18, 2018
Ortobar 21, 9311	Terms state converse, college desce-		Service Treat	Distribut 10, 2010
CHOOK-20, 2010	U CA Los Argelos (AUCT)		Service Tree	Oracour 10, 2019

### About Your GRE' Score Report

### Score Reporting Policies

With the SomeSelect\* option, you can decide which test across to send to the multiuficine you designate. There are three options to choose from

- Most Recent option Sensi your econes from your most recent less administration
- . All color. Servi your econer from all administrations in the last five years
- Any obtain. Sensi your econes from one OR as many less administrations in the last five years (this option is not available on last (day when you select up to four FREE score reports).

Scores for a test administration must be recorded in their embrally institutions will receive supports that show only the access that you selected to serior to them. Their will be not special indicates if you have used additional GHE tests. See the GHE\* information dicitation for details. The policies and procedures in previous bulletin.

Scores will be sent to designated according to the approximately 10-15 days after a computer-delivered test and 5 weeks after a paper-delivered test. If your according to a contract test if your according to a contract test in your according to a contract test in your according to the according

GRE test scores are reportable according to the following policies.

- For bests taken prior to July 1, 2016, accress are reportable for five (5) years following the leasing year in which you lested (July 1 June 30). For example, econes for a less taken on blay 15, 2015, are reportable through June 30, 2020, GRE scores earned prior to August 2011 are no longer reportable.
- For tests taken on a after July 1, 2016, access are reportable for five (5) years following your less date. For example, scores for a test taken on July 3, 2016, are reportable through July 2, 2021.

Note: Score recipients will unly receive accres from test administrations that you have selected to send to them.

### Percentile Rank (% Below)

A percentile rank for a test access indicates the percentage of test lawers who cost that less and received a cover occurs. Regardless of eitens the reported access were earned. the percentile ranks for General Test and Subject Test access are based on the access of all less lawers who beside within the most recent three-year percent.



Note: This report is not valid for transmission of scores to an institution.

Jahnavi Ramagiri

Date of Birth: July 27, 1999

Most Recent Test Date: October 16, 2019

Registration Number: 6314625 Print Date: June 15, 2021

### Retaking a GRE Test

You can take the GRE® General Test once every 21 days, up to five times within any continuous rolling 12-month period (365 days). This applies even if you canceled your scores on a test taken previously. You can take the paper-delivered GRE General Test and GRE\* Subject Tests as often as they are offered.

Note: This policy will be enforced even if a violation is not immediately identified (e.g., inconsistent registration information) and test scores have been reported. In such cases, the invalid scores will be canceled and score recipients will be notified of the cancellation. Test fees will be forfeited.

### For More Information

For information about interpreting your scores, see Interpreting Your GRE Scores at www.ets.org/gre/understand.

For detailed information about your performance on the Verbal Reasoning and Quantitative Reasoning sections of the computer-delivered GRE General Test, access the free GRE Diagnostic Service from your ETS account. This service includes a description of the types of questions you answered right and wrong, the difficulty level of each question, and the time spent on each question. This service is available approximately 15 days after your test administration and for six months following your test administration.

If you have any questions concerning your score report, email GRE Services at gre-info@ets.org or call 1-609-771-7670 or 1-866-473-4373 (toll free for test takers in the U.S., U.S. Territories and Canada) between 8 a.m. and 7:45 p.m. (New York Time).





Note: This report is not valid for transmission of scories to an institution.

### VARTIKA VARTIKA

Address: House No. 2-8-415, Shivams Pride, Risats Bazar, Macha Bolaram, Secunderabari, Tetangana, 500010 India

Email: varticapandey1000@gmsii com

Phone: 01-9980127895 Date of Birth: March 13, 1998

Social Security Number (Last Four Digita)

Gender Female

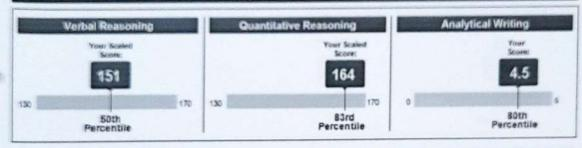
Intended Graduate Major: Undecided (0000)

## Most Recent Test Date: July 27, 2020

Registration Number: 7974123 Print Date: August 5, 2020

315

### Your Scores for the General Test Taken on July 27, 2020



### Your Test Score History

### General Test Scores

	Verbal Reasoning		Quantitative Reasoning		Analytical Writing	
Test Date	Scaled Score	Percentile	Scaled Score	Percentile	Score	Percentile
July 27, 2020	151	50	164	83	4.5	80

### Subject Test Scores

You do not have reportable test scores at this time.

### Your Score Recipient(s)

Department (Code) Test Title Test Date	
Report Date Institution (Code) Department (Code) Test Title Test Date	



Note: This report is not valid for transmission of scores to an institution.

### SRINIVAS TEJA BHATTAR

Address: H. NO: 2-1-349/2, ROAD NO: 5, SAI RAM NAGAR COLONY, NAGOLE, HYDERABAD, TELANGANA, 500068 India

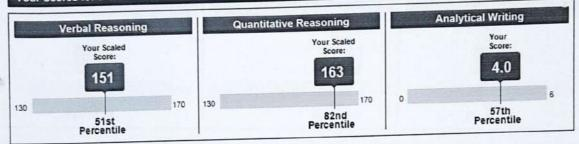
Email: tejabhattar@gmail.com Phone: 91-8519999300 Date of Birth: July 7, 1999

Social Security Number (Last Four Digits): Gender: Male Intended Graduate Major: Undecided (0000) Most Recent Test Date: July 5, 2019

Registration Number: 5606211 Print Date: November 19, 2019



# Your Scores for the General Test Taken on July 5, 2019



### Your Test Score History

### **General Test Scores**

General rest serves	Verbal Reasoning		Quantitative Reasoning		Analytical Writing	
		Percentile	Scaled Score	Percentile	Score	Percentile
Test Date	Scaled Score	reicentile		00	4.0	57
July 5, 2019	151	51	163	82	4.0	

### **Subject Test Scores**

You do not have reportable test scores at this time.

### Your Score Recipient(s)

Undergraduate i	nstitution		Total Title	Test Date
Report Date	Institution (Code)	Department (Code)	Test Title	103,000





### (ETS) GRE

### TEST TAKER SCORE REPORT

Note: This report is not valid for transmission of scores to an institution.

### MADHUMITHA CHINNARIGARI

Address: MIG-360, Balajinagar Colony, Kukatpally, Hyderabad, Telangana, 500072

Email: madhumitha.chinnarigari@gmail.com Phone: 91-9704675405

Date of Birth: November 13, 1998 Social Security Number (Last Four Digits):

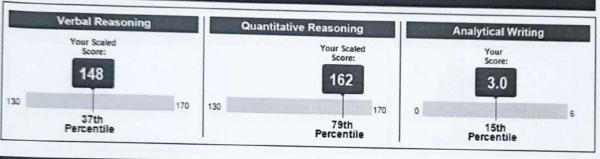
Gender: Female

Intended Graduate Major: Electronics Engineering (1204)

### Most Recent Test Date: October 11, 2019

Registration Number: 6249318 Print Date: December 11, 2019

# Your Scores for the General Test Taken on October 11, 2019



### Your Test Score History

### General Test Scores

Test Date	Verbal Reasoning		Quantitative Reasoning		Analytical Writing	
	Scaled Score	Percentile	Scaled Score	Percentile	Score	Percentile
October 11, 2019	148	37	100			reicentile
		37	162	79	3.0	15

### Subject Test Scores

You do not have reportable test scores at this time.

### Your Score Recipient(s)

Report Date	Institution (Code)	Department (Code)	Test Title	Test Date
			1001 11110	rest Date







Note: This report is not valid for transmission of scores to an institution.

### MADHUMITHA CHINNARIGARI

Address: MIG-360, Balajinagar Colony, Kukatpally, Hyderabad, Telangana, 500072 India

Email: madhumitha.chinnarigari@gmail.com

Phone: 91-9704675405 Date of Birth: November 13, 1998

Date of Birth: November 13, 1998 Social Security Number (Last Four Digits):

Gender: Female

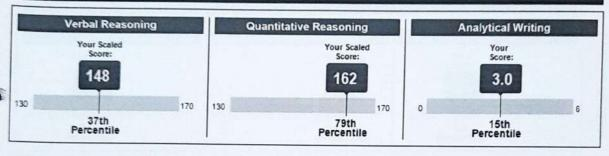
Intended Graduate Major: Electronics Engineering (1204)

### Most Recent Test Date: October 11, 2019

Registration Number: 6249318 Print Date: December 11, 2019

310

### Your Scores for the General Test Taken on October 11, 2019



### **Your Test Score History**

### General Test Scores

Test Date	Verbal Reasoning		Quantitative Reasoning		Analytical Writing	
	Scaled Score	Percentile	Scaled Score	Percentile	Score	Percentile
October 11, 2019	148	37	162	79	3.0	15

### **Subject Test Scores**

You do not have reportable test scores at this time.

### Your Score Recipient(s)

Report Date	Institution (Code)	Department (Code)	Test Title	Toot Date
		Department (code)	restritte	Test Date



Note: This report is not valid for transmission of scores to an institution.

### Vaishnavi Nomula

Address: 2-3-64/10/a/36, Jaiswal garden, Amberpet, Hyderabad, 500013 India

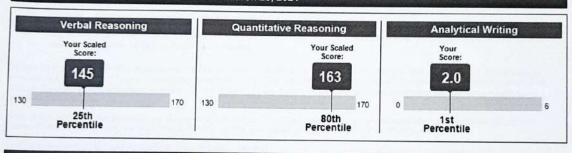
Email: vaishnavi.nomula3@gmail.com Phone: 91-9676933850 Date of Birth: October 29, 1998 Social Security Number (Last Four Digits):

Social Security Number (Last Four Digits): Gender: Female Intended Graduate Major: Undecided (0000) Most Recent Test Date: March 25, 2021

Registration Number: 9086092 Print Date: April 3, 2021



### Your Scores for the General Test Taken on March 25, 2021



### **Your Test Score History**

### General Test Scores

Test Date	Verbal Re	Verbal Reasoning		Quantitative Reasoning		Analytical Writing	
	Scaled Score	Percentile	Scaled Score	Percentile	Score	Percentile	
March 25, 2021	145	25	163	80	2.0	1	

### **Subject Test Scores**

You do not have reportable test scores at this time.

### Your Score Recipient(s)

Report Date	Institution (Code)	Department (Code)	Test Title	Test Date
Designated Sco	ore Recipient(s)			
Report Date	Score Recipient (Code)	Department (Code)	Test Title	Test Date



Note: This report is not valid for transmission of accres to an institution.

Vaishnavi Nomula

Most Recent Test Date: March 25, 2021

Registration Number: 9086092 Print Date: April 3, 2021

Date of Birth: October 29, 1998

### About Your GRE® Score Report

### Score Reporting Policies

With the ScoreSelect\* option, you can decide which test scores to send to the institutions you designate. There are three options to choose from:

- Most Recent option Send your scores from your most recent test administration
- All option Send your scores from all administrations in the last five years
- Any option Send your scores from one OR as many test administrations in the last five years (this option is not available on test day when you select up to four FREE score reports)

Scores for a test administration must be reported in their entirety. Institutions will receive score reports that show only the scores that you selected to send to them. There will be no special indication if you have taken additional GRE tests. See the GRE\* Information Bulletin for details. The policies and procedures explained in the Bulletin for the current testing year supersede previous policies and procedures in previous bulletins.

Scores will be sent to designated score recipients approximately 10-15 days after a computer-delivered test and 5 weeks after a paperdelivered test. If your scores are not available for any reason, you will see "Not Available" in Your Test Score History.

GRE test scores are reportable according to the following policies:

- For tests taken prior to July 1, 2016, scores are reportable for five (5) years following the testing year in which you tested (July 1 –
  June 30). For example, scores for a test taken on May 15, 2015, are reportable through June 30, 2020. GRE scores earned prior to
  August 2011 are no longer reportable.
- For tests taken on or after July 1, 2016, scores are reportable for five (5) years following your test date. For example, scores for a test taken on July 3, 2016, are reportable through July 2, 2021.

Note: Score recipients will only receive scores from test administrations that you have selected to send to them.

### Percentile Rank (% Below)

A percentile rank for a test score indicates the percentage of test takers who took that test and received a lower score. Regardless of when the reported scores were earned, the percentile ranks for General Test and Subject Test scores are based on the scores of all test takers who tested within the most recent three-year period.

### Retaking a GRE Test

You can take the GRE\* General Test once every 21 days, up to five times within any continuous rolling 12-month period (365 days). This applies even if you canceled your scores on a test taken previously. You can take the paper-delivered GRE General Test and GRE\* Subject Tests as often as they are offered.

Note: This policy will be enforced even if a violation is not immediately identified (e.g., inconsistent registration information) and test scores have been reported. In such cases, the invalid scores will be canceled and score recipients will be notified of the cancellation. Test fees will be forfeited.


### For More Information

For information about interpreting your scores, see Interpreting Your GRE Scores at <a href="www.ets.org/gre/understand">www.ets.org/gre/understand</a>.

For detailed information about your performance on the Verbal Reasoning and Quantitative Reasoning sections of the computer-delivered GRE General Test, access the free GRE Diagnostic Service from your ETS account. This service includes a description of the types of questions you answered right and wrong, the difficulty level of each question, and the time spent on each question. This service is available approximately 15 days after your test administration and for six months following your test administration.

If you have any questions concerning your score report, email GRE Services at gre-Info@ets.org or call 1-609-771-7670 or 1-866-473-4373 (toll free for test takers in the U.S., U.S. Territories and Canada) between 8 a.m. and 7:45 p.m. (New York Time).





Note: This report is not valid for transmission of scores to an institution.

# Most Recent Test Date: January 4, 2021

Registration Number: 8726611 Print Date: January 15, 2021

# Email: ayesha.samreen0504@gmail.com


Address: 6-1-177, PLOT NO C-94, G-2, SRI PRAKARAM APT, VANASTHALIPURAM, HYDERABAD, TELANGANA, 500070 India

AYESHA SAMREEN AYESHA SAMREEN

Social Security Number (Last Four Digits): Date of Birth: April 5, 1999 Phone: 91-7660083142

Intended Graduate Major: Undecided (0000) Gender: Female

# Your Scores for the General Test Taken on January 4, 2021







Note: This report is not valid for transmission of scores to an institution.

### SAI VIKAS MANDADAPU

Address: 1-1-221/2,ASHOK NAGAR MANUGURU,, BHADRADRI KOTHAGUDEM, MANUGURU, TELANGANA, 507117 India

Email: saivikasmandadapu@gmail.com

Phone: 91-9553800156 Date of Birth: January 5, 1999 Social Security Number (Last Four Digits):

Gender: Male

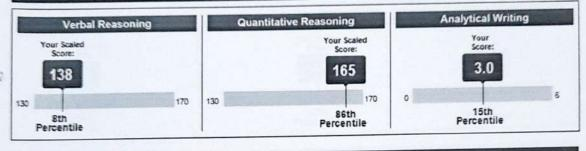
Intended Graduate Major: Communications Engineering (1202)

Most Recent Test Date: September 10, 2019

Registration Number: 6111816 Print Date: February 26, 2020



### Your Scores for the General Test Taken on September 10, 2019



### Your Test Score History

### General Test Scores

Octional restriction	Verbal Re	asoning	Quantitative	Reasoning	Analytic	al Writing
Test Date	Scaled Score	Percentile	Scaled Score	Percentile	Score	Percentile
Test Date		The second second		nc .	3.0	15
September 10, 2019	138	8	165	86	3.0	10

### Subject Test Scores

You do not have reportable test scores at this time.

### Your Score Recipient(s)

CONTRACTOR STATE		Department (Code)	Test Title	Test Date
Report Date	Institution (Code)	Department (Code)		



Note: This report is not valid for transcription of econes to an methylion.

### bharghay rapolu

GRE GRE

Address: 302,c-43, vijaya sri sai avenue, dd colony , amberpet, hyderabad, Telangana, 500013 India

Email: bharghev.rapolu27@gmail.com Phone: 91-7207380095 Date of Birth: October 27, 1998

Social Security Number (Last Four Digits):

Gender Male

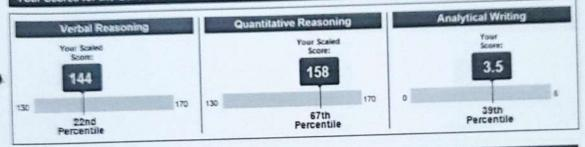
Intended Graduate Major: Computer Programming (0401)

### Most Recent Test Date: July 17, 2019

Registration Number 5735876 Print Date: December 3, 2019

302

# Your Scores for the General Test Taken on July 17, 2019



### Your Test Score History

### General Test Scores

General rest occurs	Verbal Re	asoning	Quantitative Reasoning Analytic		al Writing	
		Percentile	Scaled Score	Percentile	Score	Percentile
Test Date	Scaled Score	AND TRANSPORTED	350000000000	67	3.5	39
July 17, 2019	144	22	158	01		

### Subject Test Scores

You do not have reportable test scores at this time.

### Your Score Recipient(s)

Olider g. assets		Department (Code)	Test Title	Test Date	
Report Date	Institution (Code)	Department (0000)	7.554.0000		
July 26, 2019	TEXAS A&M UNIV KINGSVILLE (68 22)	UNDECIDED (0000)	General Test	July 17, 2019	



Note: This report is not valid for transmission of scores to an institution.

### **PURNIMA BHUKYA**

Address: RI nagar, phase-2., NAGARAM, TELANGANA, 501301 India

Email: Bhukyapumima@gmail.com Phone: 91-8555922521

Date of Birth: July 14, 1998

Social Security Number (Last Four Digits):

Gender: Female

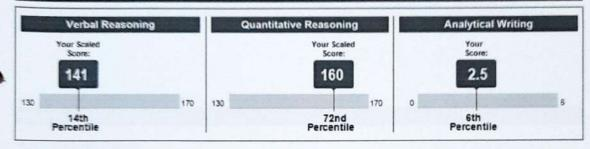
Intended Graduate Major: Data Processing (0403)

### Most Recent Test Date: October 17, 2019

Registration Number 6330309 Print Date: August 15, 2020

301

### Your Scores for the General Test Taken on October 17, 2019



### Your Test Score History

### General Test Scores

	Verbal Re	easoning	Quantitative	Reasoning	Analytic	al Writing
Test Date	Scaled Score	Percentile	Scaled Score	Percentile	Score	Percentile
October 17, 2019	141	14	160	72	2.5	6
August 22, 2019	142	16	159	69	3.0	14
July 1, 2019	137	6	159	69	3.0	14

### Subject Test Scores

You do not have reportable test scores at this time.

### Your Score Recipient(s)

Report Date	Institution (Code)	Department (Code)	Test Title	Test Date
September 4, 2019	COLUMBIA U SCH ENG & APPL SCI (2111)	UNDECIDED (0000)	General Test	August 22, 2019



### **PURNIMA BHUKYA**

Most Recent Test Date: October 17, 2019

Date of Birth: July 14, 1998

Registration Number: 6330309 Print Date: August 15, 2020

### Designated Score Recipient(s)

Report Date	Score Recipient (Code)	Department (Code)	Test Title	Test Date
October 30, 2019	CLEMSON UNIVERSITY (5111)		General Test	October 17, 2019
October 30, 2019	GEORGE MASON UNIVERSITY (5827)		General Test	October 17, 2019
October 30, 2019	GEORGIA SOUTHERN UNIVERSITY (5253)		General Test	October 17, 2019
October 30, 2019	WASHINGTON STATE UNIVERSITY (4705)		General Test	October 17, 2019

### About Your GRE® Score Report

### Score Reporting Policies

With the ScoreSelect\* option, you can decide which test scores to send to the institutions you designate. There are three options to choose from:

- Most Recent option Send your scores from your most recent test administration
- All option Send your scores from all administrations in the last five years
- Any option Send your scores from one OR as many test administrations in the last five years (this option is not available on test day when you select up to four FREE score reports)

Scores for a test administration must be reported in their entirety. Institutions will receive score reports that show only the scores that you selected to send to them. There will be no special indication if you have taken additional GRE tests. See the GRE\* Information Bulletin for details. The policies and procedures explained in the Bulletin for the current testing year supersede previous policies and procedures in previous bulletins.

Scores will be sent to designated score recipients approximately 10-15 days after a computer-delivered test and 5 weeks after a paper-delivered test. If your scores are not available for any reason, you will see "Not Available" in Your Test Score History.

GRE test scores are reportable according to the following policies:

- For tests taken prior to July 1, 2016, scores are reportable for five (5) years following the testing year in which you tested (July 1 –
  June 30). For example, scores for a test taken on May 15, 2015, are reportable through June 30, 2020. GRE scores earned prior to
  August 2011 are no longer reportable.
- For tests taken on or after July 1, 2016, scores are reportable for five (5) years following your test date. For example, scores for a
  test taken on July 3, 2016, are reportable through July 2, 2021.

Note: Score recipients will only receive scores from test administrations that you have selected to send to them.

### Percentile Rank (% Below)

A percentile rank for a test score indicates the percentage of test takers who took that test and received a lower score. Regardless of when the reported scores were earned, the percentile ranks for General Test and Subject Test scores are based on the scores of all test takers who tested within the most recent three-year period.



Note: This report is not valid for transmission of scores to an institution.

### **PURNIMA BHUKYA**

Date of Birth: July 14, 1998

Most Recent Test Date: October 17, 2019

Registration Number 6330309 Print Date: August 15, 2020

### Retaking a GRE Test

You can take the GRE® General Test once every 21 days, up to five times within any continuous rotting 12-month period (365 days). This applies even if you canceled your scores on a test taken previously. You can take the paper-delivered GRE General Test and GRE® Subject Tests as often as they are offered.

Note: This policy will be enforced even if a violation is not immediately identified (e.g., inconsistent registration information) and test scores have been reported. In such cases, the invalid scores will be cancelled and score recipients will be notified of the cancellation. Test fees will be torteited.

### For More Information

For information about interpreting your scores, see Interpreting Your GRE Scores at www.ets.org/gre/understand

For detailed information about your performance on the Verbal Reasoning and Quantitative Reasoning sections of the computer-delivered GRE General Test, access the free GRE Diagnostic Service from your ETS account. This service includes a description of the types of questions you answered right and wrong, the difficulty level of each question, and the time spent on each question. This service is available approximately 15 days after your test administration and for six months following your test administration.

If you have any questions concerning your score report, email GRE Services at gre-info@ets.org or call 1-809-771-7670 or 1-868-473-4373 [toll tree for test takers in the U.S., U.S. Territories and Canada) between 8 a.m. and 7:45 p.m. (New York Time).

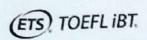
# Student Achievements (GRE)

		160116735156	318
10.	Nikhil Dugyala	160116735146	317
11.	Chaitanya Krishna Pamidi		316
12.	Chandra Sai Kiran	160116735147	
13.	Jahnavi Ramagiri	160116735126	315
14.	Vartika	160116735083	315
15.	B. Srinivas Teja	160116735112	314
16.	Madhumitha Chinnarigari	160116735128	310
17.	Vaishnavi Nomula	160116735021	308
18.	1 0	160116735062	306
19.		160116735169	303
20.		160116735025	302
21.		160116735135	301

# 2019-20 TOEFL Ranks

S.No	Name of the Student	Roll Number	TOEFL Score
1.	Sudheer Pothuraju	160167735113	99
2.	Chandra Sai Kiran K	160167735147	99
3.	Prudhvi M	160167735162	96

# 2018-19 TOEFL Ranks



## **Test Taker Score Report**

Name: pothuraju, sudheer

Last (Family/Surname) Name, First (Given) Name Mickille Name

Email: sudheemani1999@gmail.com

Appointment Number: 1756 8022 1400 1526

Test Date: February 23, 2021 Date of Birth: May 31, 1999

pothuraju, sudheer HNO: 1468,old mig serinalagandla near ramalayam HYDERABAD, TELANGANA 502032 India



Inst. Code

Dept Code

Country of Birth: India Native Language: English

Test Center: STNRPIND - Home Edition

Test Center Country: India


Security Identification

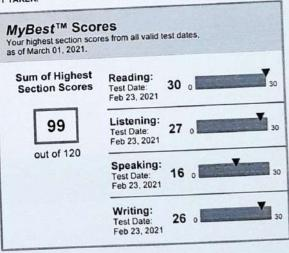
ID Type: PASSPORT

ID No.: xxxxxxxxxxxxxxxxxxxxxxxx0635

Issuing Country: India

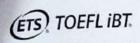
THIS IS A PDF SCORE REPORT, DOWNLOADED AND PRINTED BY THE TEST TAKER.





A total score is not reported when one or more sections have not been administered. Expired scores are not included in MyBest<sup>TM</sup> calculations.

97-97



# THIS IS A PDF SCORE REPORT, DOWNLOADED AND PRINTED BY THE TEST TAKER.

pothuraju, sudheer Date of Birth: May 31, 1999 Appointment Number: 1756 8022 1400 1526 Test Date: February 23, 2021

### SCORE RANGES

otal Score	0-120
Reading	0-30
	24-30
Advanced	18-23
High - Intermediate	4-17
Low - Intermediate	0-3
Below Low - Intermediate	0-30
Listening	22-30
Advanced	17-21
High - Intermediate	9–16
Low - Intermediate	0-8
Below Low - Intermediate	
Speaking	0-30
Advanced	25-30
High - Intermediate	20-24
Low - Intermediate	16–19
Basic	10–15
Below Basic	0-9
Writing	0-30
Advanced	24-30
Advanced High - Intermediate	17-23
Low - Intermediate	13-16
	7-12
Basic Below Basic	0-6
Dalow Dear	

### INSTITUTION CODES

The Institutions and Department code numbers shown on the front page are the ones you selected before you took the test.

Dept.	Where the Report Was Sent
00	Admissions office for undergraduate study
01, 04-41, 43-98	Admissions office for graduate study in a field other than management (business) or law according to the codes selected when you registered
02	Admissions office of a graduate school of management (business)
03	Admissions office of a graduate school of law
42	Admissions office of a school of medicine or nursing or licensing agency
99	Institution or agency that is not a college or university

For additional information about TOEFL iBT scores, score ranges, and how to improve your skills, visit www.ets.org/toefl/ibt/scores.

IMPORTANT NOTE TO SCORE USERS: This is a PDF score report, downloaded and printed by the test taker. Therefore, ETS cannot guarantee that it has not been altered. To verify the scores on this report, please contact the TOEFL Score Verification Service at +1-800-257-9547 or +1-609-771-7100. Scores more than two years old cannot be reported or validated.

### 16-147



Date of Birth: July 23, 1998

### **Test Taker Score Report**

Name: Chandra sai kiran kammari,

Last (Family/Sumame) Name, First (Given) Name Middle Name

Email: chandusai4205@gmail.com

Gender: M

Appointment Number: 5253 6052 1437 9360

Test Date: May 11, 2021

Chandra sai kiran kammari, 14-20-677/295 Hyderabad, Telangana 500018 India



Inst. Code

Dept. Code

Country of Birth: India
Native Language: Telugu

Test Center: STNRPIND - Home Edition

Test Center Country: India

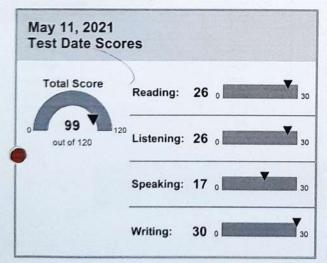
Security Identification

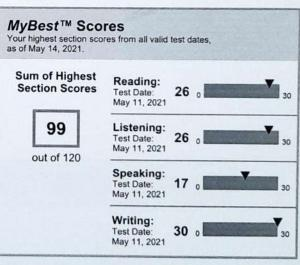
ID Type: PASSPORT

ID No.: xxxxxxxxxxxxxxxxxxxxxxx8452

Issuing Country: India

THIS IS A PDF SCORE REPORT, DOWNLOADED AND PRINTED BY THE TEST TAKER.





A total score is not reported when one or more sections have not been administered.

Expired scores are not included in MyBest™ calculations.

97-97



### THIS IS A PDF SCORE REPORT, DOWNLOADED AND PRINTED BY THE TEST TAKER.

### Chandra sai kiran kammari,

Date of Birth: July 23, 1998

### SCORE RANGES

otal Score	0-120
Reading	0-30
Advanced	24-30
High - Intermediate	18-23
Low - Intermediate	4-17
Below Low - Intermediate	0-3
Listening	0-30
dvanced	22-30
High - Intermediate	17-21
Low - Intermediate	9-16
Below Low - Intermediate	0-8
Speaking	0-30
Advanced	25–30
High - Intermediate	20-24
Low - Intermediate	16-19
Basic	10-15
Below Basic	0-9
Writing	0-30
Advanced	24-30
High - Intermediate	17-23
Low - Intermediate	13–16
Basic	7-12
Below Basic	0-6

Appointment Number: 5253 6052 1437 9360 Test Date: May 11, 2021

### INSTITUTION CODES

The Institutions and Department code numbers shown on the front page are the ones you selected before you took the test.

Dept.	Where the Report Was Sent
00	Admissions office for undergraduate study
01, 04-41, 43-98	Admissions office for graduate study in a field other than management (business) or law according to the codes selected when you registered
02	Admissions office of a graduate school of management (business)
03	Admissions office of a graduate school of law
42	Admissions office of a school of medicine or nursing or licensing agency
99	Institution or agency that is not a college or university

For additional information about TOEFL iBT scores, score ranges, and how to improve your skills, visit <a href="https://www.ets.org/toefl/ibt/scores">www.ets.org/toefl/ibt/scores</a>.

IMPORTANT NOTE TO SCORE USERS: This is a PDF score report, downloaded and printed by the test taker. Therefore, ETS cannot guarantee that it has not been altered. To verify the scores on this report, please contact the TOEFL Score Verification Service at +1-800-257-9547 or +1-609-771-7100. Scores more than two years old cannot be reported or validated.



### **Test Taker Score Report**

Name: manukonda, prudhvi

Date of Birth: August 01, 1999

Last (Family/Sumame) Name, First (Given) Name Middle Name

Email: prudhvichoudary90@gmail.com

Gender: M

Appointment Number: 7746 7122 0366 8832

Test Date: December 19, 2020

manukonda, prudhvi MUSTAFA nAGAR,KHAMMAM,5-2-248/A/14/22 KHAMMAM, India



Inst. Code

Dept. Code

Country of Birth: India Native Language: Telugu

Test Center: ITII015A - Prometric Testing Private Limited

Test Center Country: India


Security Identification


ID Type: PASSPORT

ID No.: xxxxxxxxxxxxxxxxxxxxxxxxxxxx2221

Issuing Country: India

### THIS IS A PDF SCORE REPORT, DOWNLOADED AND PRINTED BY THE TEST TAKER.

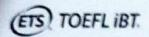




A total score is not reported when one or more sections have not been administered.

Expired scores are not included in MyBest™ calculations.

76-88



### THIS IS A PDF SCORE REPORT, DOWNLOADED AND PRINTED BY THE TEST TAKER.

### manukonda, prudhvi

Date of Birth: August 01, 1999

Appointment Number: 7746 7122 0366 8832 Test Date: December 19, 2020

### SCORE RANGES

Total Score	0-120
Reading	0-30
Advended	24-30
High - Intermediate	18-23
Low-Intermediate	4-17
Below Low - Intermediate	0-1
Listening	0-30
Advenced	22-30
High - Intermediate	17-21
Low - Intermediate	9-16
Below Low - Intermediate	0-8
Speaking	0-30
Advenced	25-30
High - Intermediate	20-24
Low - Intermediate	16-19
Basic	10-15
Below Basic	0-6
Writing	0-30
Advanced	24-30
High - Intermediate	17-23
Low - Intermediate	13-16
Basic	7-12
Below Basic	0-6

### INSTITUTION CODES

The Institutions and Department code numbers shown on the front page are the ones you selected before you took the test.

Dept.	Where the Report Was Sent
00	Admissions office for undergraduate study
01, 04-41, 43-98	Admissions office for graduate study in a field other than management (business) or law according to the codes selected when you registered
02	Admissions office of a graduate school of management (business)
03	Admissions office of a graduate school of law
42	Admissions office of a school of medicine or nursing or licensing agency
99	Institution or agency that is not a college or university

For additional information about TOEFL iBT scores, score ranges, and how to improve your skills, visit <a href="https://www.ets.org/toefl/ibt/scores">www.ets.org/toefl/ibt/scores</a>.

IMPORTANT NOTE TO SCORE USERS: This is a PDF score report, downloaded and printed by the test taker. Therefore, ETS cannot guarantee that it has not been altered. To verify the scores on this report, please contact the TOEFL Score Verification Service at+1-800-257-9547 or +1-609-771-7100. Scores more than two years old cannot be reported or validated.



### Shreya Reddy Vundyala

Address: Vittal wadi, Narayanaguda., Hyderabad, TELANGANA, 500029 India

**Email:** shreyavundyala@gmail.com **Phone:** 91-7680000625

Date of Birth: December 24, 1997

Social Security Number (Last Four Digits):

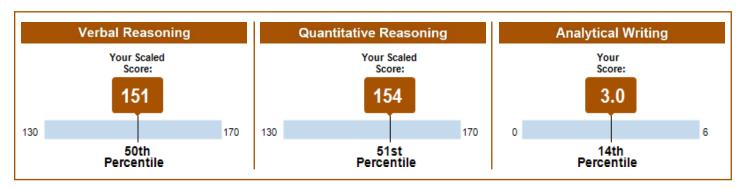
Gender: Female

Intended Graduate Major: Chemical Engineering -- Other (1099)

### Most Recent Test Date: June 29, 2020

Registration Number: 7721917 Print Date: September 22, 2020

### Your Scores for the General Test Taken on June 29, 2020



### **Your Test Score History**

### **General Test Scores**

	Verbal Reasoning		Quantitative Reasoning		Analytical Writing	
Test Date	Scaled Score	Percentile	Scaled Score	Percentile	Score	Percentile
June 29, 2020	151	50	154	51	3.0	14

### **Subject Test Scores**

You do not have reportable test scores at this time.

### Your Score Recipient(s)

Report Date	Institution (Code)	Department (Code)	Test Title	Test Date
July 8, 2020	UNIV TEXAS DALLAS (6897)	ANY DEPARTMENT NOT LISTED (5199)	General Test	June 29, 2020

### Shreya Reddy Vundyala

Date of Birth: December 24, 1997

### Most Recent Test Date: June 29, 2020

Registration Number: 7721917 Print Date: September 22, 2020

### **Designated Score Recipient(s)**

Report Date	Score Recipient (Code)	Department (Code)	Test Title	Test Date
July 8, 2020	RUTGERS GRADUATE NEW BRUNSWICK (2790)	ANY DEPARTMENT NOT LISTED (5199)	General Test	June 29, 2020
July 8, 2020	UNC CHARLOTTE (5105)	ANY DEPARTMENT NOT LISTED (5199)	General Test	June 29, 2020
July 8, 2020	UNIV HOUSTON MAIN CAMPUS (6870)	ANY DEPARTMENT NOT LISTED (5199)	General Test	June 29, 2020
July 8, 2020	University of Maryland College Park (5814)	ANY DEPARTMENT NOT LISTED (5199)	General Test	June 29, 2020

### About Your GRE® Score Report

### **Score Reporting Policies**

With the ScoreSelect® option, you can decide which test scores to send to the institutions you designate. There are three options to choose from:

- Most Recent option Send your scores from your most recent test administration
- All option Send your scores from all administrations in the last five years
- Any option Send your scores from one OR as many test administrations in the last five years (this option is not available on test day when you select up to four FREE score reports)

Scores for a test administration must be reported in their entirety. Institutions will receive score reports that show only the scores that you selected to send to them. There will be no special indication if you have taken additional GRE tests. See the *GRE® Information Bulletin* for details. The policies and procedures explained in the Bulletin for the current testing year supersede previous policies and procedures in previous bulletins.

Scores will be sent to designated score recipients approximately 10-15 days after a computer-delivered test and 5 weeks after a paper-delivered test. If your scores are not available for any reason, you will see "Not Available" in Your Test Score History.

GRE test scores are reportable according to the following policies:

- For tests taken prior to July 1, 2016, scores are reportable for five (5) years following the testing year in which you tested (July 1 June 30). For example, scores for a test taken on May 15, 2015, are reportable through June 30, 2020. GRE scores earned prior to August 2011 are no longer reportable.
- For tests taken on or after July 1, 2016, scores are reportable for five (5) years following your test date. For example, scores for a test taken on July 3, 2016, are reportable through July 2, 2021.

Note: Score recipients will only receive scores from test administrations that you have selected to send to them.

### Percentile Rank (% Below)

A percentile rank for a test score indicates the percentage of test takers who took that test and received a lower score. Regardless of when the reported scores were earned, the percentile ranks for General Test and Subject Test scores are based on the scores of all test takers who tested within the most recent three-year period.





### Shreya Reddy Vundyala

Date of Birth: December 24, 1997

### Most Recent Test Date: June 29, 2020

Registration Number: 7721917 Print Date: September 22, 2020

### **Retaking a GRE Test**

You can take the *GRE*® General Test *once every 21 days*, up to *five times* within any continuous rolling 12-month period (365 days). This applies even if you canceled your scores on a test taken previously. You can take the paper-delivered GRE General Test and *GRE*® Subject Tests as often as they are offered.

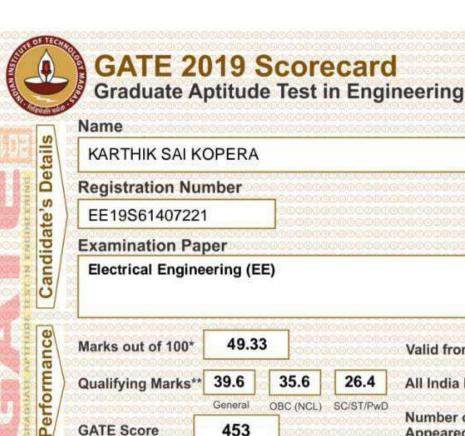
Note: This policy will be enforced even if a violation is not immediately identified (e.g., inconsistent registration information) and test scores have been reported. In such cases, the invalid scores will be canceled and score recipients will be notified of the cancellation. Test fees will be forfeited.

### For More Information

For information about interpreting your scores, see Interpreting Your GRE Scores at www.ets.org/gre/understand.

For detailed information about your performance on the Verbal Reasoning and Quantitative Reasoning sections of the computer-delivered GRE General Test, access the free GRE Diagnostic Service from your ETS account. This service includes a description of the types of questions you answered right and wrong, the difficulty level of each question, and the time spent on each question. This service is available approximately 15 days after your test administration and for six months following your test administration.

If you have any questions concerning your score report, email GRE Services at **gre-info@ets.org** or call 1-609-771-7670 or 1-866-473-4373 (toll free for test takers in the U.S., U.S. Territories and Canada) between 8 a.m. and 7:45 p.m. (New York Time).







Marks out of 100\*

49.33

Valid from March 17, 2019 to March 16, 2022

Qualifying Marks\*\*

35.6

All India Rank in this paper

10960

OBC (NCL)

Number of Candidates Appeared in this paper

112097

**GATE Score** 

453


39.6

General

\* Normalized marks for multi-session papers

\*\* A candidate is considered qualified if the marks secured are greater than or equal to the qualifying marks mentioned for the category for which valid category certificate, if applicable, is produced along with this scorecard

Digital Fingerprint: 7c2c32ccb0b3a539fa007917b78fe186



March 17, 2019

Organizing Chairman, GATE 2019 (on behalf of NCB - GATE, for MHRD)



The GATE 2019 score is calculated using the formula

GATE Score = 
$$S_q + (S_t - S_q) \frac{(M - M_q)}{(\overline{M}_t - M_q)}$$

where.

M is the marks obtained by the candidate in the paper, mentioned on this GATE 2019 scorecard M<sub>a</sub> is the qualifying marks for general category candidate in the paper

26.4

SC/ST/PwD

M, is the mean of marks of top 0.1% or top 10 (whichever is larger) of the candidates who appeared in the paper (in case of multi-session papers including all sessions)

 $S_a = 350$ , is the score assigned to  $M_a$ 

 $S_{i} = 900$ , is the score assigned to  $M_{i}$ 

In the GATE 2019 score formula,  $M_e$  is 25 marks (out of 100) or  $\mu + \sigma$ , whichever is greater. Here  $\mu$  is the mean and  $\sigma$  is the standard deviation of marks of all the candidates who appeared in the paper.

Qualifying in GATE 2019 does not guarantee either an admission to a post-graduate program or a scholarship/assistantship. Admitting institutes may conduct further tests and interviews for final selection.

### Codes for XE and XL Paper Sections (compulsory section and any other two sections)

XE: Engineering Sciences

A – Engineering Mathematics (compulsory)

B - Fluid Mechanics

C - Materials Science

D - Solid Mechanics

E – Thermodynamics

F - Polymer Science and Engineering

G - Food Technology

H - Atmospheric and Oceanic Sciences

XL: Life Sciences

P - Chemistry (compulsory)

Q - Biochemistry

R - Botany

S - Microbiology

T - Zoology

U - Food Technology

Graduate Aptitude Test in Engineering (GATE) 2019 was organized by Indian Institute of Technology Madras on behalf of the National Coordination Board (NCB) - GATE for the Department of Higher Education, Ministry of Human Resource Development (MHRD), Government of India.

### Jai Anusha Duggirala

Address: P No 91, 92, F305 Amrutha Towers, Vijaya Nagr Clny, Kukatpally,

Hyderabad, Telangana, 500072 India

Email: d.anusha675@gmail.com Phone: 91-8686970308 Date of Birth: April 20, 1998

Social Security Number (Last Four Digits):

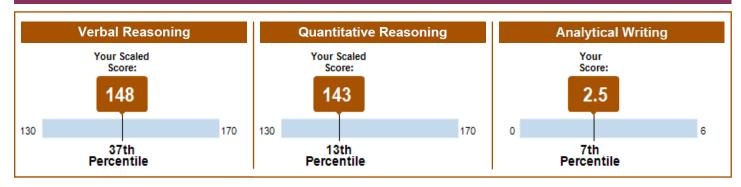
Gender: Female

Intended Graduate Major: Computer Science (0402)

### Most Recent Test Date: July 26, 2019

Registration Number: 5745151 Print Date: October 18, 2019

### Your Scores for the General Test Taken on July 26, 2019



### **Your Test Score History**

### **General Test Scores**

	Verbal Reasoning		Verbal Reasoning Quantitative Reasoning		Analytical Writing	
Test Date	Scaled Score	Percentile	Scaled Score	Percentile	Score	Percentile
July 26, 2019	148	37	143	13	2.5	7

### **Subject Test Scores**

You do not have reportable test scores at this time.

### Your Score Recipient(s)

Report Date	Institution (Code)	Department (Code)	Test Title	Test Date
August 7, 2019	CLEVELAND ST UNIV (1221)	MANAGEMENT INFORMATION SYSTEMS (4303)	General Test	July 26, 2019

Most Recent Test Date: July 26, 2019

### Jai Anusha Duggirala

Registration Number: 5745151 Date of Birth: April 20, 1998

Print Date: October 18, 2019

### Designated Score Recipient(s)

Report Date	Score Recipient (Code)	Department (Code)	Test Title	Test Date
August 7, 2019	CLEVELAND ST UNIV (1221)		General Test	July 26, 2019
August 7, 2019	DREXEL UNIV (2194)		General Test	July 26, 2019
August 7, 2019	ILLINOIS INSTITUTE TECHNOLOGY (1318)		General Test	July 26, 2019
August 7, 2019	UNC CHARLOTTE ( 5105)		General Test	July 26, 2019

### About Your GRE® Score Report

### **Score Reporting Policies**

With the ScoreSelect® option, you can decide which test scores to send to the institutions you designate. There are three options to choose from:

- Most Recent option Send your scores from your most recent test administration
- All option Send your scores from all administrations in the last five years
- Any option Send your scores from one OR as many test administrations in the last five years (this option is not available on test day when you select up to four FREE score reports)

Scores for a test administration must be reported in their entirety. Institutions will receive score reports that show only the scores that you selected to send to them. There will be no special indication if you have taken additional GRE tests. See the GRE® Information Bulletin for details. The policies and procedures explained in the Bulletin for the current testing year supersede previous policies and procedures in previous bulletins.

Scores will be sent to designated score recipients approximately 10-15 days after a computer-delivered test and 5 weeks after a paperdelivered test. If your scores are not available for any reason, you will see "Not Available" in Your Test Score History.

GRE test scores are reportable according to the following policies:

- For tests taken prior to July 1, 2016, scores are reportable for five (5) years following the testing year in which you tested (July 1 June 30). For example, scores for a test taken on May 15, 2015, are reportable through June 30, 2020. GRE scores earned prior to August 2011 are no longer reportable.
- For tests taken on or after July 1, 2016, scores are reportable for five (5) years following your test date. For example, scores for a test taken on July 3, 2016, are reportable through July 2, 2021.

Note: Score recipients will only receive scores from test administrations that you have selected to send to them.

### Percentile Rank (% Below)

A percentile rank for a test score indicates the percentage of test takers who took that test and received a lower score. Regardless of when the reported scores were earned, the percentile ranks for General Test and Subject Test scores are based on the scores of all test takers who tested within the most recent three-year period.





### Jai Anusha Duggirala

Date of Birth: April 20, 1998

### Most Recent Test Date: July 26, 2019

Registration Number: 5745151 Print Date: October 18, 2019

### Retaking a GRE Test

You can take the *GRE*® General Test *once every 21 days*, up to *five times* within any continuous rolling 12-month period (365 days). This applies even if you canceled your scores on a test taken previously. You can take the paper-delivered GRE General Test and *GRE*® Subject Tests as often as they are offered.

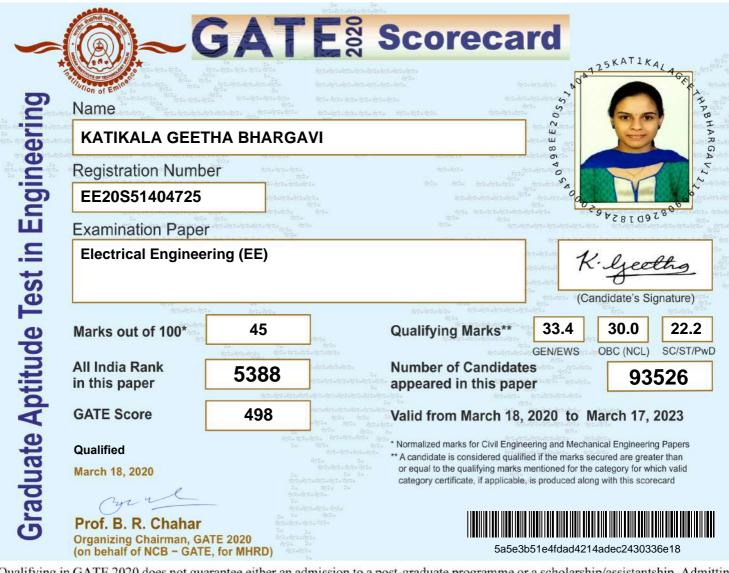
Note: This policy will be enforced even if a violation is not immediately identified (e.g., inconsistent registration information) and test scores have been reported. In such cases, the invalid scores will be canceled and score recipients will be notified of the cancellation. Test fees will be forfeited.

### For More Information

For information about interpreting your scores, see Interpreting Your GRE Scores at www.ets.org/gre/understand.

For detailed information about your performance on the Verbal Reasoning and Quantitative Reasoning sections of the computer-delivered GRE General Test, access the free GRE Diagnostic Service from your ETS account. This service includes a description of the types of questions you answered right and wrong, the difficulty level of each question, and the time spent on each question. This service is available approximately 15 days after your test administration and for six months following your test administration.

If you have any questions concerning your score report, email GRE Services at **gre-info@ets.org** or call 1-609-771-7670 or 1-866-473-4373 (toll free for test takers in the U.S., U.S. Territories and Canada) between 8 a.m. and 7:45 p.m. (New York Time).



Qualifying in GATE 2020 does not guarantee either an admission to a post-graduate programme or a scholarship/assistantship. Admitting institutes may conduct further tests or interviews for final selection.

In the GATE 2020, the qualifying marks for a general category candidate in each paper is  $\mu + \sigma$  or 25 marks (out of 100), whichever is greater, where  $\mu$  is the mean and  $\sigma$  is the standard deviation of marks of all the candidates who appeared in the paper. The qualifying marks for OBC(NCL) and SC/ST/PwD candidates are 90% and two-third of a general category candidate in the paper respectively.

The GATE 2020 score was calculated using the formula

GATE Score = 
$$S_q + (S_t - S_q) \frac{(M - M_q)}{(\overline{M}_t - M_q)}$$

where

**M** is marks (out of 100) obtained by the candidate in the paper

 $M_q$  is the qualifying marks for general category candidate in the paper

 $\overline{M}_t$  is the mean of marks of top 0.1% or top 10 (whichever is greater) of the candidates who appeared in the paper (in case of multi-session papers including all sessions)

 $S_q = 350$ , is the score assigned to  $M_q$ 

 $S_t = 900$ , is the score assigned to  $\overline{M}_t$ 

In multi-session (Civil Engineering and Mechanical Engineering) papers, the normalized mark of  $j^{th}$  candidate in the  $i^{th}$  session  $\hat{M}_{ij}$  was computed using the formula

$$\widehat{M}_{ij} = \frac{\overline{M}_t^g - M_q^g}{\overline{M}_{ti} - M_{iq}} (M_{ij} - M_{iq}) + M_q^g$$

where

 $M_{ij}$  is the actual marks obtained by the  $j^{th}$  candidate in  $i^{th}$  session

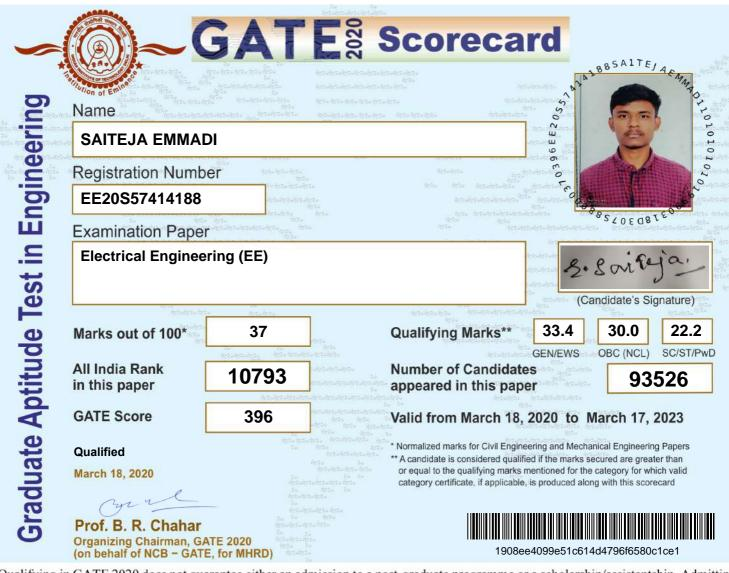
 $\bar{M}_{t}^{g}$  is the average marks of the top 0.1% of the candidates considering all sessions

 $M_q^g$  is the sum of mean and standard deviation marks of the candidates in the paper considering all sessions

 $\overline{M}_{ti}$  is the average marks of the top 0.1% of the candidates in the  $i^{th}$  session

 $M_{iq}$  is the sum of the mean marks and standard deviation of the  $i^{th}$  session

Graduate Aptitude Test in Engineering (GATE) 2020 was organised by Indian Institute of Technology Delhi on behalf of the National Coordination Board (NCB) – GATE for the Department of Higher Education, Ministry of Human Resources Development (MHRD), Government of India.



Qualifying in GATE 2020 does not guarantee either an admission to a post-graduate programme or a scholarship/assistantship. Admitting institutes may conduct further tests or interviews for final selection.

In the GATE 2020, the qualifying marks for a general category candidate in each paper is  $\mu + \sigma$  or 25 marks (out of 100), whichever is greater, where  $\mu$  is the mean and  $\sigma$  is the standard deviation of marks of all the candidates who appeared in the paper. The qualifying marks for OBC(NCL) and SC/ST/PwD candidates are 90% and two-third of a general category candidate in the paper respectively.

The GATE 2020 score was calculated using the formula

GATE Score = 
$$S_q + (S_t - S_q) \frac{(M - M_q)}{(\overline{M}_t - M_q)}$$

where

**M** is marks (out of 100) obtained by the candidate in the paper

 $M_q$  is the qualifying marks for general category candidate in the paper

 $\overline{M}_t$  is the mean of marks of top 0.1% or top 10 (whichever is greater) of the candidates who appeared in the paper (in case of multi-session papers including all sessions)

 $S_q = 350$ , is the score assigned to  $M_q$ 

 $S_t = 900$ , is the score assigned to  $\overline{M}_t$ 

In multi-session (Civil Engineering and Mechanical Engineering) papers, the normalized mark of  $j^{th}$  candidate in the  $i^{th}$  session  $\hat{M}_{ij}$  was computed using the formula

$$\widehat{M}_{ij} = \frac{\overline{M}_t^g - M_q^g}{\overline{M}_{ti} - M_{iq}} (M_{ij} - M_{iq}) + M_q^g$$

where

 $M_{ij}$  is the actual marks obtained by the  $j^{th}$  candidate in  $i^{th}$  session

 $\bar{M}_{t}^{g}$  is the average marks of the top 0.1% of the candidates considering all sessions

 $M_q^g$  is the sum of mean and standard deviation marks of the candidates in the paper considering all sessions

 $\overline{M}_{ti}$  is the average marks of the top 0.1% of the candidates in the  $i^{th}$  session

 $M_{iq}$  is the sum of the mean marks and standard deviation of the  $i^{th}$  session

Graduate Aptitude Test in Engineering (GATE) 2020 was organised by Indian Institute of Technology Delhi on behalf of the National Coordination Board (NCB) – GATE for the Department of Higher Education, Ministry of Human Resources Development (MHRD), Government of India.

### **COMMON ADMISSION TEST 2019 (CAT 2019)** INDIAN INSTITUTES OF MANAGEMENT

019 CAT 2019 CAT 2019

































### **CAT 2019 SCORE CARD**

Name of the Candidate: KOMIRISHETTY TARUN

Candidate's Contact Details: h.no2-47 Khajaguda Gachibowli

Town/City: Hyderabad **District** : Rangareddy State : Telangana

: tarun.k201998@gmail.com **Email** 





Test Day Photo Uploaded Photo

Janun

CAT Registration Number	9259235	PWD Status	No
Gender	Male	Category	NC-OBC
Date of Birth	20/Sep/1998	Date and Time of Test	24th Nov 2019 (9:00 AM - 12:00 PM)

Sec	tion	Sec	tion	Sec	tion		
	Ability & mprehension		pretation & Reasoning	Quantitat	ive Ability	То	tal
Scaled Score	Percentile	Scaled Score	Percentile	Scaled Score	Percentile	Overall Scaled Score	Overall Percentile
23.66	70.36	31.54	89.39	27.56	84.59	82.76	84.03

### **Instructions:**

- Only those candidates who have taken the Common Admission Test (CAT 2019) are entitled to receive the score card. Keep a print-out of this score card for your information pertaining to CAT 2019. You will not receive the score card by email or by post.
- The Overall Scaled Score is the sum of the scaled scores of the candidate in the three sections. 2.
- Percentile refers to the percentage of candidates who receive a scaled score less than or equal to the scaled score obtained by the candidate. 3.
- 4. IIMs and Non-IIM member institutions independently decide how to use CAT 2019 scores in line with their own selection process. The scores are to be used only for selecting the candidates to their respective Post Graduate/Fellow Programme(s) in Management.
- Detection of instances of incorrect information and process violation by a candidate at any stage will lead to disqualication of the candidate. CAT scores of such candidates who are disqualified will become null and void. Such disqualified candidates will not be allowed to appear for CAT in future. If such instances go undetected during the current selection process but are detected in subsequent years, such disqualication and the associated penalties will take place with retrospective effect.
- All queries regarding post-CAT 2019 selection process must be directed to the respective IIMs. CAT Centre will not answer post-CAT queries. 6.
- 7. CAT 2019 score is valid only until 31st December 2020 and is subject to the candidate meeting the minimum eligibility marks in the qualifying examination. The score card will be available on www.iimcat.ac.in till 31st December 2020 to download.
- Webmail support cat2019@iimk.ac.in & cathelpdesk@iimcat.ac.in will be available till 31st March 2020.

AT 2019 CAT 2019 CAT



### **Test Report Form**

**ACADEMIC** 

NOTE

Admission to undergraduate and post graduate courses should be based on the ACADEMIC Reading and Writing Modules.

GENERAL TRAINING Reading and Writing Modules are not designed to test the full range of language skills required for academic purposes.

It is recommended that the candidate's language ability as indicated in this Test Report Form be re-assessed after two years from the date of the test.

188966 IN001 07/SEP/2019 Candidate Number Centre Number Date Candidate Details Family Name ANNAPA First Name **AKANKSHA REDDY** Candidate ID R0642116 Date of Birth 21/09/1998 Sex (M/F) Scheme Code Private Candidate Country or Region of Origin Country of INDIA Nationality First Language **ENGLISH Test Results** Overall CEFR Writing Speaking C1 8.0 Reading 6.0 7.0 Band 7.0 Listening Level Score **Administrator Comments** Validation stamp Centre stamp ENGUSH SEAL 10. \* B(





Date

Administrator's Signature

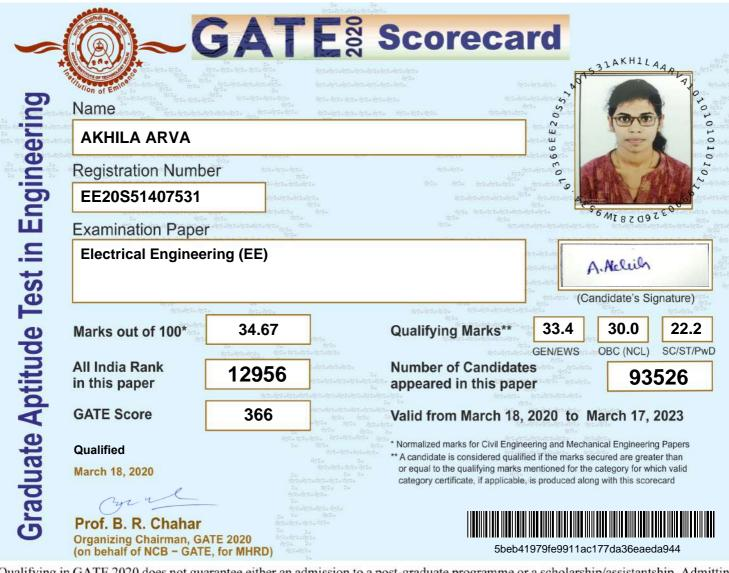
20/09/2019



19IN188966ANNA001A

Test Report Form

Number



Qualifying in GATE 2020 does not guarantee either an admission to a post-graduate programme or a scholarship/assistantship. Admitting institutes may conduct further tests or interviews for final selection.

In the GATE 2020, the qualifying marks for a general category candidate in each paper is  $\mu + \sigma$  or 25 marks (out of 100), whichever is greater, where  $\mu$  is the mean and  $\sigma$  is the standard deviation of marks of all the candidates who appeared in the paper. The qualifying marks for OBC(NCL) and SC/ST/PwD candidates are 90% and two-third of a general category candidate in the paper respectively.

The GATE 2020 score was calculated using the formula

GATE Score = 
$$S_q + (S_t - S_q) \frac{(M - M_q)}{(\overline{M}_t - M_q)}$$

where

**M** is marks (out of 100) obtained by the candidate in the paper

 $M_q$  is the qualifying marks for general category candidate in the paper

 $\bar{M}_t$  is the mean of marks of top 0.1% or top 10 (whichever is greater) of the candidates who appeared in the paper (in case of multi-session papers including all sessions)

 $S_q = 350$ , is the score assigned to  $M_q$ 

 $S_t = 900$ , is the score assigned to  $\overline{M}_t$ 

In multi-session (Civil Engineering and Mechanical Engineering) papers, the normalized mark of  $j^{th}$  candidate in the  $i^{th}$  session  $\hat{M}_{ij}$  was computed using the formula

$$\widehat{M}_{ij} = \frac{\overline{M}_t^g - M_q^g}{\overline{M}_{ti} - M_{iq}} (M_{ij} - M_{iq}) + M_q^g$$

where

 $M_{ij}$  is the actual marks obtained by the  $j^{th}$  candidate in  $i^{th}$  session

 $\bar{M}_{t}^{g}$  is the average marks of the top 0.1% of the candidates considering all sessions

 $M_q^g$  is the sum of mean and standard deviation marks of the candidates in the paper considering all sessions

 $\overline{M}_{ti}$  is the average marks of the top 0.1% of the candidates in the  $i^{th}$  session

 $M_{iq}$  is the sum of the mean marks and standard deviation of the  $i^{th}$  session

Graduate Aptitude Test in Engineering (GATE) 2020 was organised by Indian Institute of Technology Delhi on behalf of the National Coordination Board (NCB) – GATE for the Department of Higher Education, Ministry of Human Resources Development (MHRD), Government of India.



### **Test Taker Score Report**

Name: Pendyala, Eshani

Last (Family/Surname) Name, First (Given) Name Middle Name

Email: eshani236@gmail.com

Gender: F

**Appointment Number: 2802 4091 9082 1841** 

Date of Birth: September 25, 1998

Test Date: September 07, 2019

Pendyala, Eshani plot no.121, road no.72 phase III, jubilee hills hyderabad, telangana 500033 India



Inst. Code	Dept. Code
4819	78
4854	78
4007	78
4834	78

Country of Birth: India
Native Language: Telugu

Test Center: ITII017A - Prometric Testing Private Limited

Test Center Country: India


Security Identification

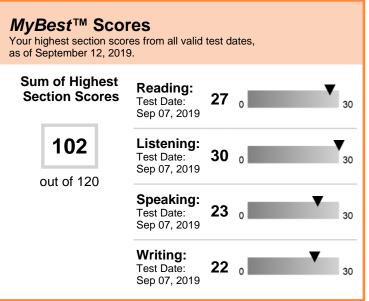
ID Type: PASSPORT

ID No.: xxxxxxxxxxxxxxxxxx1630

Issuing Country: India

### THIS IS A PDF SCORE REPORT, DOWNLOADED AND PRINTED BY THE TEST TAKER.





A total score is not reported when one or more sections have not been administered.

Expired scores are not included in **MyBest**™ calculations.

06-06



#### THIS IS A PDF SCORE REPORT, DOWNLOADED AND PRINTED BY THE TEST TAKER.

#### Pendyala, Eshani

Date of Birth: September 25, 1998

#### **SCORE RANGES**

Total Score	0–120
Reading	0-30
Advanced	24–30
High - Intermediate	18–23
Low - Intermediate	4–17
Below Low - Intermediate	0–3
Listening	0-30
Advanced	22–30
High - Intermediate	17–21
Low - Intermediate	9–16
Below Low - Intermediate	0–8
Speaking	0–30
Advanced	25–30
High - Intermediate	20–24
Low - Intermediate	16–19
Basic	10–15
Below Basic	0–9
Writing	0-30
Advanced	24–30
High - Intermediate	17–23
Low - Intermediate	13–16
Basic	7–12
Below Basic	0–6

# Appointment Number: 2802 4091 9082 1841 Test Date: September 07, 2019

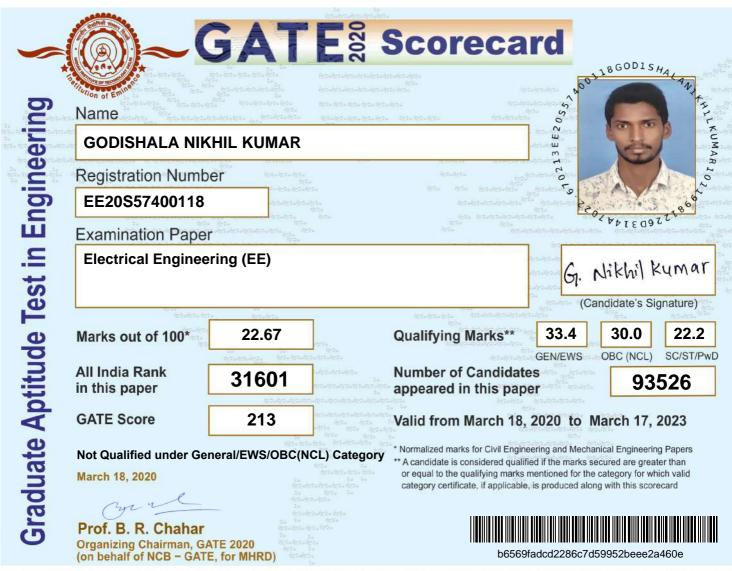
#### **INSTITUTION CODES**

The Institutions and Department code numbers shown on the front page are the ones you selected before you took the test.

Dept.	Where the Report Was Sent
00	Admissions office for undergraduate study
01, 04-41, 43-98	Admissions office for graduate study in a field other than management (business) or law according to the codes selected when you registered
02	Admissions office of a graduate school of management (business)
03	Admissions office of a graduate school of law
42	Admissions office of a school of medicine or nursing or licensing agency
99	Institution or agency that is not a college or university

For additional information about TOEFL iBT scores, score ranges, and how to improve your skills, visit <a href="https://www.ets.org/toefl/ibt/scores">www.ets.org/toefl/ibt/scores</a>.

**IMPORTANT NOTE TO SCORE USERS**: This is a PDF score report, downloaded and printed by the test taker. Therefore, ETS cannot guarantee that it has not been altered. To verify the scores on this report, please contact the TOEFL Score Verification Service at +1-800-257-9547 or +1-609-771-7100. Scores more than two years old cannot be reported or validated.



In the GATE 2020, the qualifying marks for a general category candidate in each paper is  $\mu + \sigma$  or 25 marks (out of 100), whichever is greater, where  $\mu$  is the mean and  $\sigma$  is the standard deviation of marks of all the candidates who appeared in the paper. The qualifying marks for OBC(NCL) and SC/ST/PwD candidates are 90% and two-third of a general category candidate in the paper respectively.

The GATE 2020 score was calculated using the formula

GATE Score = 
$$S_q + (S_t - S_q) \frac{(M - M_q)}{(\overline{M}_t - M_q)}$$

where

**M** is marks (out of 100) obtained by the candidate in the paper

 $M_q$  is the qualifying marks for general category candidate in the paper

 $\overline{M}_t$  is the mean of marks of top 0.1% or top 10 (whichever is greater) of the candidates who appeared in the paper (in case of multi-session papers including all sessions)

 $S_q = 350$ , is the score assigned to  $M_q$ 

 $S_t = 900$ , is the score assigned to  $\overline{M}_t$ 

In multi-session (Civil Engineering and Mechanical Engineering) papers, the normalized mark of  $j^{th}$  candidate in the  $i^{th}$  session  $\hat{M}_{ij}$  was computed using the formula

$$\widehat{M}_{ij} = \frac{\overline{M}_t^g - M_q^g}{\overline{M}_{ti} - M_{iq}} (M_{ij} - M_{iq}) + M_q^g$$

where

 $M_{ij}$  is the actual marks obtained by the  $j^{th}$  candidate in  $i^{th}$  session

 $\bar{M}_{t}^{g}$  is the average marks of the top 0.1% of the candidates considering all sessions

 $M_q^g$  is the sum of mean and standard deviation marks of the candidates in the paper considering all sessions

 $\overline{M}_{ti}$  is the average marks of the top 0.1% of the candidates in the  $i^{th}$  session

 $M_{iq}$  is the sum of the mean marks and standard deviation of the  $i^{th}$  session

## **COMMON ADMISSION TEST 2020 (CAT 2020)** INDIAN INSTITUTES OF MANAGEMENT



































# **CAT 2020 SCORE CARD**

Name of the Candidate: D ABHISHEK NARAYANA

#### Candidate's Contact Details:

flat no.102 g-66 vishnu krishna classic,madhura nagar yousufguda,s.r nagar post

Town/City: hyderabad District : Hyderabad State : Telangana

**Email** : abhidevalla09@gmail.com





Test Day Photo

Uploaded Photo



CAT Registration Number	20234415	PWD Status	No
Gender	Male	Category	General
Date of Birth	19/Sep/1998	Date of Test	29th Nov 2020

Sec	Section		Section		Section		
	Ability & mprehension	Data Interpretation & Logical Reasoning		Quantitative Ability		То	tal
Scaled Score	Percentile	Scaled Score	Percentile	Scaled Score	Percentile	Overall Scaled Score	Overall Percentile
52.56	99.91	16.66	83.3	19.72	86.32	88.94	97.66

#### **Instructions:**

- Only those candidates who have taken the Common Admission Test (CAT 2020) are entitled to receive the score card. Keep a print-out of this score card for your information pertaining to CAT 2020. You will not receive the score card by email or by post.
- The Overall Scaled Score is the sum of the scaled scores of the candidate in the three sections. 2.
- Percentile refers to the percentage of candidates who receive a scaled score less than or equal to the scaled score obtained by the candidate. 3.
- 4. IIMs and Non-IIM member institutions independently decide how to use CAT 2020 scores in line with their own selection process. The scores are to be used only for selecting the candidates to their respective Post Graduate/Fellow Programme(s) in Management.
- Detection of instances of incorrect information and process violation by a candidate at any stage will lead to disqualification of the candidate. CAT scores of such candidates who are disqualified will become null and void. Such disqualified candidates will not be allowed to appear for CAT in future. If such instances go undetected during the current selection process but are detected in subsequent years, such disqualification and the associated penalties will take place with retrospective effect.
- All queries regarding post-CAT 2020 selection process must be directed to the respective IIMs. CAT Centre will not answer post-CAT queries. 6.
- 7. CAT 2020 score is valid only until 31st December 2021 and is subject to the candidate meeting the minimum eligibility marks in the qualifying examination. The score card will be available on www.iimcat.ac.in till 31st December 2021 to download.
- Webmail support <u>cat2020@iimidr.ac.in</u> & <u>cathelpdesk@iimcat.co.in</u> will be available till 31st March 2021.

T 2020 CAT 2



**ACADEMIC** 

NOTE Admission to undergraduate and post graduate courses should be based on the ACADEMIC Reading and Writing Modules.

GENERAL TRAINING Reading and Writing Modules are not designed to test the full range of language skills required for academic purposes.

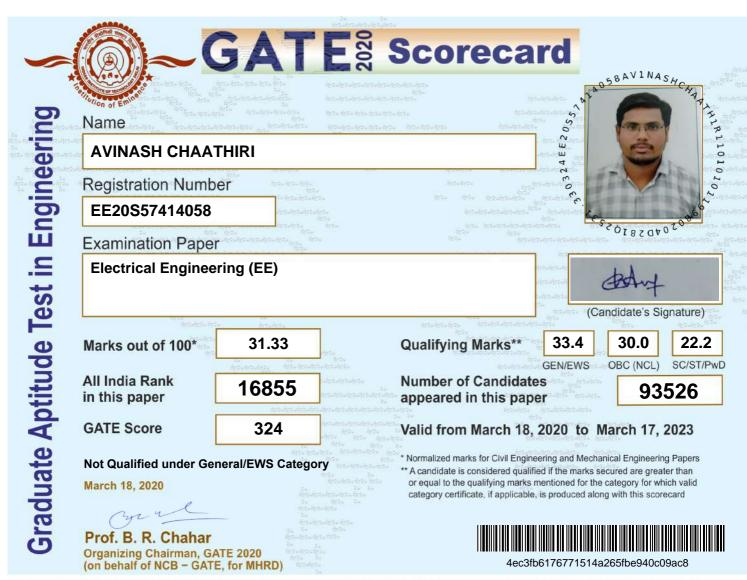
It is recommended that the candidate's language ability as indicated in this Test Report Form be re-assessed after two years from the date of the test.

320043 11/JAN/2020 Candidate Number IN001 Date Centre Number Candidate Details Family Name SURYA First Name ARUNKUMAR GOUD Candidate ID T4785811 Scheme Code Private Candidate 23/05/1997 Sex (M/F) M Date of Birth Country or Region of Origin Country of INDIA Nationality TELUGU First Language **Test Results** Overall CEFR 7.0 C1 8.5 7.0 Writing 6.5 Speaking 6.5 Band Listening Reading Level Score Administrator Comments Validation stamp Centre stamp ENGLISH SEE JB \* . 07 Administrator's Signature Test Report Form 24/01/2020 19IN320043SURA001A Date Number









In the GATE 2020, the qualifying marks for a general category candidate in each paper is  $\mu + \sigma$  or 25 marks (out of 100), whichever is greater, where  $\mu$  is the mean and  $\sigma$  is the standard deviation of marks of all the candidates who appeared in the paper. The qualifying marks for OBC(NCL) and SC/ST/PwD candidates are 90% and two-third of a general category candidate in the paper respectively.

The GATE 2020 score was calculated using the formula

$$GATE Score = S_q + (S_t - S_q) \frac{(M - M_q)}{(\overline{M}_t - M_q)}$$

where

**M** is marks (out of 100) obtained by the candidate in the paper

 $M_q$  is the qualifying marks for general category candidate in the paper

 $\overline{M}_t$  is the mean of marks of top 0.1% or top 10 (whichever is greater) of the candidates who appeared in the paper (in case of multi-session papers including all sessions)

 $S_q = 350$ , is the score assigned to  $M_q$ 

 $S_t = 900$ , is the score assigned to  $\overline{M}_t$ 

In multi-session (Civil Engineering and Mechanical Engineering) papers, the normalized mark of  $j^{th}$  candidate in the  $i^{th}$  session  $\hat{M}_{ij}$  was computed using the formula

$$\widehat{M}_{ij} = \frac{\overline{M}_t^g - M_q^g}{\overline{M}_{ti} - M_{iq}} (M_{ij} - M_{iq}) + M_q^g$$

where

 $M_{ij}$  is the actual marks obtained by the  $j^{th}$  candidate in  $i^{th}$  session

 $\bar{M}_{t}^{g}$  is the average marks of the top 0.1% of the candidates considering all sessions

 $M_q^g$  is the sum of mean and standard deviation marks of the candidates in the paper considering all sessions

 $\overline{M}_{ti}$  is the average marks of the top 0.1% of the candidates in the  $i^{th}$  session

 $M_{iq}$  is the sum of the mean marks and standard deviation of the  $i^{th}$  session

# **IELTS**

#### **Test Report Form**

**ACADEMIC** 

NOTE

Admission to undergraduate and post graduate courses should be based on the ACADEMIC Reading and Writing Modules.

GENERAL TRAINING Reading and Writing Modules are not designed to test the full range of language skills required for academic purposes.

It is recommended that the candidate's language ability as indicated in this Test Report Form be re-assessed after two years from the date of the test.

04/JAN/2020 Centre Number IN001 Date Candidate Number

312930

# **Candidate Details**

**Family Name** MANNEM First Name LALITH CHANDRIL REDDY

Candidate ID Z5219195



Date of Birth 20/02/1999 **Private Candidate** Sex (M/F) Scheme Code M Country or Region of Origin Country of INDIA Nationality

TELUGU First Language

#### **Test Results**

8.5 Listening

Reading

7.5

Writing

6.5

Speaking

Overall Band Score

CEFR Level

Validation stamp



#### **Administrator Comments**

Administrator's Signature

Date

17/01/2020

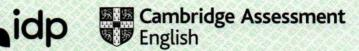


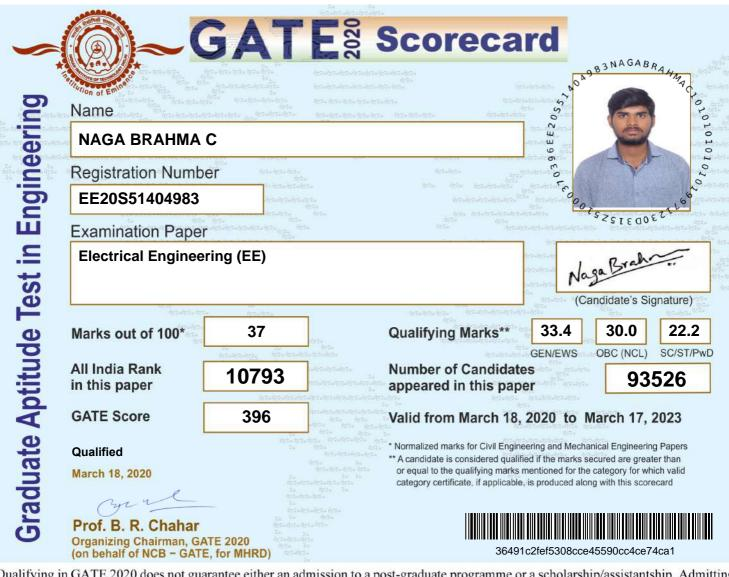
Test Report Form Number

19IN312930MANL001A









In the GATE 2020, the qualifying marks for a general category candidate in each paper is  $\mu + \sigma$  or 25 marks (out of 100), whichever is greater, where  $\mu$  is the mean and  $\sigma$  is the standard deviation of marks of all the candidates who appeared in the paper. The qualifying marks for OBC(NCL) and SC/ST/PwD candidates are 90% and two-third of a general category candidate in the paper respectively.

The GATE 2020 score was calculated using the formula

GATE Score = 
$$S_q + (S_t - S_q) \frac{(M - M_q)}{(\overline{M}_t - M_q)}$$

where

**M** is marks (out of 100) obtained by the candidate in the paper

 $M_q$  is the qualifying marks for general category candidate in the paper

 $\bar{M}_t$  is the mean of marks of top 0.1% or top 10 (whichever is greater) of the candidates who appeared in the paper (in case of multi-session papers including all sessions)

 $S_q = 350$ , is the score assigned to  $M_q$ 

 $S_t = 900$ , is the score assigned to  $\overline{M}_t$ 

In multi-session (Civil Engineering and Mechanical Engineering) papers, the normalized mark of  $j^{th}$  candidate in the  $i^{th}$  session  $\hat{M}_{ij}$  was computed using the formula

$$\widehat{M}_{ij} = \frac{\overline{M}_t^g - M_q^g}{\overline{M}_{ti} - M_{iq}} (M_{ij} - M_{iq}) + M_q^g$$

where

 $M_{ij}$  is the actual marks obtained by the  $j^{th}$  candidate in  $i^{th}$  session

 $\bar{M}_{t}^{g}$  is the average marks of the top 0.1% of the candidates considering all sessions

 $M_q^g$  is the sum of mean and standard deviation marks of the candidates in the paper considering all sessions

 $\overline{M}_{ti}$  is the average marks of the top 0.1% of the candidates in the  $i^{th}$  session

 $M_{iq}$  is the sum of the mean marks and standard deviation of the  $i^{th}$  session



In the GATE 2020, the qualifying marks for a general category candidate in each paper is  $\mu + \sigma$  or 25 marks (out of 100), whichever is greater, where  $\mu$  is the mean and  $\sigma$  is the standard deviation of marks of all the candidates who appeared in the paper. The qualifying marks for OBC(NCL) and SC/ST/PwD candidates are 90% and two-third of a general category candidate in the paper respectively.

The GATE 2020 score was calculated using the formula

GATE Score = 
$$S_q + (S_t - S_q) \frac{(M - M_q)}{(\overline{M}_t - M_q)}$$

where

**M** is marks (out of 100) obtained by the candidate in the paper

 $M_q$  is the qualifying marks for general category candidate in the paper

 $\bar{M}_t$  is the mean of marks of top 0.1% or top 10 (whichever is greater) of the candidates who appeared in the paper (in case of multi-session papers including all sessions)

 $S_q = 350$ , is the score assigned to  $M_q$ 

 $S_t = 900$ , is the score assigned to  $\overline{M}_t$ 

In multi-session (Civil Engineering and Mechanical Engineering) papers, the normalized mark of  $j^{th}$  candidate in the  $i^{th}$  session  $\hat{M}_{ij}$  was computed using the formula

$$\widehat{M}_{ij} = \frac{\overline{M}_t^g - M_q^g}{\overline{M}_{ti} - M_{iq}} (M_{ij} - M_{iq}) + M_q^g$$

where

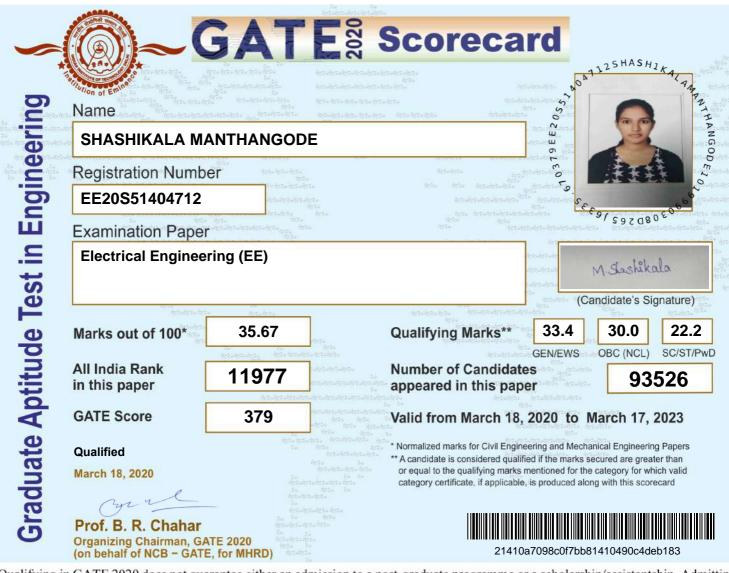
 $M_{ij}$  is the actual marks obtained by the  $j^{th}$  candidate in  $i^{th}$  session

 $\bar{M}_{t}^{g}$  is the average marks of the top 0.1% of the candidates considering all sessions

 $M_q^g$  is the sum of mean and standard deviation marks of the candidates in the paper considering all sessions

 $\overline{M}_{ti}$  is the average marks of the top 0.1% of the candidates in the  $i^{th}$  session

 $M_{iq}$  is the sum of the mean marks and standard deviation of the  $i^{th}$  session



In the GATE 2020, the qualifying marks for a general category candidate in each paper is  $\mu + \sigma$  or 25 marks (out of 100), whichever is greater, where  $\mu$  is the mean and  $\sigma$  is the standard deviation of marks of all the candidates who appeared in the paper. The qualifying marks for OBC(NCL) and SC/ST/PwD candidates are 90% and two-third of a general category candidate in the paper respectively.

The GATE 2020 score was calculated using the formula

GATE Score = 
$$S_q + (S_t - S_q) \frac{(M - M_q)}{(\overline{M}_t - M_q)}$$

where

**M** is marks (out of 100) obtained by the candidate in the paper

 $M_q$  is the qualifying marks for general category candidate in the paper

 $\overline{M}_t$  is the mean of marks of top 0.1% or top 10 (whichever is greater) of the candidates who appeared in the paper (in case of multi-session papers including all sessions)

 $S_q = 350$ , is the score assigned to  $M_q$ 

 $S_t = 900$ , is the score assigned to  $\overline{M}_t$ 

In multi-session (Civil Engineering and Mechanical Engineering) papers, the normalized mark of  $j^{th}$  candidate in the  $i^{th}$  session  $\hat{M}_{ij}$  was computed using the formula

$$\widehat{M}_{ij} = \frac{\overline{M}_t^g - M_q^g}{\overline{M}_{ti} - M_{iq}} (M_{ij} - M_{iq}) + M_q^g$$

where

 $M_{ij}$  is the actual marks obtained by the  $j^{th}$  candidate in  $i^{th}$  session

 $\bar{M}_{t}^{g}$  is the average marks of the top 0.1% of the candidates considering all sessions

 $M_q^g$  is the sum of mean and standard deviation marks of the candidates in the paper considering all sessions

 $\overline{M}_{ti}$  is the average marks of the top 0.1% of the candidates in the  $i^{th}$  session

 $M_{iq}$  is the sum of the mean marks and standard deviation of the  $i^{th}$  session

# **IELTS**

## **Test Report Form**

**ACADEMIC** 

NOTE

Admission to undergraduate and post graduate courses should be based on the ACADEMIC Reading and Writing Modules.

GENERAL TRAINING Reading and Writing Modules are not designed to test the full range of language skills required for academic purposes.

It is recommended that the candidate's icnguage ability as indicated in this Test Report Form be re-assessed after two years from the date of the test.

IN001 04/JAN/2020 Centre Number Date Candidate Number 312882 Candidate Details Family Name BANDARI First Name SRIVIDYA Candidate ID T9942666 08/10/1999 Sex (M/F) Scheme Code **Private Candidate** Date of Birth Country or Region of Origin Country of INDIA Nationality TELUGU First Language **Test Results** Overall CEFR Reading 6.5 Writing 5.5 6.0 6.5 B2 7.0 Speaking Band Listening Level Score **Administrator Comments** Centre stamp Validation stamp ENGLISH SER Administrator's Signature Test Report Form Date 17/01/2020 19IN312882BANS001A Number









# тем такет эсоге керого

You do not have reportable test scores at this time.

#### TEST TAKER SCORE REPORT

#### Pavan Kalyan Gudigandla

Address: Teetak,marikal(mndl),3-92Hno, Hyderabad, Telangana, 509351 India

Email: pavankalyangudigandia@gmail.com

Phone: 91-9398169731 Date of Birth: March 18, 1999

Social Security Number (Last Four Digits):


Gender: Male

Intended Graduate Major: Computer Science (0402)

#### Most Recent Test Date: August 26, 2019

Registration Number: 5907254

#### Your Scores for the General Test Taken on August 26, 2019



#### Your Test Score History

#### **General Test Scores**

Test Date	Verbal Reasoning		Quantitative Reasoning		Analytical Writing	
	Scaled Score	Percentile	Scaled Score	Percentile	Score	Percentile
August 26, 2019	154	63	161	75	2.0	14
July 8, 2019	150	45	162	78	2.5	6

#### Subject Test Scores

You do not have reportable test scores at this time.

#### Your Score Recipient(s)

#### Undergraduate Institution

Report Date	Institution (Code)	Department (Code)	Test Title	Test Date
September 4, 2019	NEW JERSEY INSTITECH (2513)	COMPUTER SCIENCE (0402)	General Test	August 26, 2019
July 17, 2019	STANFORD UNIVERSITY (4704)	COMPUTER SCIENCE (0402)	General Test	July 8, 2019

#### Designated Score Recipient(s)


Report Date	Score Recipient (Code)	Department (Code)	Test Title	Test Date
July 17, 2019	Alfred University (2005)	COMPUTER SCIENCE (0402)	General Test	July 8, 2019
July 17, 2019	COLLEGE NEW JERSEY (2519)	COMPUTER SCIENCE (0402)	General Test	July 8, 2019
July 17, 2019	COLUMBIA UNIVERSITY (2162)	COMPUTER SCIENCE (0402)	General Test	July 8, 2019
July 17, 2019	St. Joseph's College - Brooklyn Campus (2802)	COMPUTER SCIENCE (0402)	General Test	July 8, 2019

#### About Your GRE® Score Report

#### Score Reporting Policies

With the ScoreSelect® option, you can decide which test scores to send to the institutions you designate. There are three options to choose from:

- · Most Recent option Send your scores from your most recent test administration
  - . All option Send your scores from all administrations in the last five years
  - . Any option Send your scores from one OR as many test administrations in the last five years (this option is not available on test day



# **Test Taker Score Report**

**Download PDF Report** 

#### TEST TAKER SCORE REPORT

Gouthami Venkat Most Recent Tes

Address: 8-5-213/4/202 Meghadeep Apts, Padmaja Avenue, Old Bowenpally,

Registration Number

Hyderabad, Telangana, 500011 India Email: vgouthami100@gmail.com

Phone: 91-9704389445

Date of Birth: October 2, 1998

Social Security Number (Last Four Digits):

Gender: Female

Intended Graduate Major: Computer Science (0402)

#### Your Scores for the General Test Taken on November 28, 2020



#### **Your Test Score History**

#### **General Test Scores**

	Verbal Re	Verbal Reasoning Quantitative Re			
Test Date	Scaled Score	Percentile	Scaled Score	Percentile	
= =	- 22				
August 22, 2019	149	40	166	87	







### COMMON ADMISSION TEST 2019 (CAT 2019) INDIAN INSTITUTES OF MANAGEMENT

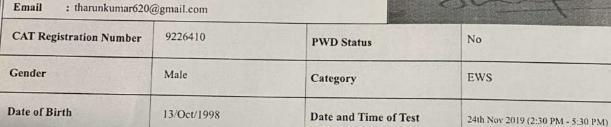


#### **CAT 2019 SCORE CARD**

Name of the Candidate: VEERABOMMA THARUN

Candidate's Contact Details: 5-84/1 main road charakonda

Town/City: charakonda District : Mahbubnagar State : Telangana



Test Day Photo

Uploaded Photo

Se	ction	Se	ection	Section		on .	
Verbal Ability & Reading Comprehension		Data Interpretation & Logical Reasoning		Quantitative Ability		y Total	
Scaled Score	Percentile	Scaled Score	Percentile	Scaled Score	Percentile	Overall Scaled Score	Overall Percentile
28.43	77.33	31.71	90.01	26.94	84.21	87.08	85.86

#### Instructions:

- 1. Only those candidates who have taken the Common Admission Test (CAT 2019) are entitled to receive the score card. Keep a print-out of this score card for your information pertaining to CAT 2019. You will not receive the score card by email or by post.
- The Overall Scaled Score is the sum of the scaled scores of the candidate in the three sections.
- Percentile refers to the percentage of candidates who receive a scaled score less than or equal to the scaled score obtained by the candidate.
- 4. IIMs and Non-IIM member institutions independently decide how to use CAT 2019 scores in line with their own selection process. The scores are to be used only for selecting the candidates to their respective Post Graduate/Fellow Programme(s) in Management.
- Detection of instances of incorrect information and process violation by a candidate at any stage will lead to disqualication of the candidate. CAT scores of such candidates who are disqualified will become null and void. Such disqualified candidates will not be allowed to appear for CAT in future. If such instances go undetected during the current selection process but are detected in subsequent years, such disqualication and the associated penalties will take place with retrospective effect.
- All queries regarding post-CAT 2019 selection process must be directed to the respective IIMs. CAT Centre will not answer post-CAT queries.
- CAT 2019 score is valid only until 31st December 2020 and is subject to the candidate meeting the minimum eligibility marks in the qualifying  $examination. The score card will be available on \underline{www.iimcat.ac.in}\ till\ 31st\ December\ 2020\ to\ download.$
- Webmail support cat2019@iimk.ac.in & cathelpdesk@iimcat.ac.in will be available till 31st March 2020.

#### Prabhas C. Matrapu

Address: House no-189 , Gulmohar Park, Serilingampally , Hyderabad, Hyderabad,

Telangana, 500019 India

**Email:** prabhaschakrava@gmail.com **Phone:** 91-8074937254

**Date of Birth:** October 23, 1998

Social Security Number (Last Four Digits):


Gender: Male

Intended Graduate Major: Data Analytics (4323)

#### Most Recent Test Date: August 12, 2019

Registration Number: 5789520 Print Date: June 8, 2021

#### Your Scores for the General Test Taken on August 12, 2019



#### **Your Test Score History**

#### **General Test Scores**

	Verbal R	Reasoning Quantitative Reasoning		Analytical Writing		
Test Date	Scaled Score	Percentile	Scaled Score	Percentile	Score	Percentile
August 12, 2019	144	22	162	78	3.0	14

#### **Subject Test Scores**

You do not have reportable test scores at this time.

#### Your Score Recipient(s)

#### **Undergraduate Institution**

Report Date	Institution (Code)	Department (Code)	Test Title	Test Date
August 21, 2019	UNIV WESTERN ONTARIO (0984)	DATA ANALYTICS (4323)	General Test	August 12, 2019



#### Prabhas C. Matrapu

Date of Birth: October 23, 1998

#### Most Recent Test Date: August 12, 2019

Registration Number: 5789520 Print Date: June 8, 2021

#### **Designated Score Recipient(s)**

Report Date	Score Recipient (Code)	Department (Code)	Test Title	Test Date
August 21, 2019	UNIV WESTERN ONTARIO (0984)	DATA ANALYTICS (4323)	General Test	August 12, 2019
August 21, 2019	UNIVERSITY OF UTAH (4853)	DATA ANALYTICS (4323)	General Test	August 12, 2019

#### About Your GRE® Score Report

#### **Score Reporting Policies**

With the ScoreSelect® option, you can decide which test scores to send to the institutions you designate. There are three options to choose from:

- Most Recent option Send your scores from your most recent test administration
- All option Send your scores from all administrations in the last five years
- Any option Send your scores from one OR as many test administrations in the last five years (this option is not available on test
  day when you select up to four FREE score reports)

Scores for a test administration must be reported in their entirety. Institutions will receive score reports that show only the scores that you selected to send to them. There will be no special indication if you have taken additional GRE tests. See the *GRE®* Information Bulletin for details. The policies and procedures explained in the Bulletin for the current testing year supersede previous policies and procedures in previous bulletins.

Scores will be sent to designated score recipients approximately 10-15 days after a computer-delivered test and 5 weeks after a paper-delivered test. If your scores are not available for any reason, you will see "Not Available" in Your Test Score History.

GRE test scores are reportable according to the following policies:

- For tests taken prior to July 1, 2016, scores are reportable for five (5) years following the testing year in which you tested (July 1 June 30). For example, scores for a test taken on May 15, 2015, are reportable through June 30, 2020. GRE scores earned prior to August 2011 are no longer reportable.
- For tests taken on or after July 1, 2016, scores are reportable for five (5) years following your test date. For example, scores for a test taken on July 3, 2016, are reportable through July 2, 2021.

Note: Score recipients will only receive scores from test administrations that you have selected to send to them.

#### Percentile Rank (% Below)

A percentile rank for a test score indicates the percentage of test takers who took that test and received a lower score. Regardless of when the reported scores were earned, the percentile ranks for General Test and Subject Test scores are based on the scores of all test takers who tested within the most recent three-year period.

#### Retaking a GRE Test

You can take the *GRE*® General Test *once every 21 days*, up to *five times* within any continuous rolling 12-month period (365 days). This applies even if you canceled your scores on a test taken previously. You can take the paper-delivered GRE General Test and *GRE*® Subject Tests as often as they are offered.

Note: This policy will be enforced even if a violation is not immediately identified (e.g., inconsistent registration information) and test scores have been reported. In such cases, the invalid scores will be canceled and score recipients will be notified of the cancellation. Test fees will be forfeited.





Prabhas C. Matrapu

Date of Birth: October 23, 1998

#### Most Recent Test Date: August 12, 2019

Registration Number: 5789520 Print Date: June 8, 2021

#### **For More Information**

For information about interpreting your scores, see Interpreting Your GRE Scores at <a href="www.ets.org/gre/understand">www.ets.org/gre/understand</a>.

For detailed information about your performance on the Verbal Reasoning and Quantitative Reasoning sections of the computer-delivered GRE General Test, access the free GRE Diagnostic Service from your ETS account. This service includes a description of the types of questions you answered right and wrong, the difficulty level of each question, and the time spent on each question. This service is available approximately 15 days after your test administration and for six months following your test administration.

If you have any questions concerning your score report, email GRE Services at **gre-info@ets.org** or call 1-609-771-7670 or 1-866-473-4373 (toll free for test takers in the U.S., U.S. Territories and Canada) between 8 a.m. and 7:45 p.m. (New York Time).

#### Keerthana Reddy Varakala

Address: Hno.28-1023 Vidyanagar colony, Miryalguda , Nalgonda, Hyderabad,

Telangana, 508207 India

Email: keerthanavarakala@gmail.com

Phone: 91-9515365965 Date of Birth: April 17, 1998

Social Security Number (Last Four Digits):

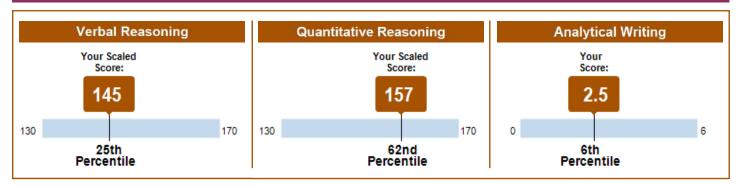
Gender: Female

Intended Graduate Major: Computer Science (0402)

#### Most Recent Test Date: May 3, 2020

Registration Number: 7316241 Print Date: January 27, 2021

#### Your Scores for the General Test Taken on May 3, 2020



#### **Your Test Score History**

#### **General Test Scores**

	Verbal R	rbal Reasoning Quantitative Reasoning Analytical Writing		Quantitative Reasoning		l Writing
Test Date	Scaled Score	Percentile	Scaled Score	Percentile	Score	Percentile
May 3, 2020	145	25	157	62	2.5	6

#### **Subject Test Scores**

You do not have reportable test scores at this time.

#### Your Score Recipient(s)

#### **Undergraduate Institution**

Report Date	Institution (Code)	Department (Code)	Test Title	Test Date
. topoit Date	montanon (Couc)	Dopartinont (Codo)	100111110	. oot Buto

Most Recent Test Date: May 3, 2020

#### Keerthana Reddy Varakala

Date of Birth: April 17, 1998RegistrationPrint Date

Registration Number: 7316241 Print Date: January 27, 2021

#### **Designated Score Recipient(s)**

Report Date	Score Recipient (Code)	Department (Code)	Test Title	Test Date
May 13, 2020	OAKLAND UNIVERSITY (1497)	DATA ANALYTICS (4323)	General Test	May 3, 2020
May 13, 2020	UNIV WISCONSIN RIVER FALLS (1918)		General Test	May 3, 2020
May 13, 2020	University Illinois Urbana Champaign All Grad Programs (1836)		General Test	May 3, 2020
May 13, 2020	University of Missouri St Louis (6889)		General Test	May 3, 2020

#### About Your GRE® Score Report

#### **Score Reporting Policies**

With the ScoreSelect® option, you can decide which test scores to send to the institutions you designate. There are three options to choose from:

- Most Recent option Send your scores from your most recent test administration
- All option Send your scores from all administrations in the last five years
- Any option Send your scores from one OR as many test administrations in the last five years (this option is not available on test
  day when you select up to four FREE score reports)

Scores for a test administration must be reported in their entirety. Institutions will receive score reports that show only the scores that you selected to send to them. There will be no special indication if you have taken additional GRE tests. See the *GRE®* Information Bulletin for details. The policies and procedures explained in the Bulletin for the current testing year supersede previous policies and procedures in previous bulletins.

Scores will be sent to designated score recipients approximately 10-15 days after a computer-delivered test and 5 weeks after a paper-delivered test. If your scores are not available for any reason, you will see "Not Available" in Your Test Score History.

GRE test scores are reportable according to the following policies:

- For tests taken prior to July 1, 2016, scores are reportable for five (5) years following the testing year in which you tested (July 1 June 30). For example, scores for a test taken on May 15, 2015, are reportable through June 30, 2020. GRE scores earned prior to August 2011 are no longer reportable.
- For tests taken on or after July 1, 2016, scores are reportable for five (5) years following your test date. For example, scores for a test taken on July 3, 2016, are reportable through July 2, 2021.

Note: Score recipients will only receive scores from test administrations that you have selected to send to them.

#### Percentile Rank (% Below)

A percentile rank for a test score indicates the percentage of test takers who took that test and received a lower score. Regardless of when the reported scores were earned, the percentile ranks for General Test and Subject Test scores are based on the scores of all test takers who tested within the most recent three-year period.





#### Keerthana Reddy Varakala

Date of Birth: April 17, 1998

#### Most Recent Test Date: May 3, 2020

Registration Number: 7316241 Print Date: January 27, 2021

#### Retaking a GRE Test

You can take the *GRE*® General Test *once every 21 days*, up to *five times* within any continuous rolling 12-month period (365 days). This applies even if you canceled your scores on a test taken previously. You can take the paper-delivered GRE General Test and *GRE*® Subject Tests as often as they are offered.

Note: This policy will be enforced even if a violation is not immediately identified (e.g., inconsistent registration information) and test scores have been reported. In such cases, the invalid scores will be canceled and score recipients will be notified of the cancellation. Test fees will be forfeited.

#### For More Information

For information about interpreting your scores, see Interpreting Your GRE Scores at <a href="www.ets.org/gre/understand">www.ets.org/gre/understand</a>.

For detailed information about your performance on the Verbal Reasoning and Quantitative Reasoning sections of the computer-delivered GRE General Test, access the free GRE Diagnostic Service from your ETS account. This service includes a description of the types of questions you answered right and wrong, the difficulty level of each question, and the time spent on each question. This service is available approximately 15 days after your test administration and for six months following your test administration.

If you have any questions concerning your score report, email GRE Services at **gre-info@ets.org** or call 1-609-771-7670 or 1-866-473-4373 (toll free for test takers in the U.S., U.S. Territories and Canada) between 8 a.m. and 7:45 p.m. (New York Time).

#### Shreya Nelakonda

Address: Villa28, Poulomi Aristos, Kokapet, Hyderabad, Telangana, 500075 India

Email: n.shreyyaa20@gmail.com Phone: 91-9573827922

Date of Birth: September 20, 1998 Social Security Number (Last Four Digits):


Gender: Female

Intended Graduate Major: Undecided (0000)

#### Most Recent Test Date: July 10, 2019

Registration Number: 5764713 Print Date: June 13, 2021

#### Your Scores for the General Test Taken on July 10, 2019



#### **Your Test Score History**

#### **General Test Scores**

	Verbal R	Verbal Reasoning Quantitative Reasoning		Analytical Writing		
Test Date	Scaled Score	Percentile	Scaled Score	Percentile	Score	Percentile
July 10, 2019	151	50	161	75	3.5	38

#### **Subject Test Scores**

You do not have reportable test scores at this time.

#### Your Score Recipient(s)

#### **Undergraduate Institution**

	Report Date	Institution (Code)	Department (Code)	Test Title	Test Date
--	-------------	--------------------	-------------------	------------	-----------

Note: This report is not valid for transmission of scores to an institution.

Most Recent Test Date: July 10, 2019

#### Shreya Nelakonda

Registration Number: 5764713 Print Date: June 13, 2021

#### **Designated Score Recipient(s)**

Date of Birth: September 20, 1998

Report Date	Score Recipient (Code)	Department (Code)	Test Title	Test Date
July 19, 2019	STANFORD UNIVERSITY (4704)	COMPUTER SCIENCE (0402)	General Test	July 10, 2019
July 19, 2019	SUNY BUFFALO STATE (2533)	COMPUTER SCIENCE (0402)	General Test	July 10, 2019
July 19, 2019	UC BERKELEY MS INFRM DATA SCI (1634)	COMPUTER SCIENCE (0402)	General Test	July 10, 2019
July 19, 2019	UNIV DALLAS (6868)	COMPUTER SCIENCE (0402)	General Test	July 10, 2019

#### About Your GRE® Score Report

#### **Score Reporting Policies**

With the ScoreSelect® option, you can decide which test scores to send to the institutions you designate. There are three options to choose from:

- Most Recent option Send your scores from your most recent test administration
- All option Send your scores from all administrations in the last five years
- Any option Send your scores from one OR as many test administrations in the last five years (this option is not available on test
  day when you select up to four FREE score reports)

Scores for a test administration must be reported in their entirety. Institutions will receive score reports that show only the scores that you selected to send to them. There will be no special indication if you have taken additional GRE tests. See the *GRE®* Information Bulletin for details. The policies and procedures explained in the Bulletin for the current testing year supersede previous policies and procedures in previous bulletins.

Scores will be sent to designated score recipients approximately 10-15 days after a computer-delivered test and 5 weeks after a paper-delivered test. If your scores are not available for any reason, you will see "Not Available" in Your Test Score History.

GRE test scores are reportable according to the following policies:

- For tests taken prior to July 1, 2016, scores are reportable for five (5) years following the testing year in which you tested (July 1 –
  June 30). For example, scores for a test taken on May 15, 2015, are reportable through June 30, 2020. GRE scores earned prior to
  August 2011 are no longer reportable.
- For tests taken on or after July 1, 2016, scores are reportable for five (5) years following your test date. For example, scores for a test taken on July 3, 2016, are reportable through July 2, 2021.

Note: Score recipients will only receive scores from test administrations that you have selected to send to them.

#### Percentile Rank (% Below)

A percentile rank for a test score indicates the percentage of test takers who took that test and received a lower score. Regardless of when the reported scores were earned, the percentile ranks for General Test and Subject Test scores are based on the scores of all test takers who tested within the most recent three-year period.





#### Shreya Nelakonda

Date of Birth: September 20, 1998

#### Most Recent Test Date: July 10, 2019

Registration Number: 5764713 Print Date: June 13, 2021

#### Retaking a GRE Test

You can take the *GRE*® General Test *once every 21 days*, up to *five times* within any continuous rolling 12-month period (365 days). This applies even if you canceled your scores on a test taken previously. You can take the paper-delivered GRE General Test and *GRE*® Subject Tests as often as they are offered.

Note: This policy will be enforced even if a violation is not immediately identified (e.g., inconsistent registration information) and test scores have been reported. In such cases, the invalid scores will be canceled and score recipients will be notified of the cancellation. Test fees will be forfeited.

#### For More Information

For information about interpreting your scores, see Interpreting Your GRE Scores at <a href="www.ets.org/gre/understand">www.ets.org/gre/understand</a>.

For detailed information about your performance on the Verbal Reasoning and Quantitative Reasoning sections of the computer-delivered GRE General Test, access the free GRE Diagnostic Service from your ETS account. This service includes a description of the types of questions you answered right and wrong, the difficulty level of each question, and the time spent on each question. This service is available approximately 15 days after your test administration and for six months following your test administration.

If you have any questions concerning your score report, email GRE Services at **gre-info@ets.org** or call 1-609-771-7670 or 1-866-473-4373 (toll free for test takers in the U.S., U.S. Territories and Canada) between 8 a.m. and 7:45 p.m. (New York Time).

#### Paul Sampson Ledala

Address: 4-1-62/1/1A, Street 13, Snehapuri Colony, Nacharam, Hyderabad, 500076

India

Email: paul.samps.ledala@gmail.com

Phone: 91-9704024984 Date of Birth: July 7, 1998

Social Security Number (Last Four Digits):

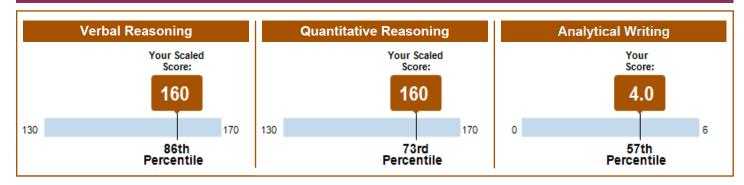
Gender: Male

Intended Graduate Major: Undecided (0000)

#### Most Recent Test Date: September 10, 2019

Registration Number: 6100942 Print Date: November 25, 2019

### Your Scores for the General Test Taken on September 10, 2019



#### **Your Test Score History**

#### **General Test Scores**

	Verbal Reasoning		Quantitative Reasoning		Analytical Writing	
Test Date	Scaled Score	Percentile	Scaled Score	Percentile	Score	Percentile
September 10, 2019	160	86	160	73	4.0	57

#### **Subject Test Scores**

You do not have reportable test scores at this time.

#### Your Score Recipient(s)

#### **Undergraduate Institution**

Report Date	Institution (Code)	Department (Code	) Test Title	Test Date
Report Date	montunion (Code)	Department (Code	) lest litte	lesi Date



#### **ROSHNI GADDAM**

**Address:** FLAT 18-601, MYHOME VIHANGA APTS, FINANCIAL DISTRICT, GACHIBOWLI, HYDERABAD, TELANGANA, 500032 India

**Email:** roshnigaddam@gmail.com **Phone:** 9 1 - 8 8 8 6 4 0 1 1 9 8 **Date of Birth:** October 23, 1998

Social Security Number (Last Four Digits):

Gender: Female


**Intended Graduate Major:** Computer Science (0 4 0 2 )

#### Most Recent Test Date: August 22, 2019

Registration Number: 5 8 7 9 1 5 4

Print Date: August 31, 2019

#### Your Scores for the General Test Taken on August 22, 2019



#### **Your Test Score History**

#### **General Test Scores**

	Verbal Reasoning		Quantitative Reasoning		Analytical Writing	
TestDate	ScaledScore	Percentile	ScaledScore	Percentile	Score	Percentile
August22, 2019	153	60	159 and	70	3.5	39
July4, 2019	146	29	157 and	64	4.0	57

#### **Subject Test Scores**

You do not have reportable test scores at this time.

#### Your Score Recipient(s)

#### **Undergraduate Institution**

Report Date	Institution (Code)	Department (Code)	Test Title	Test Date

# Centralized Counselling for M. Tech./M. Arch./M. Plan. Admissions

CCMT - 2019 [National Spot Round] (Coordinated by NIT, Rounkella)

DOWNLOAD WSR FROMSTOWAL ADMISSION LETTER (NATIONAL SPOT ROUND)

AND DATES DETAILS			
GATE Registration D	ME19327126068	GATE Score :	520
GKTE Examination Year	2019	6A/E Exercination Paper Name.	Mechanical Engineering (ME)
Candidate's Name	ANURAG PADAMATI	GATE Naks out of 100:	41.39
Figher's Name	PADAMATI POGRIJANANOA RACI	Mothers Name:	KONAKANCLA NEERAJA
Date of Birth	18,03/1997	Carda :	Mula
Category:	080-NCL	Person with Disability (PvC)	NO.
Nationality	NOIAN		
QUALIFYING DEGREE DETAILS			
Qualifying Degree Pensing Status	Person	Near of Fansing or Appealing :	2018
Quilifying Dayree	B.E./B.Tiech.	Qualitying discipline Name:	B.E. B.Tech. in Wechanical Engineering
kalifying Result Proparation Wode	CGPA	CGPA out of 10	8.19
CGPA Maximum Point Scale:	10	Candidate Entered COPA Value	8.19
ALLOTMENT DETAILS			
institute	National Institute of Technology, Warengal	PG Programme:	Computer Integrated Manufacturing
Alotted Seat Type	OBC-NCL	Group III :	01)
ISR REGISTRATION AND PARTY	CIPATION FEE:		
Transactor No.	CPT3829076	Transaction Cuts:	11/07/2019
Transaction Amount	42500	Merchant Reference Number :	ME198271260681902

Based on your GATE score and choices of PG programs, you have been provisionally allotted a seet in the PG program and institute as mentioned above.

- You are required to report at allotted PI for verification/admission as per the schedule mentioned in Assexure I of information brechare.
   For further update visit <a href="http://comt.sic.in">http://comt.sic.in</a>

COMT

(No signature required, since it is a computer generated letter.)

# Ananya Sangineni

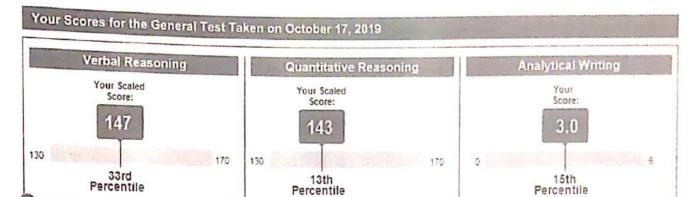
Address: 903, PEGASUS block, MeenakshiSkyLounge, Hitex-500084, Hyderabad, Telangana, 500084 India

Email: ananya.sangineni@gmail.com Phone: 91-9177729629 Date of Birth: February 7, 1998 Social Security Number (Last Four Digits): Gender: Female

Intended Graduate Major: Biotechnology (0226)

#### Most Recent Test Date: October 17, 2019

Registration Number, 5249139 Print Date: December 5, 2019



#### **Your Test Score History**

#### **General Test Scores**

	Verbal Re	asoning	Quantitative	Reasoning	Analytic	al Writing
Test Date	Scaled Score	Percentile	Scaled Score	Percentile	Score	Percentile
October 17, 2019	147	33	143	13	3.0	15

#### Subject Test Scores

You do not have reportable test scores at this time.

Your Score Rec	cipient(s)			
O Undergraduate Ir	estitution			
Report Date	Institution (Code)	Department (Code)	Test Title	Test Date
Designated Score	e Recipient(s)			
Report Date	Score Recipient (Code)	Department (Code)	Test Title	Test Date
October 30, 2019	Univ Illinois Chicago (1851)	ANY DEPARTMENT NOT LISTED (5199)	General Test	October 17, 2019



Graduate Aptitude Test in Engineering

#### Name

#### BANGARU ARVIND

Registration Number

BT20S31404252

Examination Paper

Biotechnology (BT)



Marks out of 100\*

55.33

Qualifying Marks\*\*

27.6

20.4

All India Rank in this paper

71

Number of Candidates appeared in this paper

SCISTIPWD OBC (NCL) GEN/EWS

10313

**GATE Score** 

709

Valid from March 18, 2020 to March 17, 2023

Normalized marks for Civil Engineering and Mechanical Engineering Papers

30.7

\*\* A candidate is considered qualified if the marks secured are greater than or equal to the qualifying marks mentioned for the category for which valid category certificate, if applicable, is produced along with this scorecard

Qualified

March 18, 2020

Prof. B. R. Chahar

Organizing Chairman, GATE 2020 (on behalf of NCB - GATE, for MHRD)



87e5ecfb3eed12a6d29e1351e916180b

Qualifying in GATE 2020 does not guarantee either an admission to a post-graduate programme or a scholarship/assistantship. Admitting institutes may conduct further tests or interviews for final selection.

In the GATE 2020, the qualifying marks for a general category candidate in each paper is  $\mu + \sigma$  or 25 marks (out of 100), whichever is greater, where  $\mu$  is the mean and  $\sigma$  is the standard deviation of marks of all the candidates who appeared in the paper. The qualifying marks for OBC(NCL) and SC/ST/PwD candidates are 90% and two-third of a general category candidate in the paper respectively.

The GATE 2020 score was calculated using the formula



GATE Score =  $S_q + (S_t - S_q) \frac{(M - M_q)}{(\overline{M}_t - M_q)}$ 

M is marks (out of 100) obtained by the candidate in the paper

 $M_a$  is the qualifying marks for general category candidate in the paper

 $\overline{M}_{i}$ , is the mean of marks of top 0.1% or top 10 (whichever is greater) of the candidates who appeared in the paper (in case of multi-session papers including all sessions)

 $S_q = 350$ , is the score assigned to  $M_q$ 

 $S_t = 900$ , is the score assigned to  $\overline{M}_t$ 

In multi-session (Civil Engineering and Mechanical Engineering) papers, the normalized mark of  $j^{th}$  candidate in the  $i^{th}$  session  $\tilde{M}_{tt}$  was computed using the formula

 $\widehat{M}_{ij} = \frac{\overline{M}_{t}^{g} - M_{q}^{g}}{\overline{M}_{ti} - M_{to}} (M_{ij} - M_{tq}) + M_{q}^{g}$ 

 $M_{II}$  is the actual marks obtained by the  $j^{th}$  candidate in  $i^{th}$  session

 $\vec{M}_{L}^{g}$  is the average marks of the top 0.1% of the candidates considering all sessions

 $M_a^g$  is the sum of mean and standard deviation marks of the candidates in the paper considering all sessions

 $\vec{M}_{tt}$  is the average marks of the top 0.1% of the candidates in the  $l^{th}$  session

 $M_{tq}$  is the sum of the mean marks and standard deviation of the  $t^{th}$  session

Note: This report is not valid to there thesion of source to be equipment

## Arvind Bangaru

Most Recent Test Date: December 11, 2019

Address: LIG-A-33, DR. A. S. RAO NAGAR, ECIL POST, HYDERABAD Telangana. 500067 india

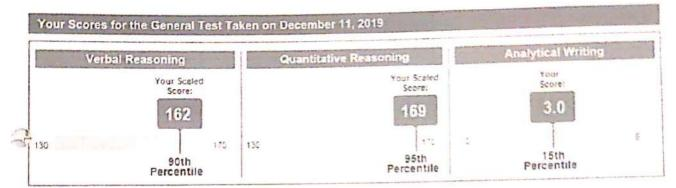
Registration Number, 6731356 Print Date, January 6, 2020

Email: estavrionto@gmail.com Phone: 91-6281540913 Date of Birth: October 31, 1999 Social Security University

Social Security Number (Last Four Digits):

Gender: Male

Intended Graduate Major: Bicinformatics (0224)



#### Your Test Score History

#### **General Test Scores**

	Verbal Re	asoning	Quantitative Reasoning		Analytical Writing	
Test Date	Scaled Score	Percentile	Scaled Score	Percentile	Score	Percentile
December 11, 2019	162	90	169	95	3.0	15
December 11, 2019	13.4					

#### **Subject Test Scores**

You do not have reportable test scores at this time.

#### Your Score Recipient(s)

Undergraduate Institution

Report Date Institution (Code)

Department (Code)

Test Title

**Test Date** 



#### Test Taker Score Report

Name: bangaru, arvind

Last (Fernity/Surname) Name Fest (Given) Name Middle Name

Email: estavrionto@gmail.com

Gender: M

Appointment Number: 3671 8111 9126 6884

Date of Birth: October 31, 1999 Test Date: November 09, 2019

bangaru, arvind LIG-A-33 DR. A. S. RAO NAGAR, ECIL POST HYDERABAD, Telangana 500062 India



Inst. Code Dept. Code
4107 74
4837 74
0982 74
4833 74

Country of Birth: India

Native Language: Telugu

Test Center: STN10910A - ANCONS International - Hyderabad

Test Center Country: India


Security Identification

ID Type: PASSPORT

ID No.: xxxxxxxxxxxxxxxxxxxxx3340

Issuing Country: India

THIS IS A PDF SCORE REPORT, DOWNLOADED AND PRINTED BY THE TEST TAKER.





A total score is not reported when one or more sections have not been administered Expired scores are not included in MyBest \*\* calculations.

97-97



**ACADEMIC** 

NOTE Admission to undergraduate and post graduate courses should be based on the ACADEMIC Reading and Writing Medicies GENERAL TRAINING Reading and Writing Medicies are not designed to test the full range of language skills required for scademic purposes it is recommended that the candidate's language ability as indicated in this Test Report Form be re-assessed after two years from the date of the less it is recommended that the candidate's language ability as indicated in this Test Report Form be re-assessed after two years from the date of the less it.

Centre Number	mber IN001 Date 19/OCT/2019			Candidate Number	236639				
Candidate De	tails								
Family Name	DACHA			1 41	1000				
First Name	BRINDA	RINDA							
Candidate ID	Z4604646	4604646							
Date of Birth	25/10/1998		Sex (M/F)	Scheme Code	Private Candidate				
Country or Region of Origin	on								
Country of Nationality	INDIA								
First Language	ENGLISH								
Test Results Listening 7.0	Reading 7	Writing	6.5 Speaking	7.0 Overall Band Score	7.0 CEFR Level C1				
dministrator C	Comments			Centre stamp	Validation stamp				
			Iministrator's gnature 11/12/2019	Test Report Form Number	9IN236639DACB001A				







ALAGEMIC

Centre Number	IN525	Date 27/JAN/2020	Candidate Number	008109		
Candidate De	tails			7,1		
Family Name GUDÜRU						
rst Name	GAYATHRI					
Candidate ID	Z5001617,					
Date of Birth	20/10/1999	Sex (M/F) F	Scheme Code	Private Candidate		
Country or Region of Origin	n					
Country of Nationality	IÑDÍA .					
First Language	TELUGU					
Test Results.		1 100				
Listening 7.5	Reading 6.0	Writing 6.0 Speaking	6.0 Score	CEFR Level		
Administrator C	omments		Centre stamp	Validation stamp		
			Zidp	(IELTS)		
		4.	1N525	Contraction of the second		
				2m/-		
		Administrator's Signature				
		, I to the second secon		ACT THE RESERVE AND ADDRESS OF THE PARTY OF		





BRITISH Sidp Cambridge Assessment English

**ACADEMIC** 

NOTE Admission to undergraduate and post graduate courses should be based on the ACADEMIC Reading and Writing Modules.

GENERAL TRAINING Reading and Writing Modules are not designed to test the full range of language skills required for academic purposes. It is recommended that the candidate's language ability as indicated in this Test Report Form be re-assessed after two years from the date of the test.

Centre Number	IN855	Date	18/JAN/2020		Candidate Numb	er 413058
Candidate Deta	ails					
Family Name	BANALA			100 AU		
First Name	MEENAKSHI					
Candidate ID	J5371124					
Pale of Birth	13/06/1999		Sex (M/F)	F	Scheme Code	Private Candidate
Country or Region of Origin						
Country of Nationality	INDIA					
First Language	ENGLISH					
Test Results					•	
Listening 8.0	Reading 7.0	Writing	6.0 Speaking	6.5	Overall Band Score	70 CEFR Level C1
Administrator Comr	nents			Cen	tre stamp	Validation stamp
				(IEI	Lis test centres	IELTS E





Date

Administrator's Signature

31/01/2020



Test Report Form

Number

19IN413058BANM855A

Mountation Welcome, Brochure Priyanka Kaul Documents FOR **GATE 2019 Result** Application Important Name Dates PRIYANKA KAUL Eligibility Registration FAQS Number Important BT19S41404239 Notice Gender NEW Phang: Female **Examination Paper** Biotechnology (BT) Marks out 29.00 of 100# Qualifying 35.92.3 Marks## GeneralC (NCL) 23.9 SC/ST/PWD





pgecet.tsche.ac.in/TSPGECET/PG







# TSPGECET - 2020 RANK CARD :: OSMANIA UNIVERSITY HYDERABAD



Hall Ticket No.

: 9101041219

Candidate's Name : SUMERA FAIZ

Father's Name

: MOHD FAIZUDDIN

Test Paper

: BIO-TECHNOLOGY

Marks Obtained : 52

Rank

: 12

Percentile : 85.8824

Community BC\_E

Date of Birth 16/07/1998









CONVENER TS PGECET-2020

airtel

101 2 all 40% # 1 4 48 PM





pgecet.tsche.ac.in/TSI







**ACADEMIC** 

NOTE

Admission to undergraduate and post graduate courses should be based on the ACADEMIC Reading and Writing Modules.

GENERAL TRAINING Reading and Writing Modules are not designed to test the full range of language skills required for academic purposes.

It is recommended that the candidate's language ability as indicated in this Test Report Form be re-essessed after two years from the date of the test.

Centre Number

IN001

Date

14/SEP/2019

Candidate Number

201291

Candidate Details	Car	ndi	ida	te	D	e'	tai	IS
-------------------	-----	-----	-----	----	---	----	-----	----

Family Name

PAMIDI

CHAITANYA KRISHNA

Candidate ID

First Name

N4668525



Date of Birth

23/05/1998

Sex (M/F)

M

Scheme Code

Private Candidate

Country or Region of Origin

Country of Nationality

INDIA

First Language

TELUGU

#### **Test Results**

Listening

8.5

Reading



Writing



Speaking



Overall Band Score

8.0

CEFR Level

Validation stamp

TIONST



**Administrator Comments** 

Administrator's Signature

Date

25/09/2019



Test Report Form Number

19IN201291PAMC001A







# **IELTS**

16-175

# **Test Report Form**

**ACADEMIC** 

NOTE Admission to undergraduate and post graduate courses should be based on the ACADEMIC Reading and Writing Modules.

GENERAL TRAINING Reading and Writing Modules are not designed to test the full range of language skills required for academic purposes.

It is recommended that the candidate's language ability as indicated in this Test Report Form be re-assessed after two years from the date of the test.

Centre Number	IN001	Date	14/DEC/2019	Candidate Number	294263
Candidate Det	ails				
Family Name	MERUGULA				
First Name	SUMANTH NAIDU			20.4	
Candidate ID	T8352829				
Date of Birth	01/04/1999		Sex (M/F) M	Scheme Code	Private Candidate
Country or Region of Origin	n				
Country of Nationality	INDIA				
First Language	TELUGU				
Test Results Listening 8.5	Reading %.	ស្តុ Writing	6:5 Speaking	7.0 Overall Band 7 Score	.5 CEFR Level C1
Administrator Co	omments			Centre stamp	Validation stamp
		Ad	ministrator's	BRITISH IS IN THE PROPERTY OF	-L_
And		Siç Date	28/12/2019	Test Report Form Number	IIN294263MERS001A







Candidate Name ABDUL IRFAN MOHAMMED Candidate Number 005431 Centre Number **800AI Test Date** 07 Jun 2021

OverAll 7.5

Listening 8.0

Writing 6.0

Reading 8.5

Speaking 6.5

Your official test report will be posted to you 13 days after the test. Please note the preview of your IELTS result cannot be used as official confirmation of your test result.

## Overall Band Score

Overall

7.5

Good User

Test

Score

Your result explained

Listening

8.0

Reading

8.5

Test takers at Band 8 can typically follow extended speech involving complex and detailed argumentation. They can identify and process language and grammar automatically, and so are able to concentrate on the development of the overall meaning of what is said by a speaker or speakers. They can understand a wide range of vocabulary, including idiomatic language and fixed phrases or unusual collocations, as well as technical and academic language.

Test takers at Band 8.5 can typically deal effectively with a variety of factual and opinionbased texts that are often complex and dense with information. They are skilled at using their very wide vocabulary knowledge to create meaning, from sentence level to text level, on a range of general, specialised, and technical topics. They are good at following complex arguments and distinguishing between main ideas and supporting details, and at understanding attitude, opinion and implication. They are good at using appropriate reading strategies, such as skimming and scanning, and at synthesizing information and drawing inferences.

The test taker has operational command of the language, though with occasional inaccuracies, inappropriate usage and misunderstandings in some situations. They generally handle complex language well and understand detailed reasoning. Advice to improve your score Listen to discussion programmes, especially those on abstract topics you're less familiar with, without pausing or repeating the recording. Try to predict how the conversation might develop, then see if you're correct. Make it a point to notice how the speakers express and qualify their opinions, noting ways they say things that make their arguments particularly effective. Where speakers have different points of view, notice how they respond to one another's comments. Use strategies to infer ideas and meanings that are not directly stated. Afterwards, try to reconstruct the discussion to yourself, to check how much you have understood. Your reading skills are already quite good. Continue to develop your awareness of how to read different types of texts differently. What features does that particular type of text typically have? How is information structured and arranged in such texts? Use your knowledge of these and approach the reading task in an appropriate way. Limit the amount of time you give yourself to read a text. As an exercise, try to find several texts on the same topic so that you can compare opinions, views, definitions and conceptualisations of ideas. Academics often make fine distinctions, so see if you can determine these. You may even try to see if you can capture those differences by writing a

one sentence summary.

**ACADEMIC** 

NOTE

Admission to undergraduate and post graduate courses should be based on the ACADEMIC Reading and Writing Modules.

GENERAL TRAINING Reading and Writing Modules are not designed to test the full range of language skills required for academic purposes.

It is recommended that the candidate's language ability as indicated in this Test Report Form be re-assessed after two years from the date of the test

002281 Centre Number IA062 Candidate Number Date 26/OCT/2019 Candidate Details CHINNARIGARI Family Name MADHUMITHA First Name T0610110 Candidate ID **Private Candidate** Scheme Code Date of Birth 13/11/1998 Sex (M/F) Country or Region of Origin Country of INDIA Nationality TELUGU First Language **Test Results** Overall CEFR C1 Speaking 6.5 Band 7.0 7.0 Writing Reading 7.5 Listening 7.0 Level Score Validation stamp Centre stamp **Administrator Comments** 4062 Administrator's Signature Test Report Form 31/10/2019 Date 19IA002281CHIM062A Number







**IELTS** 

16-005

### **Test Report Form**

**ACADEMIC** 

NOTE Admission to undergraduate and post graduate courses should be based on the ACADEMIC Reading and Writing Modules.

GENERAL TRAINING Reading and Writing Modules are not designed to test the full range of language skills required for academic purposes.

It is recommended that the candidate's language ability as indicated in this Test Report Form be re-assessed after two years from the date of the test.

069949 IN855 Candidate Number Date 15/OCT/2020 Centre Number Candidate Details LINGAMPALLY Family Name BHAVANA First Name N7337280 Candidate ID Private Candidate Scheme Code F Sex (M/F) Date of Birth 26/04/1999 Country or Region of Origin Country of INDIA Nationality First Language HINDI **Test Results** Overall CEFR C1 Band 7.0 6.5 Writing 6.5 Speaking 7.0 Listening Reading 7.0 Level Score Validation stamp Administrator Comments Centre stamp MICHS N855 Administrator's Signature Test Report Form Date 28/10/2020 20IN069949LINB855A

Number

**IELTS** 

16-016

## **Test Report Form**

NOTE

Admission to undergraduate and post graduate courses should be based on the ACADEMIC Reading and Writing Modules.

It is recommended that the candidate's language ability as indicated in this Test Report Form be re-assessed after two years from the date of the test. Centre Number Date 26/OCT/2019 Candidate Number 293694 **Candidate Details** BEEMIDI Family Name SHIVANI SHRADDHA First Name T6145288 Candidate ID Date of Birth 18/08/1999 Sex (M/F) F Scheme Code Private Candidate Country or Region of Origin Country of INDIA Nationality TELUGU First Language **Test Results** Overall CEFR Listening Reading Writing Speaking Band Level Score Centre stamp Validation stamp Administrator Comments N855 Administrator's Signature Test Report Form 19IN293694BEES855A 09/11/2019 Number Date BRITISH Sidp English
COUNCIL

**ACADEMIC** 

NOTE Admission to undergraduate and post graduate courses should be based on the ACADEMIC Reading and Writing Modules.

It is recommended that the candidate's language ability as indicated in this Test Report Form be re-assessed after two years from the date of the test.

Centre Number

IN525

Candidate Details  Family Name MONIGARI  First Name NAVANEETH  Candidate ID M5795856	
First Name NAVANEETH	
	De Constitution of the Con
Candidate ID M5795856	
	1
Date of Birth 21/05/1999 Sex (M/F) M Scheme Code Private	Candidate
Country or Region of Origin	
Country of Nationality INDIA	
First Language TELUGU	
Test Results	
	CEFR Level C1
Administrator Comments Centre stamp Valid	dation stamp
LELTS TEST CENTRES  /N525	IELTS AND THE PROPERTY OF THE

Date

30/01/2021

Administrator's Signature

> Test Report Form Number

20IN004828MONN525A

# **IELTS**

# **Test Report Form**

ACADEMIC

GENERAL T	RAINING Roading and Writing and that the candidate's lar	duate courses should be ng Modulos are <b>not</b> desi nguage ability as indicat	e based on the ACADEMIC Igned to tost the full renge o ed in this Test Report Form	Reading and Writing Modules. I languago skills required for aca be re-assessed <b>after two years</b>	ndemic purposes. s from the date of the lest	
Centre Number	IN525	Date	15/OCT/2020	Candidate No		303
Candidate De	tails					
Family Name	BHUKYA					
First Name	PURNIMA					
Candidate ID	S9239188					
Date of Birth	14/07/1998		Sex (M/F)	F Scheme Co	ode Private Ca	ındidate
Country or Region of Origin	1					
Country of Nationality	INDIA					
First Language	TELUGU					
Test Results						
Listening 7.5	Reading 7.0	Writing	6.0 Speaking	Overall Band Score	7.0 CE Lev	
Administrator Co	mments			Centre stamp		ion stamp
				LELTS TEST CENTR	ES	LTS
			ninistrator's nature		2my	
		Date	17/10/2020	Test Report Form Number	20IN002303BI	HUP525A

# 16-169

# Test Report Form

	1 10 10	 
ACADEMIC	8 2 6	1000

-	Admission to directly account and post graduate
-	Admission to be designed and post graduate courses should be based on the ACADEMIC Reading and Writing Modules  It is recommended that the candidate's language ability as indicated in this Test Report Form he to a season street for a cademic purposes.
	GENERAL I HAMMING Reading and Writing Man I
	and add that the are the second of the ACADEMIC Posting
	It is recommended that the candidate's language ability as indicated in this Test Report Form by massering to the candidate's language ability as indicated in this Test Report Form by massering required for academic purposes.
	anguage ability as in a second test the full range of the
. **	as indicated in the T in language skills required for academic numbers
	IIIII I I IIII I I I I I I I I I I I I
	Toport Form be to asserted after two seconds of the date of the test

Centre Number IA062 Date 26/OCT/2019 Candidate Number 002282 Candidate Details MANDADAPU Family Name SAI VIKAS First Name T4778459 Candidate ID Date of Birth 05/01/1999 Sex (M/F) Scheme Code Private Candidate Country or Region of Origin Country of INDIA Nationality **TELUGU** First Language **Test Results** Overall Listening Writing CEFR 8.5 Reading 8.0 Speaking Band Level Score Administrator Comments Centre stamp Validation stamp

> Administrator's Signature

Date

29/12/2020

Test Report Form Number

191A0022B2MANS062A







**IELTS** 

16-162

### **Test Report Form**

NOTE

Admission to undergraduate and post graduate courses should be based on the ACADEMIC Reading and Writing Modules.

It is recommended that the candidate's language ability as indicated in this Test Report Form be re-assessed after two years from the date of the test. **ACADEMIC** Centre Number IA008 Date 26/APR/2021 003261 Candidate Number **Candidate Details** DUGYALA Family Name First Name NIKHIL Candidate ID T4833220 Date of Birth 20/05/1999 Sex (M/F) M Scheme Code Private Candidate Country or Region of Origin Country of INDIA Nationality **TELUGU** First Language Test Results Overall **CEFR** Listening 8.0 Reading 7.0 Writing 6.5 Speaking 6.5 Band 7.0 C1 Level Score pinistrator Comments Centre stamp Validation stamp Administrator's Signature **Test Report Form** 28/04/2021 21IA003261DUGN008A Date Number

# **IELTS**

16-25

### Test Report Form

NOTE Admission to GENERAL T	undergraduate and post grad	uate courses should		ACADEM  ACADEM	
it is recomm	ended that the candidate's lang	Modules are not des Juage ability as indicat	e based on the ACADEN igned to test the full rang led in this Test Report E	MIC Reading and Writing Modules. e of language skills required for aca orm be re-assessed after two years	demic purposes.
Centre Number	IN855	Date	02/NOV/2019	Candidate Nu	
Candidate Det	ails			Oandidate No.	299169
Family Name	RAPOLU.				Control of the contro
First Name	BHARGHAY				
Candidate ID	S6449716				》从
Date of Birth	27/10/1998		Sex (M/F)	M Scheme Cod	Private Candidate
Country or Region of Origin					
Country of Nationality	INDIA				
First Language	ENGLISH				
est Results					
istening 8.5	Reading 6.0	Writing	5 Speaking	Overall Band Score	Z.0 CEFR Level C1
dministrator Comm	ents			Centre stamp	Validation stamp
1				aidp letts test centres	E (IELTS)
				/N85 <sup>5</sup>	AT AN ENDANGE
		Administ Signature	rator's	0	59m/-
	Dal	te 14/1		est Report Form	IN299169RAPB855A





